JUVENILES PROCESSED IN THE ARIZONA COURT SYSTEM FY01

July 1, 2000 to June 30, 2001



January 2002

Arizona Supreme Court Administrative Office of the Courts Juvenile Justice Services Division

Produced and Published by Arizona Supreme Court

Administrative Office of the Courts ◆ Juvenile Justice Services Division 1501 W. Washington, Suite 337 ◆ Phoenix, Arizona 85007-3231 (602) 542-9443

www.supreme.state.az.us/jjsd/

This publication can be provided in an alternative format upon request to assist persons with disabilities under the provisions of the Americans with Disabilities Act.

JUVENILES PROCESSED IN THE ARIZONA COURT SYSTEM IN FY2001 July 1, 2000 to June 30, 2001

TABLE OF CONTENTS

Introduction and Trends	1
Juveniles Referred	10
Juveniles Detained	13
Juveniles Diverted	17
Juveniles with Petitions Filed	22
Juveniles with Dispositions of Dismissed.	25
Juveniles with Dispositions of Penalty Only	28
Juveniles with Dispositions to Standard Probation	31
Juveniles with Dispositions to JIPS	35
Juveniles with Dispositions to ADJC	39
Juveniles Direct Filed in and Transferred to Adult Court	43
Juveniles Direct Filed in Adult Court	45
Juveniles Transferred to Adult Court	49
Population Estimates & Projections	53
Notes	54
Glossary of Juvenile Justice Terms	57

LIST OF TABLES, GRAPHS AND CHARTS

introduction/ I rends	
Juvenile Justice Flow Chart	
Arizona Juvenile Court Activity FY01	4
Referrals, Petitions Filed, Juveniles Referred and Juveniles Petitioned	
Fiscal Years 1997 - 2001	5
The Number of Juveniles Dispositioned to Probation, Intensive Probation,	
ADJC and Adult Court: Fiscal Years 1997 - 2001	
Pathways for Juveniles Transferred and/or Direct Filed in	
Adult Court: Fiscal Years 1997 - 2001	9
Juveniles Referred	
County	10
Gender	
Ethnicity	
Age	
Education Status.	
Number of Prior Referrals	
Severity of Most Serious Offense	
Offense Class of Most Serious Offense	
Juveniles Detained	
County	14
Gender	
Ethnicity	
Age	
Education Status.	
Number of Prior Referrals	
Severity of Most Serious Offense	
Offense Class of Most Serious Offense	
Juveniles Diverted	
County	10
Gender	
Ethnicity	
Age	
Education Status	
Number of Prior Referrals	
Severity of Most Serious Offense	
Offense Class of Most Serious Offense	
Juveniles with Petitions Filed	
County	22
Gender	
Ethnicity	
<u> </u>	

Juveniles with Petitions Filed (continued)	
Age	23
Education Status.	
Number of Prior Referrals	
Severity of Most Serious Offense	
Offense Class of Most Serious Offense	
Juveniles with Dispositions of Dismissed	
County	25
Gender	26
Ethnicity	26
Age	26
Education Status.	
Number of Prior Referrals	27
Severity of Most Serious Offense	27
Offense Class of Most Serious Offense	
Juveniles with Dispositions of Penalty Only	
County	
Gender	
Ethnicity	
Age	
Education Status	
Number of Prior Referrals	30
Severity of Most Serious Offense	
Offense Class of Most Serious Offense	30
Juveniles with Dispositions to Standard Probation	
County	
Gender	
Ethnicity	
Age	
Education Status.	33
Number of Prior Referrals	
Severity of Most Serious Offense	34
Offense Class of Most Serious Offense	34
Juveniles with Dispositions to JIPS	
County	36
Gender	
Ethnicity	
Age	
Education Status.	
Number of Prior Referrals	
Severity of Most Serious Offense	
Offense Class of Most Serious Offense	38

Juveniles with Dispositions to ADJC	
County	
Gender	
Ethnicity	
Age	
Education Status	
Number of Prior Referrals	
Severity of Most Serious Offense	
Offense Class of Most Serious Offense	42
Juveniles Direct Filed in and Transferred to Adult Court	
Pathways for Juveniles Filed in Adult Court FY01	
County: Direct Filed in and Transferred to Adult Court FY01	44
Juveniles Direct Filed in Adult Court	
County	46
Gender	47
Ethnicity	47
Age	47
Education Status	47
Number of Prior Referrals	48
Severity of Most Serious Offense	
Offense Class of Most Serious Offense	48
Juveniles Transferred to Adult Court	
County	50
Gender	51
Ethnicity	
Age	
Education Status	
Number of Prior Referrals	
Severity of Most Serious Offense	
Offense Class of Most Serious Offense	52
Population	
Arizona Juvenile Population Estimates and Projections: Ages 8 - 17	53

JUVENILES PROCESSED IN THE ARIZONA COURT SYSTEM IN FY2001

July 1, 2000 to June 30, 2001

Introduction

This is the eighth publication of Juveniles Processed in the Arizona Court System. The data for this report are drawn each year from the fifteen Juvenile Courts' Juvenile On-Line Tracking Systems (JOLTS). JOLTS is the courts' automated juvenile court information management system that has been operational in Maricopa County Juvenile Court for more than 20 years, and statewide for eight full years. Each Juvenile Court actively participates in collecting and maintaining the data to ensure quality and accurate numbers.

This report provides an overview of the juveniles processed at various stages of the juvenile justice system statewide during fiscal year 2001. Selected breakdowns of an unduplicated juvenile count¹ are presented at the following stages: Referral; Detention; Diversion; Petition; Dispositions of Dismissed, Penalty Only, Standard Probation, Juvenile Intensive Probation Supervision, Arizona Department of Juvenile Corrections; and Juveniles Direct Filed in and Transferred to Adult Court.

The characteristics of juveniles at each of these stages are contained in this report.² Each characterization of the juvenile is determined at his or her most recent referral. The demographic characteristics displayed are gender, ethnicity, age, and education status. This information is followed by offense-specific characteristics that contain the number of prior referrals, offense class of the most serious offense, and the severity of the most serious offense.³

Note that not all of these juveniles processed entered the system during this fiscal year, as some may have entered the previous fiscal year but received a disposition during this fiscal year. Therefore, these juveniles were all processed at least at one point in the system during this year. That is, one or more of the stages presented in this report happened during the year. The juveniles were referred, detained, diverted, petitioned, had at least one disposition from the court, and/or were direct filed in and/or transferred to adult court, at one point during FY01.

The number of juveniles processed in the juvenile justice system is influenced by several factors, including legislative actions (which result in changes in the law), law enforcement and prosecutorial practices, and the number of juveniles ages 8 to 17 years old in the Arizona population. Through the year 2001, the number of juveniles in the population has continued to increase steadily, as can be seen in the Arizona Juvenile Population Estimates and Projections chart in the population section.⁴

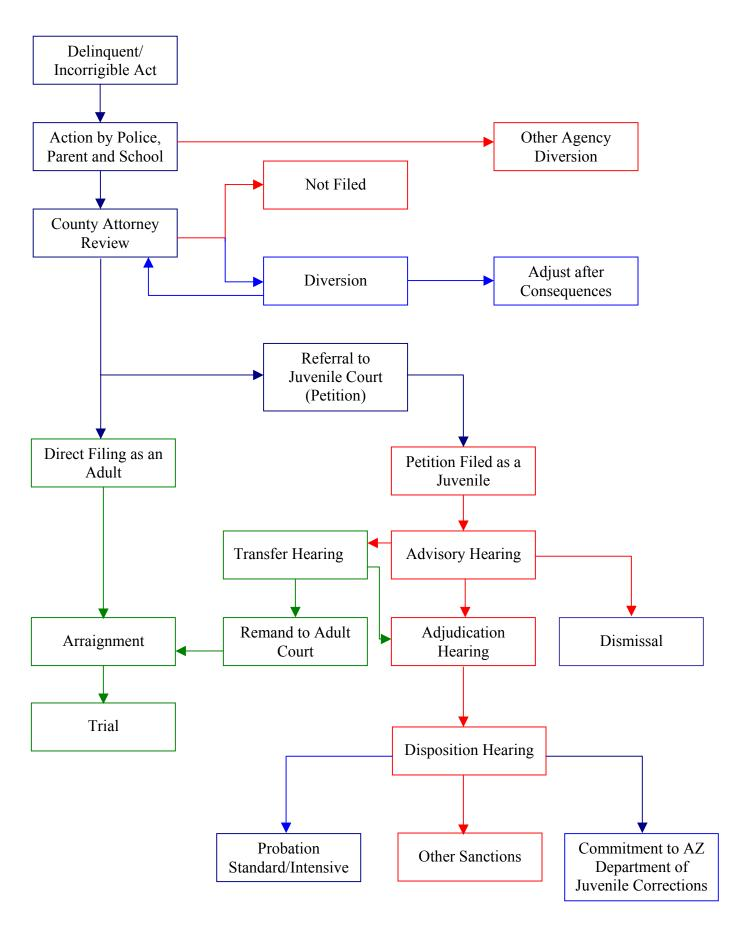
The flow chart of the juvenile justice system in this section of the report is followed by a chart entitled *Arizona Juvenile Court Activity* that illustrates selected stages within the juvenile justice system and the number of juveniles processed at each of these stages. In the *Arizona Juvenile Court Activity* chart, all stages show both duplicated and unduplicated counts of juveniles. Since a juvenile may receive more than one referral in a given year and more than one referral may have the same disposition, the number of referrals and the number of juveniles at each stage will not be the same. Thus, the number of referrals gives a sense of the workload generated by these juveniles at each stage.


Several graphs are included in this section to portray trends over the past five years. The first series of graphs shows data on referrals, referred juveniles, petitions filed and juveniles with petitions filed. The referral numbers display total referrals, including multiple referrals of many youth. The referred juveniles show the number of unique youth. The same distinction is made between petitions filed (includes counts of multiple petitions per youth) and juveniles with petitions filed (unduplicated). The second series of graphs shows the number of juveniles in each of four dispositions for each of the past five years. The number for each disposition is unduplicated, but, if a youth experienced more than one disposition during the year, he or she would be counted once in each disposition category. The last graph shows the pathways to adult court: transfer, mandatory direct file, mandatory prior conviction direct file, chronic direct file, and discretionary direct file. Each pathway reflects the number of juveniles who were sent to adult court through that particular channel. While the number of juveniles in each pathway is unduplicated, a juvenile may appear in more than one pathway.

In addition to this report that is published annually, other reports are available that describe some of the stages included herein. For example, the Juvenile Justice Services Division also publishes the Juvenile Intensive Probation Supervision (JIPS) Annual Report. Several special reports have also been completed over the past several years summarizing studies of specific juvenile programs or issues. These studies include: the *Arizona Juvenile Justice Evaluation*, the *PIC-ACT Study*, the *Juvenile Commitment Guidelines Departure Research Project*, the *Juvenile Justice Treatment Evaluation Pilot Project Outcomes Report*, the *Treatment Evaluation Pilot Project Final Report*, the *Survey of Arizona Juvenile Justice Service Providers*, the *Arizona Juvenile Transfer Study*, the *Initial Evaluation of Treatment Services for Juveniles Receiving Treatment in Arizona from January 1, 1994 to June 30, 1994*, and the *Empirical Validation of the Arizona Risk/Needs Instrument and Assessment Process.*⁵ Juveniles Processed FY98, FY99, FY00 and FY01 are available on the Internet at http://www.supreme.state.az.us/jjsd/.

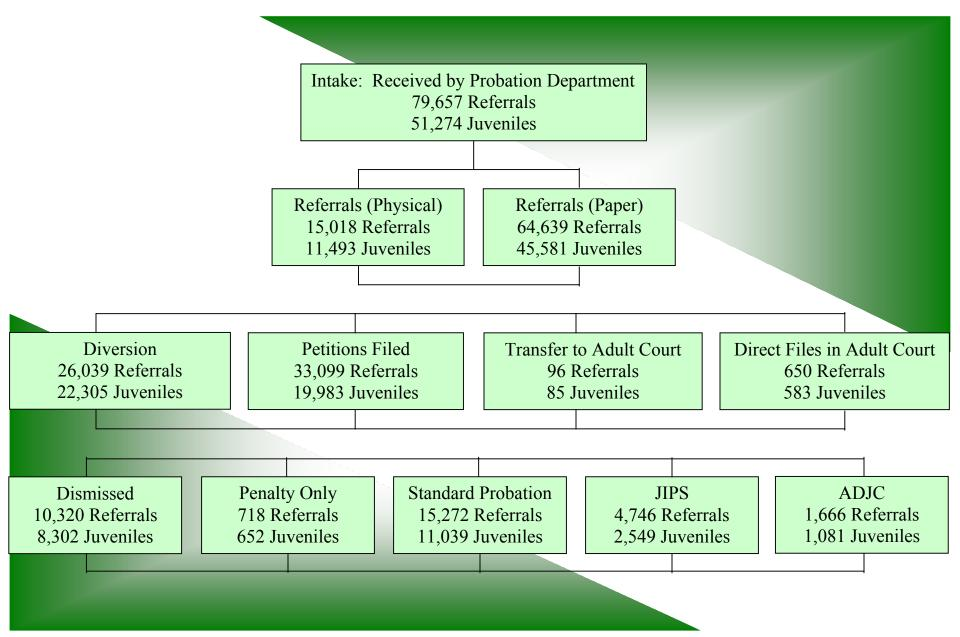
Analysis of data on juveniles processed in the Arizona court system is ongoing in order to identify the treatment needs of juveniles, to determine what works in meeting those needs and obtaining the best outcomes, to identify the most cost effective allocation of resources and to develop the most effective partnerships with local communities to provide for public safety. Information from this report and others, in addition to past and ongoing studies, is important for public policy makers, juvenile justice professionals, and Arizona's citizens to understand, formulate, and address current and future juvenile justice issues.

JUVENILE JUSTICE FLOW CHART

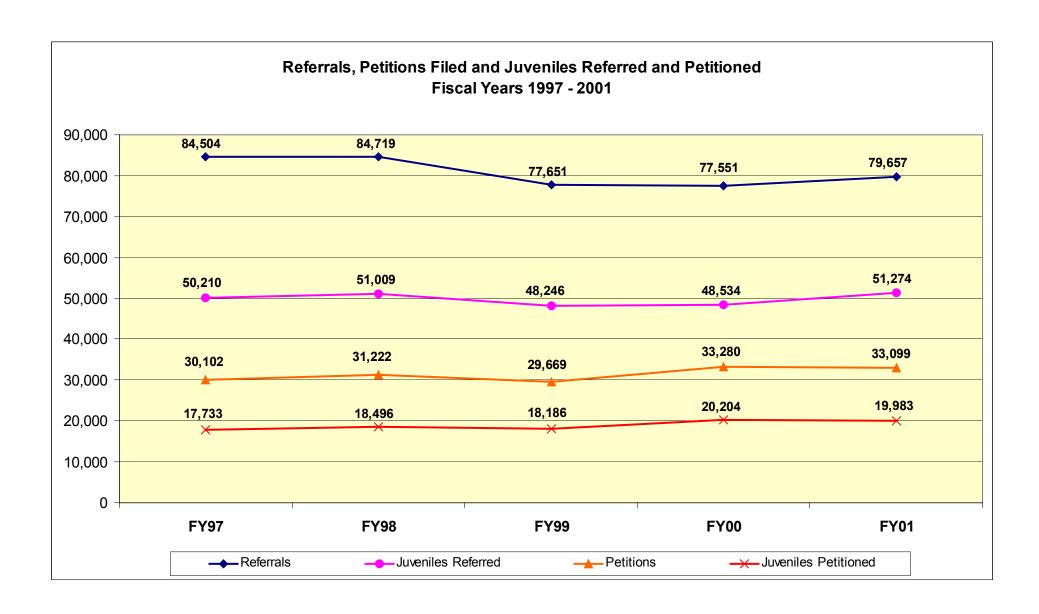


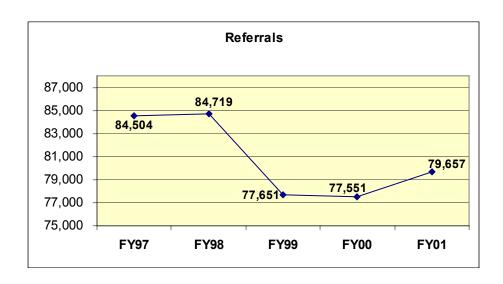


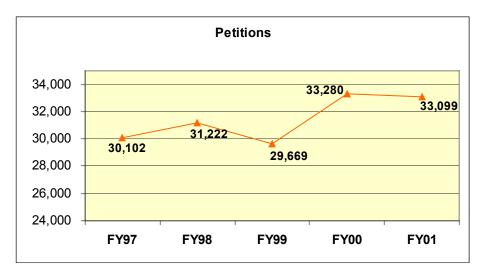
ARIZONA JUVENILE COURT ACTIVITY FY01

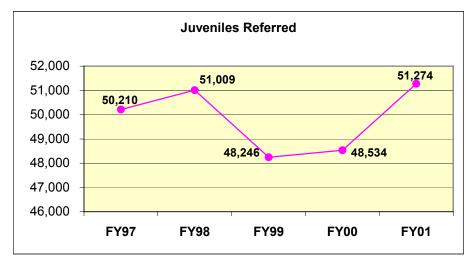


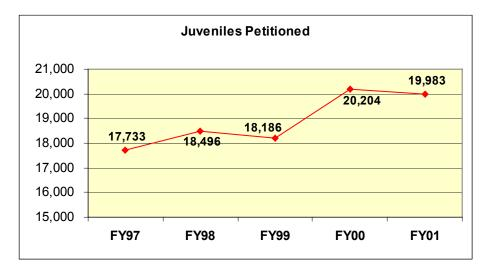
<u>Data Source</u>: Arizona Supreme Court, Administrative Office of the Courts, Juvenile Justice Services Division; Fifteen Juvenile Courts' Juvenile On-Line Tracking System (JOLTS), July 1, 2000 to June 30, 2001

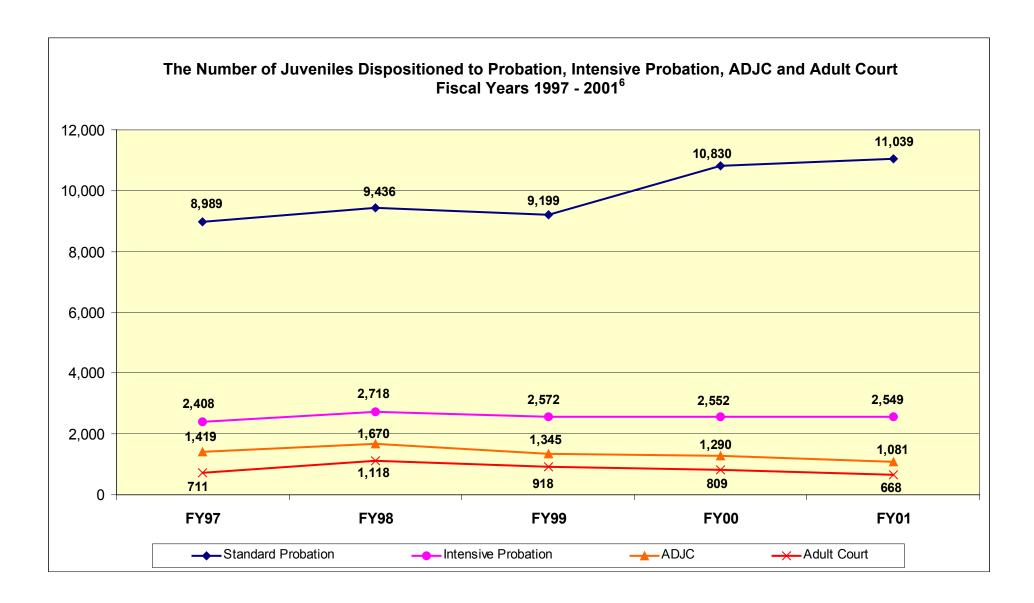


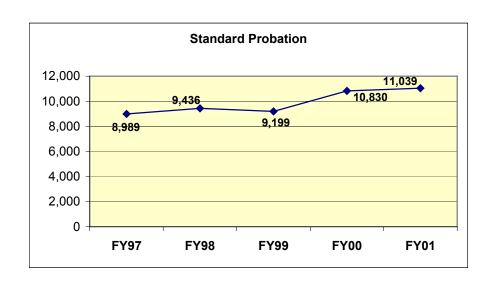


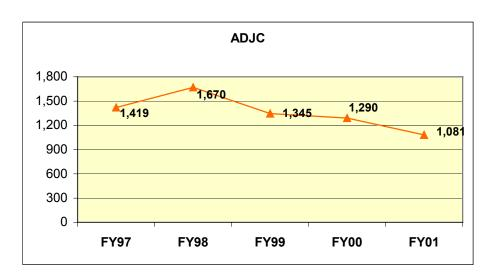


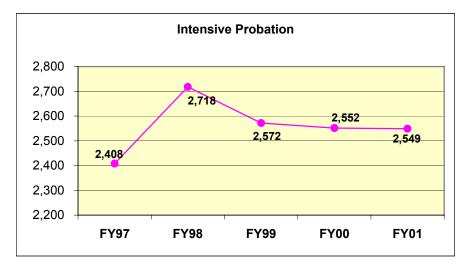


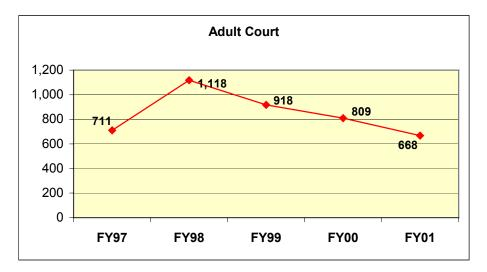


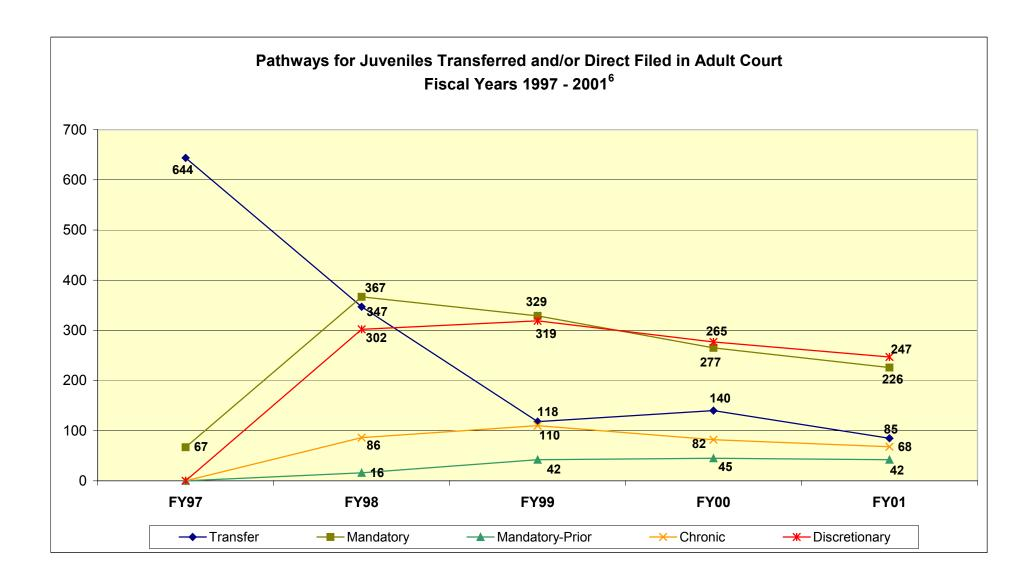












JUVENILES REFERRED TO THE ARIZONA SUPERIOR COURT SYSTEM IN FY01

This section on Juveniles Referred to the Arizona Superior Court System reflects the characteristics of those juveniles, ages 8 through 17, who came into contact with the system in FY01. The juveniles are those for whom a report was submitted to the Juvenile Court alleging that the youth committed a delinquent or incorrigible behavior or act.

Referrals can be made by police, parents, school officials, probation officers, other agencies or individuals requesting that the Juvenile Court assume jurisdiction over the youth's conduct. Referrals can be "paper referrals" issued as citations or police reports to the Juvenile Court or "physical referrals" in which the juvenile is physically brought to the Juvenile Court.

The information presented in this section characterizes individual youth (unduplicated). For those youth who were referred more than once during the fiscal year, information from the most recent referral is reported.

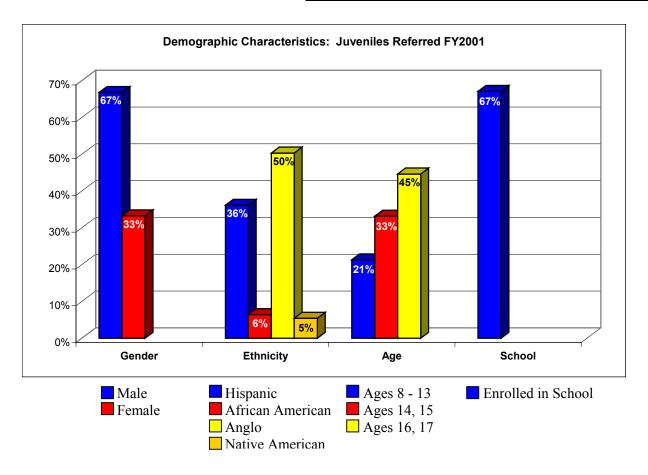
County: Juveniles Referred FY01		
Apache	309	0.60%
Cochise	1,658	3.23%
Coconino	1,829	3.57%
Gila	851	1.66%
Graham	513	1.00%
Greenlee	103	0.20%
La Paz	190	0.37%
Maricopa	26,145	50.99%
Mohave	2,225	4.34%
Navajo	1,272	2.48%
Pima	9,595	18.71%
Pinal	2,222	4.33%
Santa Cruz	633	1.23%
Yavapai	1,849	3.61%
Yuma	1,880	3.67%
TOTAL	51,274	100.00%

Gender: Juveniles Referred FY01		
Male	34,224	66.75%
Female	17,050	33.25%
Unknown	0	0.00%
TOTAL	51,274	100.00%

Age: Juveniles Referred FY01		
8	284	0.55%
9	561	1.09%
10	838	1.63%
11	1,429	2.79%
12	2,805	5.47%
13	4,997	9.75%
14	7,400	14.43%
15	9,602	18.73%
16	10,452	20.38%
17	12,422	24.23%
Unknown	484	0.94%
TOTAL	51,274	100.00%

Ethnicity: Juveniles Referred FY01		
Hispanic	18,510	36.10%
African American	3,298	6.43%
Anglo	25,792	50.30%
Native American	2,777	5.42%
Asian/Pacific Islander	288	0.56%
Other	229	0.45%
Unknown	380	0.74%
TOTAL	51,274	100.00%

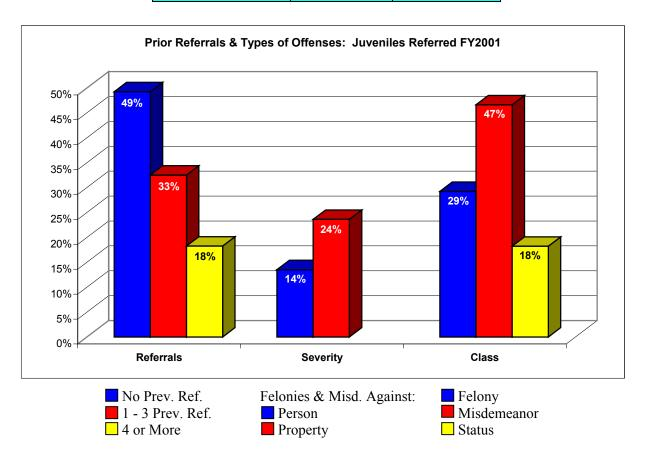
Education Status: Juveniles Referred FY01		
Enrolled	34,389	67.07%
Not Enrolled	3,012	5.87%
Expelled	79	0.15%
Suspended	166	0.32%
Withdrawn	190	0.37%
Graduated	45	0.09%
GED Program	14	0.03%
Unknown	13,379	26.09%
TOTAL	51,274	100.00%

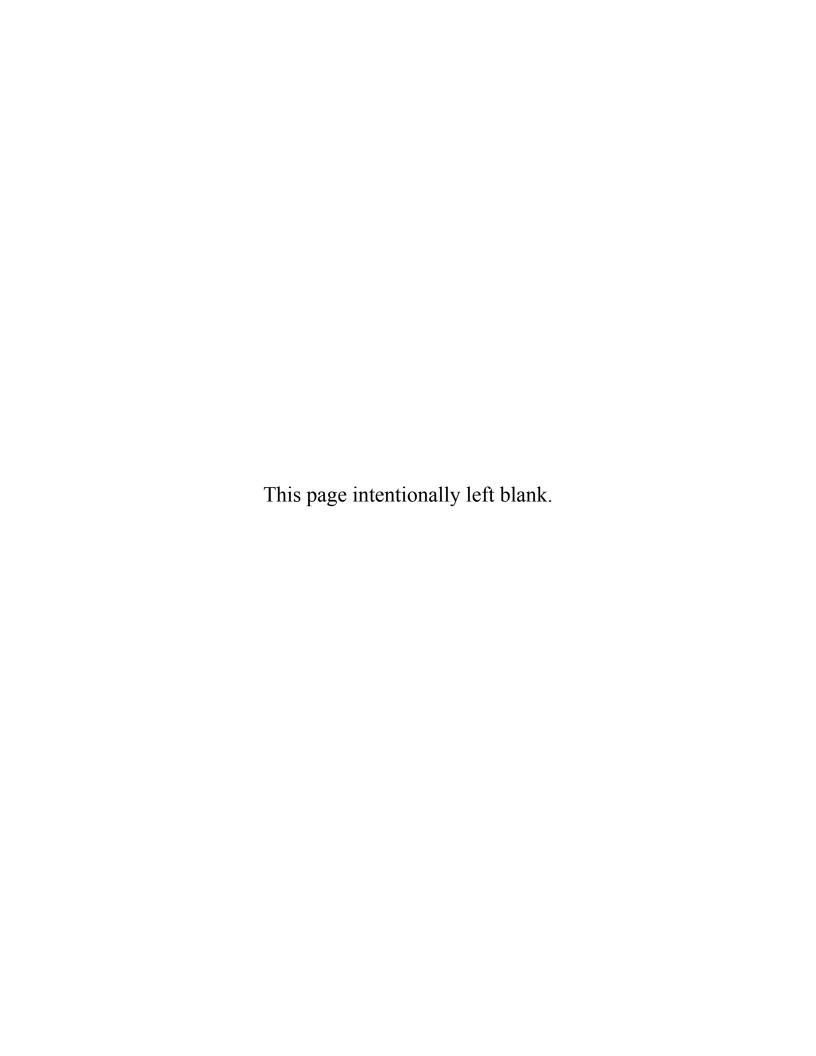


Number of Prior Referrals: Juveniles Referred FY01		
0	25,248	49.24%
1	8,948	17.45%
2	4,702	9.17%
3	3,016	5.88%
4	2,105	4.11%
5	1,553	3.03%
6	1,113	2.17%
7	938	1.83%
8 or more	3,651	7.12%
TOTAL	51,274	100.00%

Severity of Most Serious Offense: Juveniles Referred FY01		
Felonies Against Person	2,478	4.80%
Felonies Against Property	5,513	10.69%
Obstruction of Justice: Fel. & Misd.	4,679	9.07%
Misdemeanors Against Person	4,490	8.71%
Drugs: Fel. & Misd.	4,900	9.50%
Public Peace: Fel. & Misd.	12,960	25.13%
Misdemeanors Against Property	6,667	12.93%
Status Offenses	9,340	18.69%
Citations/Administrative	247	0.48%
TOTAL	51,274	100.00%

Offense Class of Most Serious Offense: Juveniles Referred FY01		
Felony	14,985	29.23%
Misdemeanor	23,902	46.62%
Administrative	2,547	4.97%
Status	9,341	18.22%
Other	499	0.97%
TOTAL	51,274	100.00%





JUVENILES DETAINED BY THE JUVENILE COURT IN FY01


Juvenile detention is the temporary and secure custody of juveniles under the jurisdiction of the Juvenile Court who require a restricted environment for their own protection and the safety of the community. Responsibility for maintaining a juvenile detention center that is separate and apart from an adult jail or lockup is vested with the counties.

Juvenile detention provides a range of services which supports the juvenile's physical, emotional, educational and social development. Supportive services minimally include: education, recreation, counseling, nutrition, medical and health services, reading, visitation, communication and continuous supervision. Juvenile detention also provides for a system of clinical observation and assessment.

In Arizona, a juvenile may be detained for the following reasons:

- 1. If there is probable cause to believe that the juvenile committed the acts alleged in the petition, and there is reasonable cause to believe:
 - a. That otherwise the juvenile would not be present at any hearing;
 - b. That the juvenile is likely to commit an offense injurious to himself or others;
 - c. That the juvenile must be held for another jurisdiction; or
 - d. That the interests of the juvenile or the public require custodial protection.
- 2. As a condition of probation.

Thirteen of the fifteen counties in Arizona maintain a juvenile secure care facility. Juveniles from two counties are transported to other jurisdictions when the need for secure custody is determined by the Court. These juveniles appear in their county's data as well as in the data of the county in which they were detained.



The information presented in this section characterizes individual youth (unduplicated). For those youth who were referred more than once during the fiscal year, information from the most recent referral is reported.

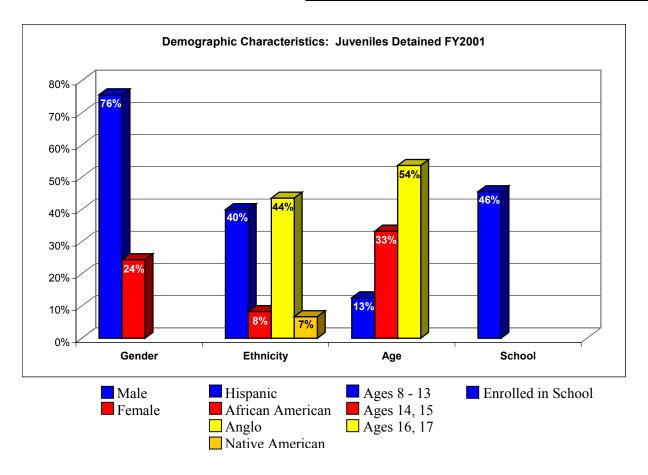
County: Juveniles Detained FY01		
Apache	117	0.86%
Cochise	354	2.60%
Coconino	395	2.91%
Gila	460	3.38%
Graham	180	1.32%
Greenlee	32	0.24%
La Paz	38	0.28%
Maricopa	6,648	48.90%
Mohave	379	2.79%
Navajo	394	2.90%
Pima	2,385	17.54%
Pinal	739	5.44%
Santa Cruz	251	1.85%
Yavapai	629	4.63%
Yuma	593	4.36%
TOTAL	13,594	100.00%

Gender: Juveniles Detained FY01		
Male	10,280	75.62%
Female	3,314	24.38%
Unknown	0	0.00%
TOTAL	13,594	100.00%

Age: Juveniles Detained FY01		
8	5	0.04%
9	39	0.29%
10	92	0.68%
11	161	1.18%
12	419	3.08%
13	992	7.30%
14	1,836	13.51%
15	2,683	19.74%
16	3,227	23.74%
17	4,063	29.89%
Unknown	77	0.57%
TOTAL	13,594	100.00%

Ethnicity: Juveniles Detained FY01			
Hispanic	5,427	39.92%	
African American	1,127	8.29%	
Anglo	5,914	43.50%	
Native American	907	6.67%	
Asian/Pacific Islander	72	0.53%	
Other	113	0.83%	
Unknown	34	0.25%	
TOTAL	13,594	100.00%	

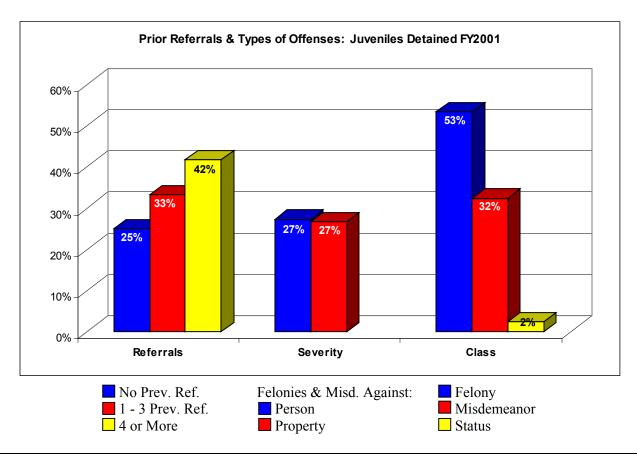
Education Status: Juveniles Detained FY01		
Enrolled	6,187	45.51%
Not Enrolled	1,348	9.92%
Expelled	43	0.32%
Suspended	109	0.80%
Withdrawn	81	0.60%
Graduated	10	0.07%
GED Program	15	0.11%
Unknown	5,801	42.67%
TOTAL	13,594	100.00%




Number of Prior Referrals: Juveniles Detained FY01		
0	2,307	24.95%
1	1,272	13.75%
2	1,012	10.94%
3	795	8.60%
4	673	7.28%
5	542	5.86%
6	424	4.58%
7	376	4.07%
8 or more	1,847	19.97%
TOTAL	*9,248	100.00%

Severity of Most Serious Offense: Juveniles Detained FY01			
Felonies Against Person	1,205	13.03%	
Felonies Against Property	1,965	21.25%	
Obstruction of Justice: Fel. & Misd.	1,586	17.15%	
Misdemeanors Against Person	1,320	14.27%	
Drugs: Fel. & Misd.	1,096	11.85%	
Public Peace: Fel. & Misd.	1,247	13.48%	
Misdemeanors Against Property	499	5.40%	
Status Offenses	218	2.36%	
Citations/Administrative	112	1.21%	
TOTAL	*9,248	100.00%	

Offense Class of Most Serious Offense: Juveniles Detained FY01			
Felony	4,939	53.41%	
Misdemeanor	2,999	32.43%	
Administrative	1,060	11.46%	
Status	218	2.36%	
Other	32	0.35%	
TOTAL	*9,248	100.00%	



^{*}Not all juveniles are detained as a result of the current referral. They can also be detained as court holds, on warrant, for another jurisdiction, or as a probation consequence. Therefore, tables related to referrals reflect 9,248 of the 13,594 juveniles detained.



JUVENILES DIVERTED IN FY01

Diversion allows a juvenile to avoid formal court processing and to have the referral alleging an offense adjusted if the juvenile completes one or more conditions. To adjust is to dispose of a case without the juvenile being required to go to court. If a referral is adjusted, a petition is not filed. The petition is a document filed by the county attorney, which seeks to have a juvenile adjudicated as a delinquent or incorrigible child. The conditions to be completed are the consequences assigned in response to the juvenile's behavior.

A.R.S. § 8-321 provides the statutory authority and requirements for determining which juveniles can be diverted and the conditions that must be met. The major requirements of A.R.S. § 8-321 are briefly summarized as follows:

- 1. The county attorney determines which juveniles accused of committing an incorrigible or delinquent act to divert to a community based alternative program operated by the county attorney or to a diversion program administered by the Juvenile Court. A juvenile identified as a chronic or violent offender, or who is alleged to have violated A.R.S. § 28-692 (DUI) is not eligible for diversion.
- 2. The juvenile probation officer is required to submit a referral to the county attorney for alleged offenses that have been identified as not eligible for diversion. The county attorney is able to return a case to the juvenile probation officer for further action if prosecution is declined.
- 3. The juvenile probation officer is mandated to conduct an interview with a juvenile diverted to the Juvenile Court and the juvenile's parent(s) or guardian. If, during the interview, the juvenile acknowledges responsibility for the offense (based on the referral), the probation/intake officer **may** choose to begin the process of adjusting the referral. Adjustment of the referral can occur only after the juvenile completes one or more conditions (consequences), as assigned by the probation/intake officer. The consequences could be one or more of the following:
 - a. Participation in unpaid community service work.
 - b. Participation in a counseling program, which is designed to strengthen family relationships and to prevent repetitive juvenile delinquency.
 - c. Participation in an education program, approved by the court, which has as its goal the prevention of further delinquent behavior.
 - d. Participation in an education program, approved by the court, which is designed to deal with ancillary problems experienced by the juvenile, such as alcohol or drug abuse.

- e. Participation in a non-residential program of rehabilitation or supervision offered by the court or offered by the community youth serving agency and approved by the court.
- f. Payment of restitution to the victim of the delinquent act.
- g. Payment of a monetary assessment.
- 4. The county attorney or the Juvenile Court, in cooperation with the county attorney, can establish community based alternative programs. Community based alternative programs and diversion programs must ensure that the participation of both the juvenile and victim are voluntary, and that the juvenile accepts responsibility for the delinquent or incorrigible act.
- 5. The participants in a community based alternative program agree on any legally reasonable consequence for the juvenile offender, with the exception of confinement. The program participants, juvenile and juvenile's parents(s) or guardian and victim may sign a written contract agreeing on resolution of the matter in which the parent(s) or guardian agree to ensure that the juvenile complies with the contract.
- 6. If a juvenile complies with the consequences set forth by the probation officer or community based alternative program, the county attorney will not file a petition in Juvenile Court.

The information presented in this section characterizes individual youth (unduplicated). For those youth who were referred more than once during the fiscal year, information from the most recent referral is reported.

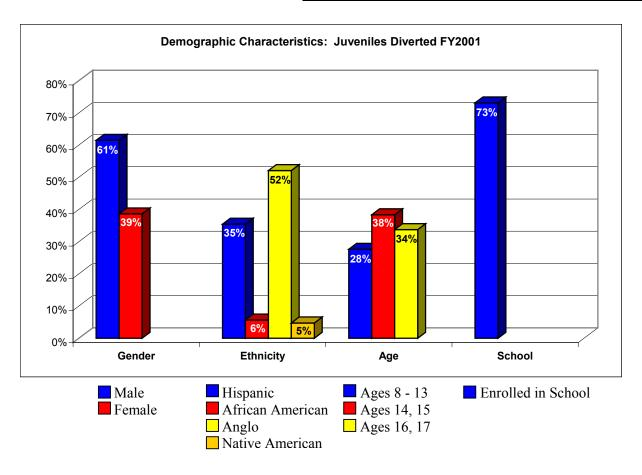
County: Juveniles Diverted FY01		
Apache	130	0.58%
Cochise	1,043	4.68%
Coconino	927	4.16%
Gila	399	1.79%
Graham	259	1.16%
Greenlee	37	0.17%
La Paz	111	0.50%
Maricopa	10,570	47.39%
Mohave	731	3.28%
Navajo	303	1.36%
Pima	4,891	21.93%
Pinal	944	4.23%
Santa Cruz	140	0.63%
Yavapai	1,036	4.64%
Yuma	784	3.51%
TOTAL	22,305	100.00%

Gender: Juveniles Diverted FY01		
Male	13,703	61.43%
Female	8,602	38.57%
Unknown	0	0.00%
TOTAL	22,305	100.00%

Age: Juveniles Diverted FY01		
8	160	0.72%
9	307	1.38%
10	470	2.11%
11	816	3.66%
12	1,607	7.20%
13	2,794	12.53%
14	3,937	17.65%
15	4,614	20.69%
16	4,075	18.27%
17	3,450	15.47%
Unknown	75	0.34%
TOTAL	22,305	100.00%

Ethnicity: Juveniles Diverted FY01			
Hispanic	7,901	35.42%	
African American	1,257	5.64%	
Anglo	11,609	52.05%	
Native American	1,054	4.73%	
Asian/Pacific Islander	129	0.58%	
Other	112	0.50%	
Unknown	243	1.09%	
TOTAL	22,305	100.00%	

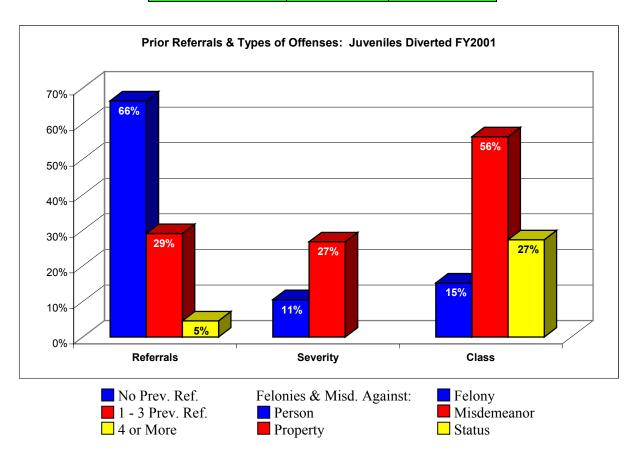
Education Status: Juveniles Diverted FY01		
Enrolled	16,296	73.06%
Not Enrolled	498	2.23%
Expelled	11	0.05%
Suspended	41	0.18%
Withdrawn	40	0.18%
Graduated	6	0.03%
GED Program	5	0.02%
Unknown	5,408	24.25%
TOTAL	22,305	100.00%




Number of Prior Referrals: Juveniles Diverted FY01		
0	14,803	66.37%
1	4,378	19.63%
2	1,534	6.88%
3	576	2.58%
4	298	1.34%
5	184	0.82%
6	123	0.55%
7	86	0.39%
8 or more	323	1.45%
TOTAL	22,305	100.00%

Severity of Most Serious Offense: Juveniles Diverted FY01		
Felonies Against Person	288	1.29%
Felonies Against Property	934	4.19%
Obstruction of Justice: Fel. & Misd.	145	0.65%
Misdemeanors Against Person	2,058	9.23%
Drugs: Fel. & Misd.	1,912	8.57%
Public Peace: Fel. & Misd.	5,828	26.13%
Misdemeanors Against Property	5,038	22.59%
Status Offenses	6,098	27.34%
Citations/Administrative	4	0.02%
TOTAL	22,305	100.00%

Offense Class of Most Serious Offense: Juveniles Diverted FY01		
Felony	3,390	15.20%
Misdemeanor	12,557	56.30%
Administrative	221	0.99%
Status	6,098	27.34%
Other	39	0.17%
TOTAL	22,305	100.00%





JUVENILES WITH PETITIONS FILED IN FY01

A petition is a legal document filed in the juvenile court alleging that a referred juvenile is a delinquent, incorrigible, or dependent child and requesting the court to assume jurisdiction over the youth. The petition initiates the formal court hearing process of the juvenile court, and is prepared by the county attorney, who determines what charges to bring against the juvenile. Juveniles Processed reports petition data on delinquent and incorrigible youth only.

A youth, under the age of 18, has committed a delinquent act if that same act committed by an adult would be a criminal offense. An incorrigible youth is one who commits an offense which would not be considered a crime if he or she were an adult. Typically, incorrigible youth are juveniles who are habitually truant from school, run away from home, or violate curfew. In addition, juveniles who refuse to obey the reasonable and proper direction of their parents or guardians can be considered incorrigible.

Information on dependent youth can be found in the Administrative Office of the Courts, Dependent Children's Services Division's Annual Reports.

The information presented in this section characterizes individual youth (unduplicated). For those youth who were referred more than once during the fiscal year, information from the most recent referral is reported.

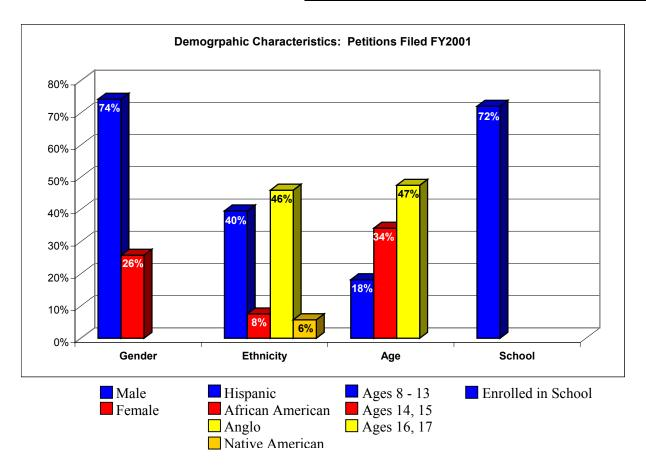
County: Petitions Filed FY01		
Apache	156	0.78%
Cochise	435	2.18%
Coconino	533	2.67%
Gila	334	1.67%
Graham	264	1.32%
Greenlee	63	0.32%
La Paz	50	0.25%
Maricopa	10,719	53.64%
Mohave	560	2.80%
Navajo	448	2.24%
Pima	3,394	16.98%
Pinal	947	4.74%
Santa Cruz	383	1.92%
Yavapai	679	3.40%
Yuma	1,018	5.09%
TOTAL	19,983	100.00%

Gender: Petitions Filed FY01		
Male	14,833	74.23%
Female	5,150	25.77%
Unknown	0	0.00%
TOTAL	19,983	100.00%

Age: Petitions Filed FY01		
8	42	0.21%
9	141	0.71%
10	258	1.29%
11	432	2.16%
12	930	4.65%
13	1,830	9.16%
14	2,816	14.09%
15	4,012	20.08%
16	4,573	22.88%
17	4,915	24.60%
Unknown	34	0.17%
TOTAL	19,983	100.00%

Ethnicity: Petitions Filed FY01		
Hispanic	7,902	39.54%
African American	1,503	7.52%
Anglo	9,184	45.96%
Native American	1,143	5.72%
Asian/Pacific Islander	97	0.49%
Other	75	0.38%
Unknown	79	0.40%
TOTAL	19,983	100.00%

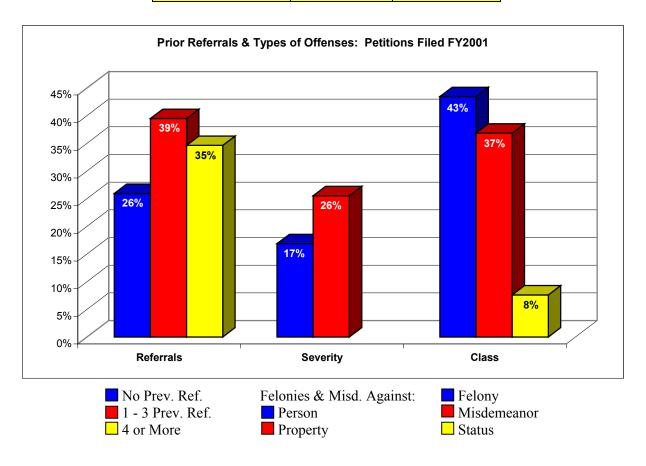
Education Status: Petitions Filed FY01		
Enrolled	14,392	72.02%
Not Enrolled	2,451	12.27%
Expelled	64	0.32%
Suspended	127	0.64%
Withdrawn	129	0.65%
Graduated	22	0.11%
GED Program	15	0.08%
Unknown	2,783	13.93%
TOTAL	19,983	100.00%




Number of Prior Referrals: Petitions Filed FY01		
0	5,180	25.92%
1	3,282	16.42%
2	2,527	12.65%
3	2,078	10.40%
4	1,443	7.22%
5	1,159	5.80%
6	890	4.45%
7	707	3.54%
8 or more	2,717	13.60%
TOTAL	19,983	100.00%

Severity of Most Serious Offense: Petitions Filed FY01			
Felonies Against Person	1,336	6.69%	
Felonies Against Property	3,696	18.50%	
Obstruction of Justice: Fel. & Misd.	4,599	23.01%	
Misdemeanors Against Person	2,035	10.18%	
Drugs: Fel. & Misd.	2,492	12.47%	
Public Peace: Fel. & Misd.	2,854	14.28%	
Misdemeanors Against Property	1,405	7.03%	
Status Offenses	1,518	7.60%	
Citations/Administrative	48	0.24%	
TOTAL	19,983	100.00%	

Offense Class of Most Serious Offense: Petitions Filed FY01		
Felony	8,679	43.43%
Misdemeanor	7,362	36.84%
Administrative	2,407	12.05%
Status	1,519	7.60%
Other	16	0.08%
TOTAL	19,983	100.00%





JUVENILES WITH DISPOSITIONS OF DISMISSED IN FY01

Referrals and petitions against juveniles can be dismissed. Dismissal means that further consideration or hearings regarding the charge are discontinued or discharged and further action is not taken.

Dismissal of petitions can occur during the advisory or adjudication hearing process. It is possible that the charge could be dismissed for lack of evidence during either of these hearings. Similarly, a juvenile could have more than one charge pending. In this situation, the juvenile's attorney could initiate a process with the county attorney, which could result in dismissal of one charge while receiving a disposition (i.e., penalty only, probation, JIPS, or commitment to ADJC) on a second charge.

Non-petition referrals can also be dismissed. Dismissal may occur for such reasons as the juvenile cannot be located, or is transferred to another jurisdiction prior to adjudication, or the county attorney did not file (e.g., the victim refused prosecution).

The information presented in this section characterizes individual youth (unduplicated). For those youth who were referred more than once during the fiscal year, information from the most recent referral is reported.

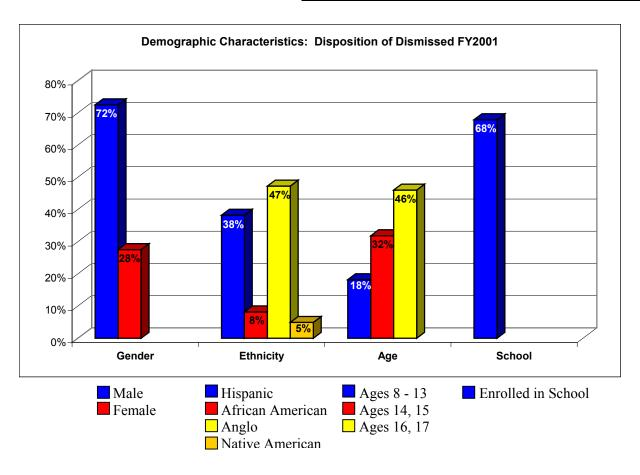
County: Disposition of Dismissed FY01		
Apache	99	1.19%
Cochise	170	2.05%
Coconino	172	2.07%
Gila	140	1.69%
Graham	75	0.90%
Greenlee	18	0.22%
La Paz	49	0.59%
Maricopa	5,025	60.53%
Mohave	207	2.49%
Navajo	171	2.06%
Pima	1,059	12.76%
Pinal	398	4.79%
Santa Cruz	152	1.83%
Yavapai	250	3.01%
Yuma	317	3.82%
TOTAL	8,302	100.00%

Gender: Disposition of Dismissed FY01		
Male	6,018	72.49%
Female	2,284	27.51%
Unknown	0	0.00%
TOTAL	8,302	100.00%

Age: Disposition of Dismissed FY01		
8	15	0.18%
9	71	0.86%
10	161	1.94%
11	201	2.42%
12	358	4.31%
13	701	8.44%
14	1,113	13.41%
15	1,527	18.39%
16	1,730	20.84%
17	2,088	25.15%
Unknown	337	4.06%
TOTAL	8,302	100.00%

Ethnicity: Disposition of Dismissed FY01			
Hispanic	3,170	38.18%	
African American	677	8.15%	
Anglo	3,920	47.22%	
Native American	406	4.89%	
Asian/Pacific Islander	49	0.59%	
Other	33	0.40%	
Unknown	47	0.57%	
TOTAL	8,302	100.00%	

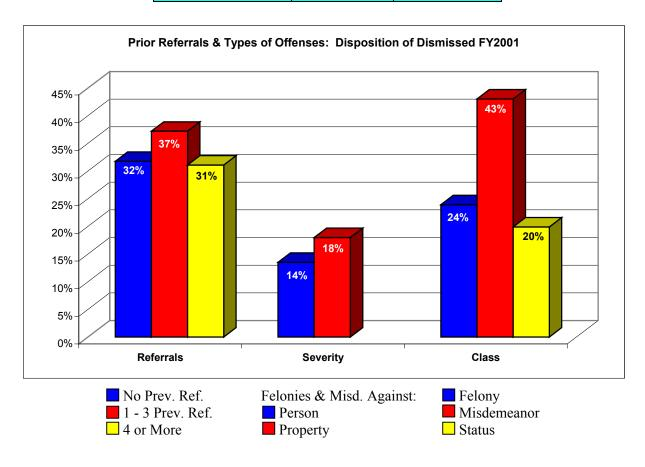
Education Status: Disposition of Dismissed FY01		
Enrolled	5,633	67.85%
Not Enrolled	737	8.88%
Expelled	22	0.26%
Suspended	31	0.37%
Withdrawn	36	0.43%
Graduated	6	0.07%
GED Program	7	0.08%
Unknown	1,830	22.04%
TOTAL	8,302	100.00%




Number of Prior Referrals: Disposition of Dismissed FY01		
0	2,635	31.74%
1	1,365	16.44%
2	972	11.71%
3	750	9.03%
4	584	7.03%
5	397	4.78%
6	321	3.87%
7	267	3.22%
8 or more	1,011	12.18%
TOTAL	8,302	100.00%

Severity of Most Serious Offense: Disposition of Dismissed FY01			
Felonies Against Person	344	4.14%	
Felonies Against Property	837	10.08%	
Obstruction of Justice: Fel. & Misd.	1,327	15.98%	
Misdemeanors Against Person	777	9.36%	
Drugs: Fel. & Misd.	595	7.17%	
Public Peace: Fel. & Misd.	2,107	25.38%	
Misdemeanors Against Property	656	7.90%	
Status Offenses	1,649	19.86%	
Citations/Administrative	10	0.12%	
TOTAL	8,302	100.00%	

Offense Class of Most Serious Offense: Disposition of Dismissed FY01		
Felony	1,985	23.91%
Misdemeanor	3,571	43.01%
Administrative	1,014	12.21%
Status	1,651	19.89%
Other	81	0.98%
TOTAL	8,302	100.00%





JUVENILES WITH DISPOSITIONS OF PENALTY ONLY IN FY01

Adjudicated juveniles may receive a disposition of penalty only. Penalties may include but are not limited to monetary fines, community service work, and/or participation in various treatment programs to change the juvenile's behavior. Juveniles with dispositions of penalty only are not assigned to a diversion program, nor are they placed on Standard Probation, Juvenile Intensive Probation Supervision (JIPS), or committed to the Arizona Department of Juvenile Corrections.

The information presented in this section characterizes individual youth (unduplicated). For those youth who were referred more than once during the fiscal year, information from the most recent referral is reported.

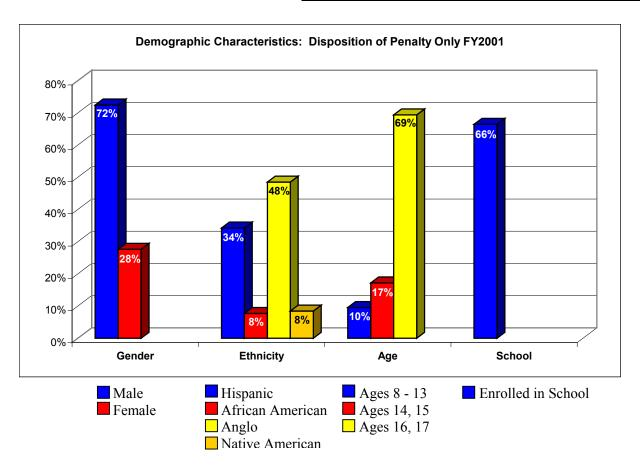
County: Disposition of Penalty Only FY01		
Apache	3	0.46%
Cochise	25	3.83%
Coconino	69	10.58%
Gila	2	0.31%
Graham	9	1.38%
Greenlee	0	0.00%
La Paz	1	0.15%
Maricopa	355	54.45%
Mohave	0	0.00%
Navajo	15	2.30%
Pima	74	11.35%
Pinal	59	9.05%
Santa Cruz	3	0.46%
Yavapai	3	0.46%
Yuma	34	5.21%
TOTAL	652	100.00%

Gender: Disposition of Penalty Only FY01		
Male	472	72.39%
Female	180	27.61%
Unknown	0	0.00%
TOTAL	652	100.00%

Age: Disposition of Penalty Only FY01		
8	1	0.15%
9	0	0.00%
10	0	0.00%
11	7	1.07%
12	18	2.76%
13	36	5.52%
14	45	6.90%
15	67	10.28%
16	116	17.79%
17	336	51.53%
Unknown	26	3.99%
TOTAL	652	100.00%

Ethnicity: Disposition of Penalty Only FY01			
Hispanic	223	34.20%	
African American	50	7.67%	
Anglo	316	48.47%	
Native American	55	8.44%	
Asian/Pacific Islander	2	0.31%	
Other	4	0.61%	
Unknown	2	0.31%	
TOTAL	652	100.00%	

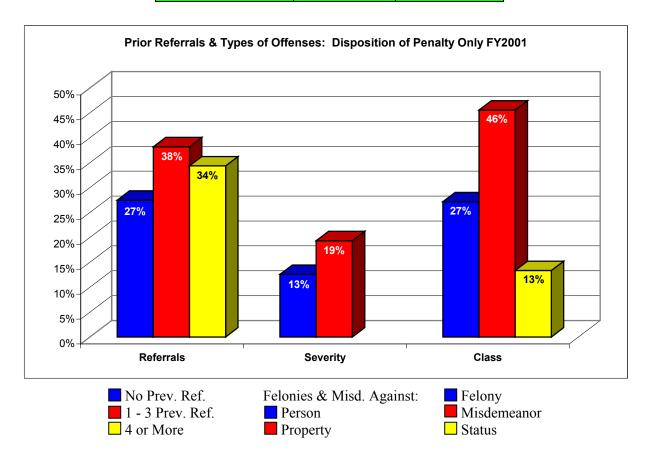
Education Status: Disposition of Penalty Only FY01		
Enrolled	433	66.41%
Not Enrolled	84	12.88%
Expelled	1	0.15%
Suspended	3	0.46%
Withdrawn	3	0.46%
Graduated	0	0.00%
GED Program	1	0.15%
Unknown	127	19.48%
TOTAL	652	100.00%




Number of Prior Referrals: Disposition of Penalty Only FY01		
0	179	27.45%
1	112	17.18%
2	88	13.50%
3	49	7.52%
4	44	6.75%
5	28	4.29%
6	33	5.06%
7	20	3.07%
8 or more	99	15.18%
TOTAL	652	100.00%

Severity of Most Serious Offense: Disposition of Penalty Only FY01		
Felonies Against Person	18	2.76%
Felonies Against Property	65	9.97%
Obstruction of Justice: Fel. & Misd.	99	15.18%
Misdemeanors Against Person	64	9.82%
Drugs: Fel. & Misd.	74	11.35%
Public Peace: Fel. & Misd.	183	28.07%
Misdemeanors Against Property	61	9.36%
Status Offenses	87	13.34%
Citations/Administrative	1	0.15%
TOTAL	652	100.00%

Offense Class of Most Serious Offense: Disposition of Penalty Only FY01		
Felony	177	27.15%
Misdemeanor	297	45.55%
Administrative	90	13.80%
Status	87	13.34%
Other	1	0.15%
TOTAL	652	100.00%






JUVENILES WITH DISPOSITIONS OF STANDARD PROBATION IN FY01

Probation is defined as conditional freedom granted by the juvenile court to an adjudicated juvenile on the condition of continued good behavior and regular reporting to a probation officer. The core tenets of juvenile probation are: the belief that youth can make positive changes in their behavior, protection of the community, fostering law-abiding behavior, and restitution to victims and society for the wrongs committed against them, preservation of the best interest of the child, and stability of the family unit.

Juveniles placed on probation must comply with specific terms and conditions. Although every probation treatment plan is customized to address the needs of each individual juvenile, some standard terms and conditions apply to all cases. The standard terms and conditions include scheduled contacts with a probation officer, maintaining law abiding behavior, and paying restitution to the victim. Additional terms may also be imposed depending on individual juvenile needs, such as: mandatory drug testing, curfew, school attendance, restitution, community service hours, painting over graffiti, letters of apology, attendance at counseling or treatment sessions, and restrictions on acquaintances.

Once a juvenile has been placed on probation, the juvenile probation officer monitors the juvenile's compliance with the terms and conditions of their probation. The probation officer works closely with the juvenile and their family as well as members of the community including teachers, victims, treatment providers and others involved in the life of the juvenile and their family. The court can impose multiple restrictions and provide resources to help the juvenile. If the youth does not choose to comply or chooses to continue violating the law, the probation officer will refer the juvenile back to the court. The court may in turn impose more severe liberty restrictions, including detention, placement in the JIPS program or commitment to the Arizona Department of Juvenile Corrections.



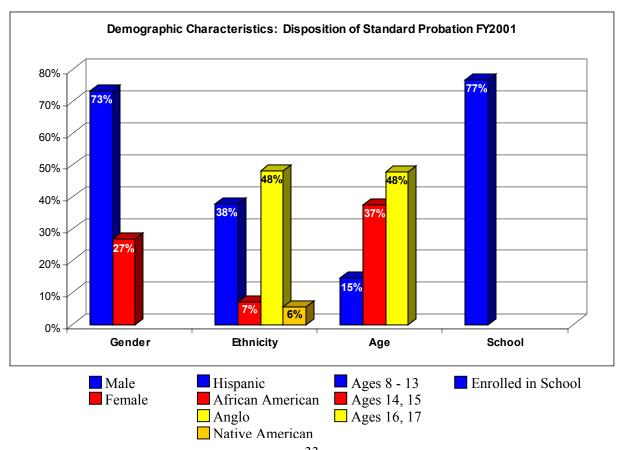
County: Disposition of Standard Probation FY01		
Apache	108	0.98%
Cochise	170	1.54%
Coconino	292	2.65%
Gila	169	1.53%
Graham	171	1.55%
Greenlee	47	0.43%
La Paz	25	0.23%
Maricopa	6,355	57.57%
Mohave	259	2.35%
Navajo	311	2.82%
Pima	1,882	17.05%
Pinal	290	2.63%
Santa Cruz	153	1.39%
Yavapai	319	2.89%
Yuma	488	4.42%
TOTAL	11,039	100.00%

Gender: Disposition of Standard Probation FY01		
Male	8,088	73.27%
Female	2,951	26.73%
Unknown	0	0.00%
TOTAL	11,039	100.00%

Age: Disposition of Standard Probation FY01		
8	0	0.00%
9	22	0.20%
10	67	0.61%
11	142	1.29%
12	417	3.78%
13	977	8.85%
14	1,705	15.45%
15	2,427	21.99%
16	2,546	23.06%
17	2,724	24.68%
Unknown	12	0.11%
TOTAL	11,039	100.00%

Ethnicity: Disposition of Standard Probation FY01		
Hispanic	4,174	37.81%
African American	773	7.00%
Anglo	5,327	48.26%
Native American	615	5.57%
Asian/Pacific Islander	57	0.52%
Other	44	0.40%
Unknown	49	0.44%
TOTAL	11,039	100.00%

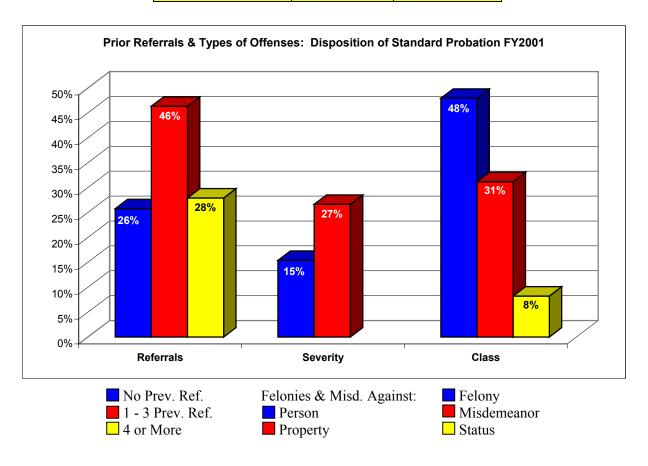
Education Status: Disposition of Standard Probation FY01		
Enrolled	8,473	76.76%
Not Enrolled	887	8.04%
Expelled	19	0.17%
Suspended	70	0.63%
Withdrawn	49	0.44%
Graduated	8	0.07%
GED Program	0	0.00%
Unknown	1,533	13.89%
TOTAL	11,039	100.00%




Number of Prior Referrals: Disposition of Standard Probation FY01		
0	2,844	25.76%
1	2,131	19.30%
2	1,643	14.88%
3	1,341	12.15%
4	883	8.00%
5	659	5.97%
6	423	3.83%
7	319	2.89%
8 or more	796	7.21%
TOTAL	11,039	100.00%

Severity of Most Serious Offense: Disposition of Standard Probation FY01			
Felonies Against Person	753	6.82%	
Felonies Against Property	2,109	19.10%	
Obstruction of Justice: Fel. & Misd.	2,194	19.87%	
Misdemeanors Against Person	945	8.56%	
Drugs: Fel. & Misd.	1,738	15.74%	
Public Peace: Fel. & Misd.	1,399	12.67%	
Misdemeanors Against Property	831	7.53%	
Status Offenses	907	8.22%	
Citations/Administrative	163	1.48%	
TOTAL	11,039	100.00%	

Offense Class of Most Serious Offense: Disposition of Standard Probation FY01		
Felony	5,292	47.94%
Misdemeanor	3,442	31.18%
Administrative	1,236	11.20%
Status	907	8.22%
Other	162	1.47%
TOTAL	11,039	100.00%






JUVENILES WITH DISPOSITIONS OF JIPS IN FY01

Juvenile Intensive Probation Supervision (JIPS) is a sentencing consequence used by the juvenile court judges for those youth who are in need of a higher level of supervision and a highly structured program. The program was enacted into law in 1987. The intent of this legislation was to create a program which would allow juvenile delinquents to remain at home under increased supervision and structure rather than be placed in either a residential treatment facility or the Arizona Department of Juvenile Corrections (ADJC). Financial considerations weighed heavily in the formation of the program, as JIPS is a less costly alternative than ADJC or residential treatment.

JIPS differs from standard probation in the increased frequency of face to face contacts between the juvenile and the JIPS officer, the requirement to actively participate in 32 hours of structured activities per week, the liberty restrictions concerning unsupervised time out of the home, the frequency of drug testing on demand, and the lower caseload ratio. Additional information about the program is available in the JIPS Annual Report. The figures reported in the JIPS Annual Report may differ from those reported in Juveniles Processed because the JIPS Annual Report includes all juveniles whose cases were active during the fiscal year. The Juveniles Processed report includes only juveniles dispositioned to JIPS during the fiscal year.

Disposition or placement on JIPS is usually reserved for certain situations. Specifically, only juveniles who are adjudicated for delinquent acts or for violations of probation originating from a delinquent act are eligible for JIPS. The first type of youth placed in the program is one who would otherwise have been recommended for placement in an out-of-home institutional or residential setting. The second type of youth is one who, when considering the nature of the offense, their prior delinquent history, or risk to the community, have demonstrated a need for a highly structured, closely supervised program of probation emphasizing surveillance, education, work, and home detention. A third discreet category of youth placed on JIPS are those adjudicated for a second felony offense. In these cases, the Juvenile Court is limited to the three choices cited in A.R.S. § 8-341. These options are JIPS, ADJC or prosecution as an adult.



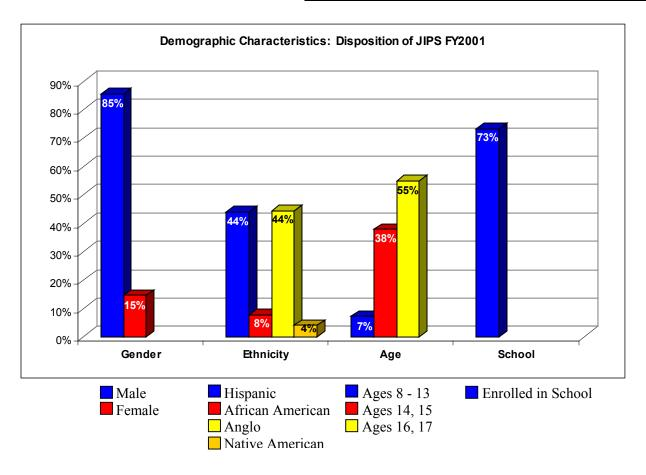
County: Disposition of JIPS FY01		
Apache	18	0.71%
Cochise	102	4.00%
Coconino	65	2.55%
Gila	43	1.69%
Graham	41	1.61%
Greenlee	10	0.39%
La Paz	9	0.35%
Maricopa	1,171	45.94%
Mohave	115	4.51%
Navajo	66	2.59%
Pima	389	15.26%
Pinal	123	4.83%
Santa Cruz	40	1.57%
Yavapai	127	4.98%
Yuma	230	9.02%
TOTAL	2,549	100.00%

Gender: Disposition of JIPS FY01		
Male	2,179	85.48%
Female	370	14.52%
Unknown	0	0.00%
TOTAL	2,549	100.00%

Age: Disposition of JIPS FY01		
8	0	0.00%
9	2	0.08%
10	3	0.12%
11	8	0.31%
12	30	1.18%
13	138	5.41%
14	364	14.28%
15	599	23.50%
16	704	27.62%
17	697	27.34%
Unknown	4	0.16%
TOTAL	2,549	100.00%

Ethnicity: Disposition of JIPS FY01			
Hispanic	1,117	43.82%	
African American	193	7.57%	
Anglo	1,126	44.17%	
Native American	100	3.92%	
Asian/Pacific Islander	9	0.35%	
Other	3	0.12%	
Unknown	1	0.04%	
TOTAL	2,549	100.00%	

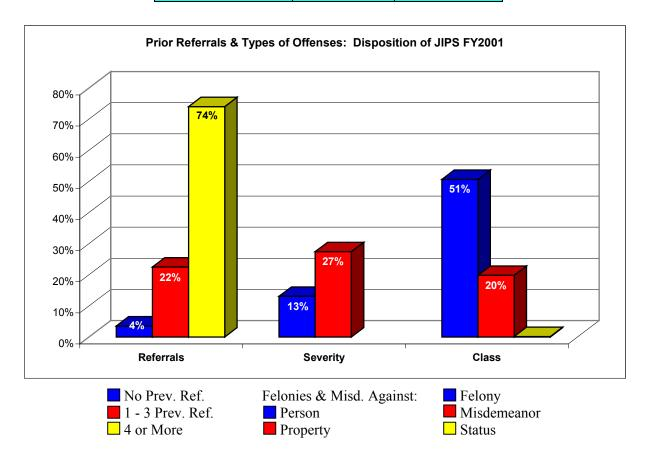
Education Status: Disposition of JIPS FY01		
Enrolled	1,869	73.32%
Not Enrolled	369	14.48%
Expelled	20	0.78%
Suspended	10	0.39%
Withdrawn	24	0.94%
Graduated	7	0.27%
GED Program	4	0.16%
Unknown	246	9.65%
TOTAL	2,549	100.00%




Number of Prior Referrals: Disposition of JIPS FY01		
0	90	3.53%
1	125	4.90%
2	194	7.61%
3	254	9.96%
4	253	9.93%
5	285	11.18%
6	278	10.91%
7	229	8.98%
8 or more	841	32.99%
TOTAL	2,549	100.00%

Severity of Most Serious Offense: Disposition of JIPS FY01			
Felonies Against Person	221	8.67%	
Felonies Against Property	648	25.42%	
Obstruction of Justice: Fel. & Misd.	1,142	44.80%	
Misdemeanors Against Person	112	4.39%	
Drugs: Fel. & Misd.	209	8.20%	
Public Peace: Fel. & Misd.	159	6.24%	
Misdemeanors Against Property	51	2.00%	
Status Offenses	4	0.16%	
Citations/Administrative	3	0.12%	
TOTAL	2,549	100.00%	

Offense Class of Most Serious Offense: Disposition of JIPS FY01		
Felony	1,290	50.61%
Misdemeanor	505	19.81%
Administrative	747	29.31%
Status	4	0.16%
Other	3	0.12%
TOTAL	2,549	100.00%






JUVENILES WITH DISPOSITIONS TO ADJC IN FY01

Disposition of a juvenile to the Arizona Department of Juvenile Corrections (ADJC) is governed by statute and the Arizona Judicial Code of Administration. Arizona Revised Statutes § 8-342 (A) provides: "A child under the age of eight years shall not be committed to the department of juvenile corrections nor shall a dependent or incorrigible child be awarded to the department of juvenile corrections." Arizona Revised Statutes § 8-246(C), as amended, mandates: 1) the use of risk and needs assessment to determine appropriate disposition of juveniles; 2) development of commitment guidelines for use by juvenile court judges for dispositions of juveniles to ADJC; and 3) development of length of stay guidelines consistent with treatment and public safety concerns.

The primary purpose of the commitment guidelines is to prescribe factors the court must consider, in addition to other relevant facts, when committing youth to the care and custody of ADJC. The legislative intent is that commitment to ADJC should be reserved for those juveniles whom the court believes need treatment in a secure care facility for the protection of the public.

The commitment guidelines as revised and adopted in July, 2001 and documented in the Arizona Code of Judicial Administration Part 6, Chapter 3, Section 6-304 are as follows:

- 1. When considering the commitment of a juvenile to the care and custody of ADJC, the juvenile court shall:
 - a. Only commit those juveniles who are adjudicated for a delinquent act and whom the court believes require placement in a secure care facility for the protection of the community;
 - b. Consider commitment to ADJC as a final opportunity for rehabilitation of the juvenile, as well as a way of holding the juvenile accountable for a serious delinquent act or acts;
 - c. Give special consideration to the nature of the offense, the level of risk the juvenile poses to the community, and whether appropriate less restrictive alternatives to commitment exist within the community; and
 - d. Clearly identify, in the commitment order, the offense or offenses for which the juvenile is being committed and any other relevant factors that the court determines as reasons to consider the juvenile a risk to the community.
- 2. The juvenile court shall not consider juveniles for commitment to ADJC when charged with an incorrigible offense or offenses or a violation of a court order while under protective supervision for an incorrigible offense.



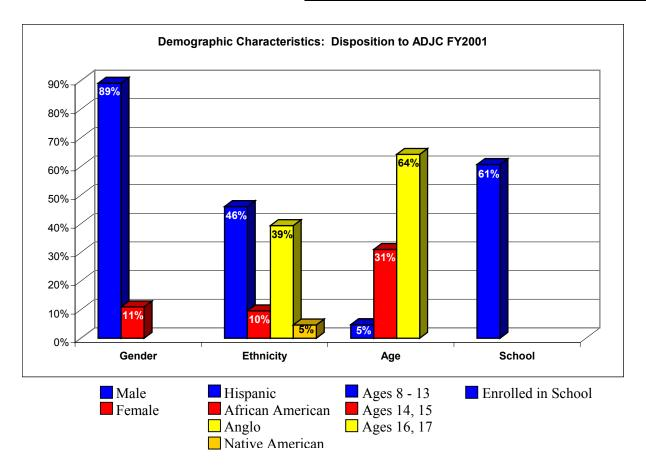
County: Disposition to ADJC FY01		
Apache	3	0.28%
Cochise	26	2.41%
Coconino	18	1.67%
Gila	12	1.11%
Graham	10	0.93%
Greenlee	0	0.00%
La Paz	2	0.19%
Maricopa	490	45.33%
Mohave	39	3.61%
Navajo	19	1.76%
Pima	276	25.53%
Pinal	82	7.59%
Santa Cruz	15	1.39%
Yavapai	34	3.15%
Yuma	55	5.09%
TOTAL	1,081	100.00%

Gender: Disposition to ADJC FY01		
Male	963	89.08%
Female	118	10.92%
Unknown	0	0.00%
TOTAL	1,081	100.00%

Age: Disposition to ADJC FY01		
8	0	0.00%
9	0	0.00%
10	0	0.00%
11	0	0.00%
12	3	0.28%
13	48	4.44%
14	119	11.01%
15	216	19.98%
16	309	28.58%
17	385	35.62%
Unknown	1	0.09%
TOTAL	1,081	100.00%

Ethnicity: Disposition to ADJC FY01			
Hispanic	497	45.98%	
African American	103	9.53%	
Anglo	425	39.32%	
Native American	50	4.63%	
Asian/Pacific Islander	5	0.46%	
Other	0	0.00%	
Unknown	1	0.09%	
TOTAL	1,081	100.00%	

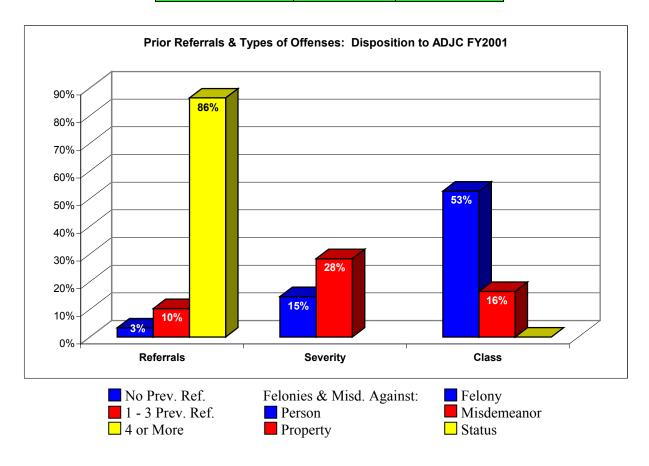
Education Status: Disposition to ADJC FY01		
Enrolled	656	60.68%
Not Enrolled	261	24.14%
Expelled	11	1.02%
Suspended	10	0.93%
Withdrawn	19	1.76%
Graduated	2	0.19%
GED Program	4	0.37%
Unknown	118	10.92%
TOTAL	1,081	100.00%




Number of Prior Referrals: Disposition to ADJC FY01		
0	36	3.33%
1	31	2.87%
2	42	3.89%
3	38	3.52%
4	51	4.72%
5	70	6.48%
6	86	7.96%
7	106	9.81%
8 or more	621	57.45%
TOTAL	1,081	100.00%

Severity of Most Serious Offense: Disposition to ADJC FY01			
Felonies Against Person	117	10.82%	
Felonies Against Property	275	25.44%	
Obstruction of Justice: Fel. & Misd.	472	43.66%	
Misdemeanors Against Person	41	3.79%	
Drugs: Fel. & Misd.	75	6.94%	
Public Peace: Fel. & Misd.	68	6.29%	
Misdemeanors Against Property	31	2.87%	
Status Offenses	0	0.00%	
Citations/Administrative	2	0.19%	
TOTAL	1,081	100.00%	

Offense Class of Most Serious Offense: Disposition to ADJC FY01		
Felony	570	52.73%
Misdemeanor	178	16.47%
Administrative	332	30.71%
Status	0	0.00%
Other	1	0.09%
TOTAL	1,081	100.00%





JUVENILES DIRECT FILED IN AND TRANSFERRED TO ADULT COURT IN FY01


Statutory provisions specify circumstances for trying juveniles as if they were adults in criminal court. Juveniles may be either direct filed in or transferred to adult court. The provisions are summarized below, with more detail in the two sections that follow. This section provides an overview of these two groups of youth.

Juveniles Direct Filed in Adult Court Juveniles Transferred to Adult Court

The circumstances for trying juveniles as if they were adults are presented here as pathways to adult court. Essentially, five pathways have been identified. They are briefly described below. The numbers of youth who were filed in adult court through one of these pathways are presented on the next page. Since the Direct Filed section and the Transfer section include all dispositions specific to those sections, the tables in this section include duplicate counts.¹

Pathways to Adult Court


- Mandatory: Juveniles ages 15, 16, or 17 who commit a specified violent crime must be filed in adult court.
- Mandatory Prior: Juveniles previously convicted in adult court must be returned to adult court for any subsequent crimes or violations of probation.
- Chronic: Juveniles ages 15, 16 or 17 who have two prior felony adjudications in juvenile court and are arrested for a third felony must go to adult court.
- Discretion of County Attorney: Juveniles who are 14 and chronic offenders or are 14 or older and commit one of a list of specified offenses may be filed in adult court.
- Transfer: Juveniles who do not meet the above criteria may still be transferred by the juvenile court depending on a number of factors such as the type and severity of the offense and the juvenile's record and previous history. The county attorney may request an order of the juvenile court transferring jurisdiction to the criminal division of the Superior Court for prosecution of any juvenile charged with a felony.



Pathways for Juveniles Filed in Adult Court FY01		
Pathways	Number of Juveniles	% of Total
Transfer	85	12.72%
Mandatory	226	33.83%
Mandatory - Prior	42	6.29%
Chronic	68	10.18%
Discretionary	247	36.98%
TOTAL	*668	100.00%

County: Direct Filed in and Transferred to Adult Court FY01		
Apache	1	0.15%
Cochise	11	1.65%
Coconino	11	1.65%
Gila	9	1.35%
Graham	13	1.95%
Greenlee	1	0.15%
La Paz	2	0.30%
Maricopa	406	60.78%
Mohave	11	1.65%
Navajo	10	1.50%
Pima	140	20.96%
Pinal	20	2.99%
Santa Cruz	9	1.35%
Yavapai	10	1.50%
Yuma	14	2.10%
TOTAL	*668	100.00%

^{*}The number of juveniles in these tables are a duplicated count. A youth could be counted twice because of the possibility of being both direct filed and transferred to adult court during a single fiscal year.



JUVENILES DIRECT FILED IN ADULT COURT IN FY01


The fiscal year beginning July 1, 1997 brought dramatic changes to the juvenile justice system due to the passage of Proposition 102 in November, 1996 and the subsequent enabling legislation effective July 21, 1997. Among the provisions of the constitutional amendment was the prosecution as an adult of any juvenile age 15 or older accused of murder, forcible sexual assault, armed robbery or other violent offenses. Direct filings of juveniles in adult court in FY97 were restricted to juveniles who were charged with murder, forcible sexual assault and armed robbery. The addition of filings of juveniles in adult court for "other violent offenses" is based on the definitions contained in the enabling legislation, Senate Bill 1446.

Arizona Revised Statutes § 13-501 mandate that the "county attorney shall bring criminal prosecution against a juvenile in the same manner as an adult if the juvenile is fifteen, sixteen, or seventeen years of age and is accused of any of the following offenses":

- 1. First degree murder;
- 2. Second degree murder;
- 3. Forcible sexual assault;
- 4. Armed robbery;
- 5. Any other violent offenses, defined as aggravated assault A.R.S. § 13-1204 A.1., aggravated assault with a deadly weapon A.R.S. § 13-1204 A.2., drive by shooting, and discharging a firearm at a structure;
- 6. A felony offense committed by a chronic offender, defined as a juvenile who has two prior and separate adjudications;
- 7. Any offense that is properly joined to the above offenses.

These offense categories are used to define pathways to (or filings in) adult court referred to as **Mandatory** (1 through 5 and 7) and **Chronic** (6).

Furthermore, the county attorney has the discretion to bring criminal prosecution against fourteen (14) year old juveniles accused of the offenses enumerated above. Criminal prosecution may also be brought against juveniles fourteen or older who have been accused of class 1 or class 2 felonies or of selected class 3, 4, 5, and 6 felonies. These are referred to as **Discretionary** filings. In addition, criminal prosecution may be brought against any juvenile with a prior conviction in adult court. These are referred to as **Mandatory Prior Conviction** filings.



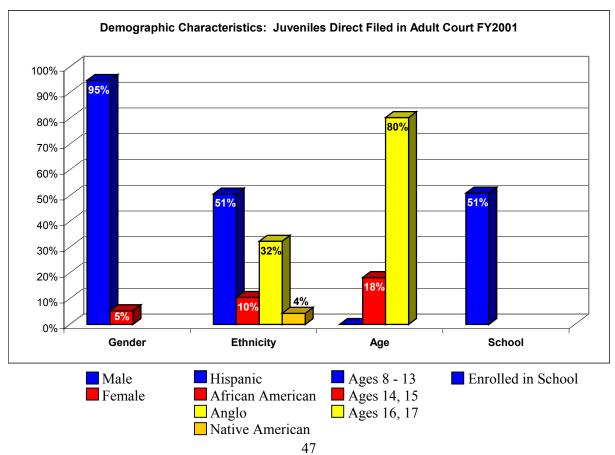
County: Juveniles Direct Filed in Adult Court FY01		
Apache	1	0.17%
Cochise	9	1.54%
Coconino	11	1.89%
Gila	5	0.86%
Graham	11	1.89%
Greenlee	0	0.00%
La Paz	2	0.34%
Maricopa	365	62.61%
Mohave	8	1.37%
Navajo	8	1.37%
Pima	122	20.93%
Pinal	11	1.89%
Santa Cruz	8	1.37%
Yavapai	8	1.37%
Yuma	14	2.40%
TOTAL	583	100.00%

Gender: Juveniles Direct Filed FY01		
Male	552	94.68%
Female	31	5.32%
Unknown	0	0.00%
TOTAL	583	100.00%

Age: Juveniles Direct Filed FY01		
8	0	0.00%
9	0	0.00%
10	0	0.00%
11	0	0.00%
12	0	0.00%
13	0	0.00%
14	23	3.95%
15	83	14.24%
16	170	29.16%
17	298	51.11%
Unknown	9	1.54%
TOTAL	583	100.00%

Ethnicity: Juveniles Direct Filed FY01		
Hispanic	295	50.60%
African American	61	10.46%
Anglo	188	32.25%
Native American	25	4.29%
Asian/Pacific Islander	5	0.86%
Other	4	0.69%
Unknown	5	0.86%
TOTAL	583	100.00%

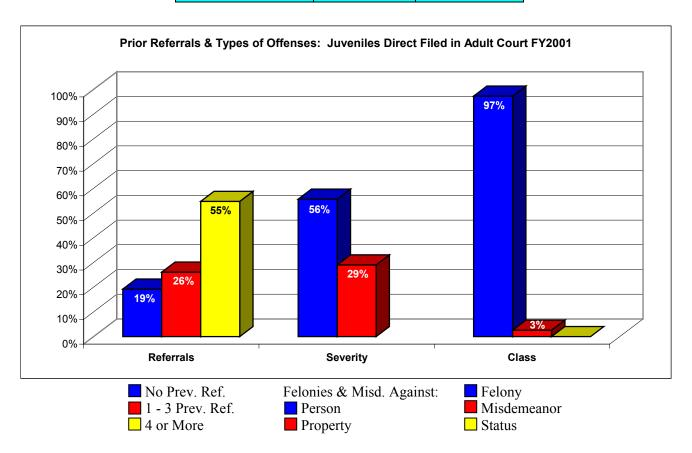
Education Status: Juveniles Direct Filed FY01		
Enrolled	297	50.94%
Not Enrolled	178	30.53%
Expelled	3	0.51%
Suspended	3	0.51%
Withdrawn	5	0.86%
Graduated	0	0.00%
GED Program	3	0.51%
Unknown	94	16.12%
TOTAL	583	100.00%




Number of Prior Referrals: Juveniles Direct Filed FY01		
0	112	19.21%
1	56	9.61%
2	47	8.06%
3	49	8.40%
4	31	5.32%
5	41	7.03%
6	24	4.12%
7	31	5.32%
8 or more	192	32.93%
TOTAL	583	100.00%

Severity of Most Serious Offense: Juveniles Direct Filed FY01			
Felonies Against Person	319	54.72%	
Felonies Against Property	168	28.82%	
Obstruction of Justice: Fel. & Misd.	5	0.86%	
Misdemeanors Against Person	6	1.03%	
Drugs: Fel. & Misd.	58	9.95%	
Public Peace: Fel. & Misd.	26	4.46%	
Misdemeanors Against Property	1	0.17%	
Status Offenses	0	0.00%	
Citations/Administrative	0	0.00%	
TOTAL	583	100.00%	

Offense Class of Most Serious Offense: Juveniles Direct Filed FY01			
Felony	568	97.43%	
Misdemeanor	15	2.57%	
Administrative	0	0.00%	
Status	0	0.00%	
Other	0	0.00%	
TOTAL	583	100.00%	






JUVENILES TRANSFERRED TO ADULT COURT IN FY01

Prior to FY97 and the passage of Proposition 102, the sole pathway to adult court for juveniles was through the judicial transfer process. The implementation of Senate Bill (SB) 1446 initiated the shift from judicial transfers to direct filing in adult court by the county attorney as the primary pathway to adult court. In SB 1446, there were also changes to the process whereby juveniles are transferred to adult court, as reflected in A.R.S. § 8-327. This statute determines the procedures for the state to request a transfer to adult court and the factors a judge must consider in the decision to transfer. Previously the transfer process was based on the Rules of Procedure of Juvenile Court. These provisions were effective July 21, 1997, shortly after the beginning of FY98.

An order to transfer is based on findings of a preponderance of evidence of probable cause that: the offense was committed, the juvenile committed the offense, and a transfer would best serve public safety. The determination of whether public safety would be served is based on the following factors as stated in A.R.S. § 8-327 D:

- 1. The seriousness of the offense involved
- 2. The record and previous history of the juvenile, including previous contacts with the courts and law enforcement, previous periods of any court ordered probation and the results of that probation
- 3. Any previous commitments of the juvenile to juvenile residential placements and secure institutions
- 4. If the juvenile was previously committed to the Department of Juvenile Corrections for a felony offense
- 5. If the juvenile committed another felony offense while the juvenile was a ward of the department of juvenile corrections
- 6. If the juvenile committed the alleged offense while participating in, assisting, promoting or furthering the interests of a criminal street gang, a criminal syndicate or a racketeering enterprise
- 7. The views of the victim of the offense
- 8. If the degree of the juvenile's participation in the offense was relatively minor but not so minor as to constitute a defense to prosecution
- 9. The juvenile's mental and emotional condition
- 10. The likelihood of the juvenile's reasonable rehabilitation through the use of services and facilities that are currently available to the juvenile court



The information presented in this section characterizes individual youth (unduplicated). For those youth who were referred more than once during the fiscal year, information from the most recent referral is reported.

The table below shows the distribution of youth across the counties in Arizona. On the following two pages, demographic and offense-specific information are presented. Selected data from the tables at the top of each page are also presented in the related graph at the bottom of each page.

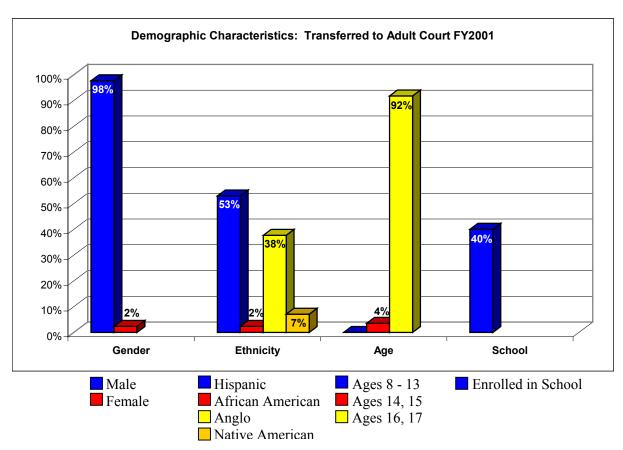
County: Juveniles Transferred to Adult Court FY01		
Apache	0	0.00%
Cochise	2	2.35%
Coconino	0	0.00%
Gila	4	4.71%
Graham	2	2.35%
Greenlee	1	1.18%
La Paz	0	0.00%
Maricopa	41	48.24%
Mohave	3	3.53%
Navajo	2	2.35%
Pima	18	21.18%
Pinal	9	10.59%
Santa Cruz	1	1.18%
Yavapai	2	2.35%
Yuma	0	0.00%
TOTAL	85	100.00%

Gender: Juveniles Transferred FY01		
Male	83	97.65%
Female	2	2.35%
Unknown	0	0.00%
TOTAL	85	100.00%

Age: Juveniles Transferred FY01		
8	0	0.00%
9	0	0.00%
10	0	0.00%
11	0	0.00%
12	0	0.00%
13	0	0.00%
14	0	0.00%
15	3	3.53%
16	7	8.24%
17	71	83.53%
Unknown	4	4.71%
TOTAL	85	100.00%

Ethnicity: Juveniles Transferred FY01		
Hispanic	45	52.94%
African American	2	2.35%
Anglo	32	37.65%
Native American	6	7.06%
Asian/Pacific Islander	0	0.00%
Other	0	0.00%
Unknown	0	0.00%
TOTAL	85	100.00%

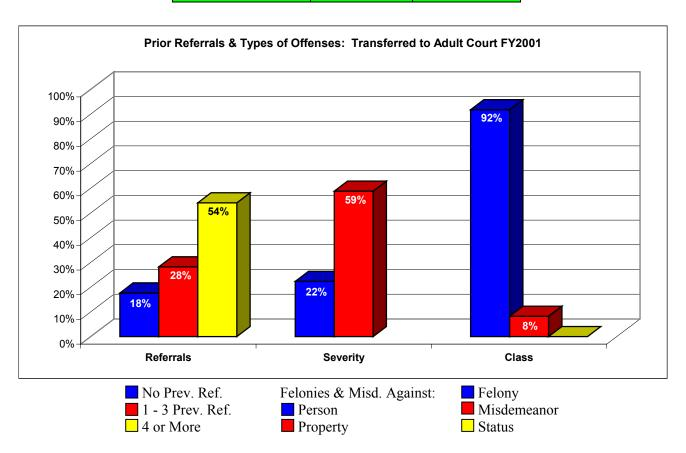
Education Status: Juveniles Transferred FY01		
Enrolled	34	40.00%
Not Enrolled	27	31.76%
Expelled	1	1.18%
Suspended	1	1.18%
Withdrawn	3	3.53%
Graduated	0	0.00%
GED Program	0	0.00%
Unknown	19	22.35%
TOTAL	85	100.00%

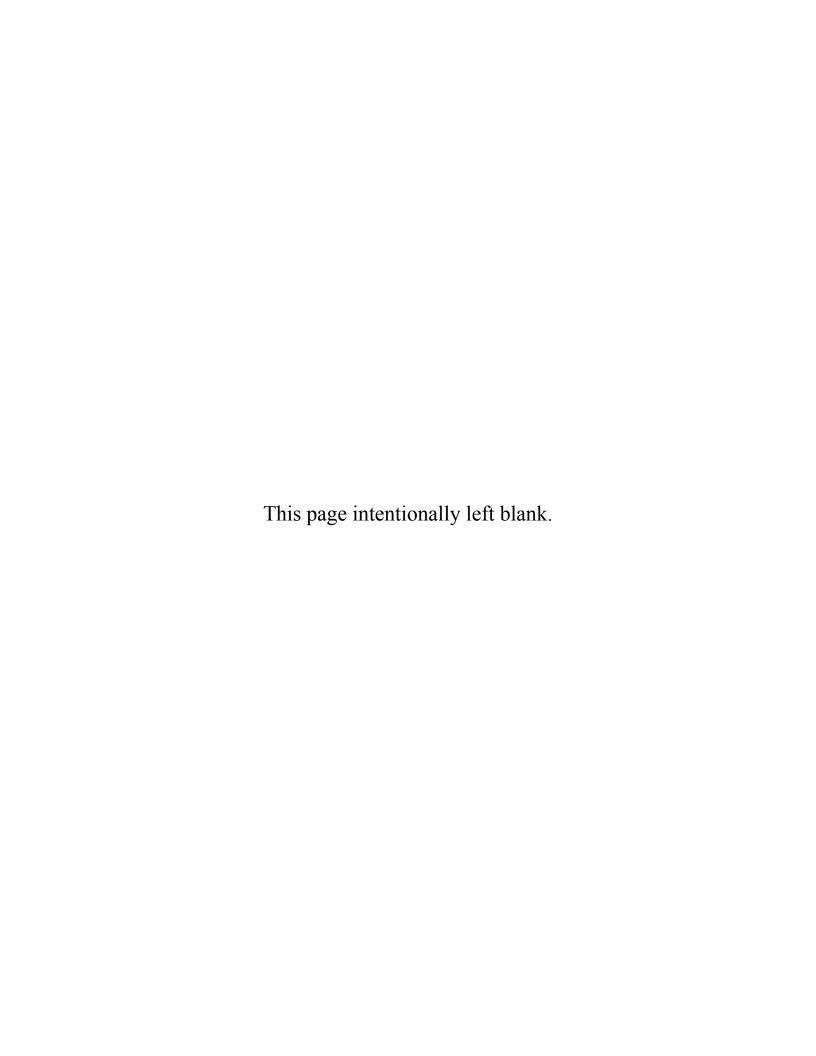


Number of Prior Referrals: Juveniles Transferred FY01		
0	15	17.65%
1	9	10.59%
2	3	3.53%
3	12	14.12%
4	4	4.71%
5	10	11.76%
6	3	3.53%
7	2	2.35%
8 or more	27	31.76%
TOTAL	85	100.00%

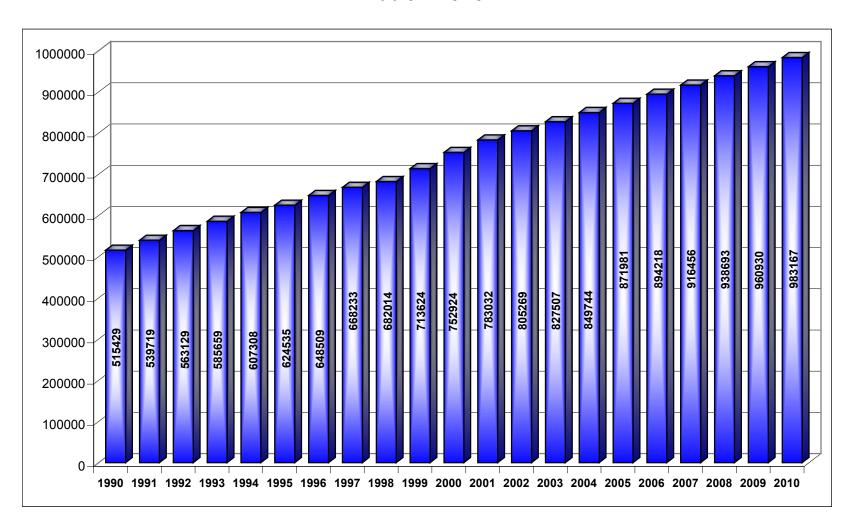
Severity of Most Serious Offense: Juveniles Transferred FY01		
Felonies Against Person	16	18.82%
Felonies Against Property	49	57.65%
Obstruction of Justice: Fel. & Misd.	1	1.18%
Misdemeanors Against Person	3	3.53%
Drugs: Fel. & Misd.	8	9.41%
Public Peace: Fel. & Misd.	7	8.24%
Misdemeanors Against Property	1	1.18%
Status Offenses	0	0.00%
Citations/Administrative	0	0.00%
TOTAL	85	100.00%

Offense Class of Most Serious Offense: Juveniles Transferred FY01		
Felony	78	91.76%
Misdemeanor	7	8.24%
Administrative	0	0.00%
Status	0	0.00%
Other	0	0.00%
TOTAL	85	100.00%






ARIZONA JUVENILE POPULATION ESTIMATES AND PROJECTIONS: AGES 8 - 17 1990 - 2010



1995 - 1999 Population Estimates: Arizona Department of Economic Security, Research Administration, Population Statistics Unit. 2000 Population Estimate: US Census Bureau, Single Age Estimates

2001 - 2015 Population Projections: Constructed using Linear Regression Model by AOC/JJSD.



NOTES

1. The number of juveniles in each stage is an unduplicated count. Juveniles at each stage are counted once. A juvenile could be counted more than once if assigned more than one disposition during the fiscal year. For example, if a juvenile was diverted and later placed on probation for a new offense in the same year, the juvenile would be counted twice, once for diversion and once for probation.

The only exceptions to the unduplicated count of juveniles at each stage are the tables "Pathways for Juveniles Transferred and/or Direct Filed in Adult Court FY01" and "County: Direct Filed and Transferred to Adult Court FY01". In these tables, if a juvenile is direct filed and transferred, the juvenile would be counted twice, once for any transfers and once for any direct files.

- 2. Percentages in tables may not equal 100% due to rounding.
- 3. Specific definitions of each severity category include, but are not limited to:

<u>Felonies against person</u> - Aggravated assault, arson of occupied structure, child molestation, child prostitution, child abuse, criminal syndicate, custodial interference, drive-by shooting, intimidating by gang, kidnapping, endangerment, incest, leaving accident, manslaughter, murder, negligent homicide, robbery, sexual abuse, sexual assault, sexual conduct with minor.

<u>Felonies against property</u> - Aggravated criminal damage, criminal damage, shoplifting, arson of unoccupied structure, armed burglary, burglary, computer fraud, fraud, embezzlement, extortion, forgery, unauthorized use of vehicle, organized crime, failure to return rental property, trafficking, possession of stolen property, stolen vehicle, theft.

<u>Obstruction of justice (felonies and misdemeanors)</u> - Contempt of court, escape, unlawful or felony flight, failure to appear, hindering prosecution, influence witness, obstruction, perjury, parole or probation violation, resisting arrest.

<u>Misdemeanor against person</u> - Assault, simple assault, domestic violence, endangerment, threatening intimidation, lewd and lascivious acts, unlawful imprisonment.

<u>Drugs (Felonies and Misdemeanors)</u> - Possession, sale, use, transportation, or manufacture of any illegal drug (dangerous, narcotic, toxic substance, inhalant, hallucinogen, or prescription) or drug paraphernalia, involving a minor in a drug offense.

<u>Public Peace (Felonies and Misdemeanors)</u> - Aggravated DUI, alcohol under age consumption, carry concealed weapon, child neglect, commercial sex, contributing delinquency of minor, crime against nature, cruelty to animals, disorderly conduct, disturbing the peace, DUI, eavesdropping, false reporting, failure to stop, failure to appear, firework violation, gambling/gaming, harassment, indecent exposure, obscenity, prostitution, reckless burning, reckless driving, riot, public sexual indecency, speeding, traffic offenses, trespassing, criminal trespassing, unlawful assembly, weapons offenses, discharge firearm.

<u>Misdemeanors against property</u> - Criminal damage, issue bad check, shoplifting, and theft.

<u>Status Offenses</u> - Curfew, incorrigible, liquor possession, runaway, tobacco possession, truancy.

<u>Citations/Administrative</u> - Court hold, courtesy hold, immigration, sovereignty, traffic, warrant.

- 4. Population data have been provided by the Department of Economic Security, Research Administration, and Population Statistics Unit and the U.S. Census Bureau. The "Blue Wave" population graph has been updated reflecting population estimates through 2000.
- 5. For further information, see:
 - Bartsch, David and Noriega, Donna. *Juvenile Justice Treatment Evaluation Pilot Project Outcomes Report*. Phoenix, AZ: Arizona Supreme Court, Administrative Office of the Courts, Juvenile Justice Services Division, July, 1999.
 - Deloitte Consulting. *Arizona Juvenile Justice Evaluation*. Sacramento, California: A Report Prepared for the Arizona State Legislature Juvenile Justice Committee, December, 1988.
 - Gottfredson, Don M. and Gottfredson, Stephen D. *Empirical Evaluation of the Progressively Increasing Consequences Act Program*. A report prepared for the Administrative Office of the Courts, Juvenile Justice Services Division, September, 1995.
 - LeCroy, Craig W., Ashford, Jose B., Krysik, J., and Milligan, K. B. *Initial Evaluation of Treatment Services for Juveniles Receiving Treatment in Arizona from January 1, 1994 to June 30, 1994.* Phoenix, AZ. A report prepared for the Administrative Office of the Courts, Juvenile Justice Services Division, May, 1997.

- LeCroy, Craig W., Krysik, Judy, and Palumbo, Dennis. *Empirical Validation of the Arizona Risk/Needs Instrument and Assessment Process*. Phoenix, AZ. A report prepared for the Administrative Office of the Courts, Juvenile Justice Services Division, December, 1998.
- McNulty, Elizabeth W. and Russell, J. Neil. *Juvenile Commitment Guidelines Departure Research Project*. Phoenix, AZ: Administrative Office of the Courts, Juvenile Justice Services Division, September, 1995.
- McNulty, Elizabeth W. *Juvenile Transfer Study: Juveniles Transferred to Adult Court* 1994. Phoenix, AZ: Administrative Office of the Courts, Juvenile Justice Services Division, February, 1996.
- Salk, Elliot. *Treatment Evaluation Pilot Project Final Report*. Phoenix, AZ: A report prepared for the Administrative Office of the Courts, Juvenile Justice Services Division, June, 1999.
- Vicki Romero & Associates, Inc. Survey of Arizona Juvenile Justice Service Providers: Final Report. A report prepared for the Administrative Office of he Courts, Juvenile Justice Services Division, August, 1995.
- 6. Due to the dynamic nature of the adult court data, historical data represents the most current information available. Other indicators are as previously reported in Juveniles Processed.

GLOSSARY OF JUVENILE JUSTICE TERMS

ADJUDICATION HEARING: In the juvenile court, the adjudication hearing is the proceeding in which a juvenile is found to be a delinquent, incorrigible or dependent youth. The hearing is relatively formal and is attended by the judicial officer, county attorney, defense attorney and the juvenile. The parents/guardians and a juvenile probation officer may also attend, along with any victims or witnesses required. The adjudication hearing is sometimes compared to the trial process in adult court, without the jury. In some respects, an "adjudication" for a delinquent offense is the juvenile court's equivalent of a "criminal conviction" in adult court.

ADULT COURT: Adult court has been defined in statute as the appropriate justice court, municipal court or criminal division of Superior Court with jurisdiction to hear offenses committed by juveniles. The new law specifies that juveniles who commit certain offenses, are chronic felony offenders, or have historical prior convictions, must be prosecuted in the adult court and if convicted, are subject to adult sentencing laws.

ADULT PROBATION: Adult probation is a function of the judicial branch of government, and has as its primary responsibility the community-based supervision of adults convicted of criminal offenses who are not sentenced to prison. Juveniles prosecuted as adults and who are placed on probation, are placed on adult probation.

ARIZONA DEPARTMENT OF JUVENILE CORRECTIONS (ADJC): The ADJC is operated by the executive branch and is the juvenile counterpart of the Department of Corrections. ADJC operates facilities and programs primarily aimed at more serious juvenile offenders committed to their care and custody by the juvenile courts. ADJC operates secure correctional facilities, community-based after care programs, and juvenile parole.

CHRONIC FELONY OFFENDER: A chronic felony offender is statutorily defined as a juvenile who on two prior separate occasions was adjudicated delinquent for an offense that would have been comparable to a felony offense had the juvenile been prosecuted as an adult, and who commits a third felony offense. The county attorney is required by statute to bring criminal prosecution in adult court against all juveniles 15 years of age or older who are charged with committing a third felony offense. The county attorney has discretion to also indict 14-year-old juveniles as chronic felony offenders and to prosecute them as adults.

COMMUNITY-BASED ALTERNATIVE PROGRAM (CBAP): As used in Senate Bill 1446 and the new juvenile statutes, Community-Based Alternative Programs are not specifically defined. However, the term "CBAP" has been used generally in reference to citizen boards established throughout local communities by county attorneys and/or juvenile courts. In cases where the county attorney has authorized "diversion," the juvenile and his parent(s) or guardian(s) may be referred to a CBAP, where the panel of citizens will review the offense, question the juvenile and issue a consequence. The fundamental intent of this type of Community-Based Alternative Program is to increase citizen involvement in the juvenile justice process.

<u>COMMUNITY SERVICE</u>: When used as a "diversion" consequence, community service is unpaid work performed by a juvenile who admits to the delinquency or incorrigible charges and is eligible to have his/her prosecution "diverted" by the county attorney. Community service may also be a condition of juvenile probation. Community service work may involve such things as graffiti abatement, litter cleanup or any other public or private community assistance project under the supervision of the county attorney or juvenile court.

COMPLAINT: By statute, a complaint is a written statement or report normally prepared by a law enforcement officer and submitted under oath to the Juvenile Court or the Superior Court, alleging that a juvenile has violated the law. It is also called a "delinquency complaint" or "written referral" (paper referral).

<u>DELINQUENT JUVENILE</u>: A delinquent juvenile is simply a juvenile who commits an illegal offense. If the same offense had been committed by an adult, the offense would be a criminal act.

<u>**DETENTION:**</u> Juvenile detention is specifically defined as the temporary confinement of a juvenile in a physically restricting facility, surrounded by a locked and physically restrictive secure barrier, with restricted ingress and egress. Juveniles are typically held in detention pending court hearings for purposes of public protection, their own protection or as a consequence for their misbehavior.

DISCRETIONARY FILINGS: The statutes permit the county attorney to bring criminal prosecution in adult court if the juvenile is 14 years of age or older and is accused of the serious, chronic and violent offenses enumerated in the law that warrant mandatory adult prosecution for juveniles 15 years of age or older. In addition, criminal prosecution may be brought against any juvenile with a prior conviction in adult court. Essentially, county attorneys have full discretion in these instances to file a petition in juvenile court or to seek adult prosecution.

<u>DISPOSITION HEARING:</u> A disposition hearing is conducted following the adjudication hearing to determine the most appropriate punishment or intervention for the juvenile. This hearing is comparable to a "sentencing hearing" in the adult criminal court. Simply stated, "disposition" refers to the process by which the juvenile court judge decides what to do with the juvenile.

<u>DIVERSION</u>: Diversion is a process by which formal court action (prosecution) is averted. The diversion process is an opportunity for youth to admit their misdeeds and to accept the consequences without going through a formal adjudication and disposition process. By statute, the county attorney has sole discretion to divert prosecution for juveniles accused of committing any incorrigible or delinquent offense.

INCORRIGIBLE YOUTH: Juveniles who commit offenses which would not be considered crimes if they were committed by adults are called status offenders (incorrigible youth). Typically, incorrigible youth are juveniles who refuse to obey the reasonable and proper directions of their parents or guardians. Juveniles who are habitually truant from school, run away from home, or violate curfew are considered to be incorrigible.

INTAKE: Intake occurs when a youth is referred to the juvenile probation department with a delinquent or incorrigible charge. Intake staff determine if a youth is eligible for diversion, per the county attorney's criteria, or whether the juvenile must be referred to the county attorney for possible prosecution. Intake officers meet with the juveniles and their parents, coordinate diversion consequences and issue reports to the court and county attorney.

<u>Juvenile Intensive Probation Supervision (JIPS)</u>: Arizona Revised Statutes (A.R.S. § 8-351) defines JIPS as "a program....of highly structured and closely supervised juvenile probation....which emphasizes surveillance, treatment, work, education and home detention." A primary purpose of JIPS is to reduce the commitments to the Arizona Department of Juvenile Corrections (ADJC) and other institutional or out-of-home placements. The statutes require that all juveniles adjudicated for a second felony offense must be placed on JIPS, committed to ADJC, or sent to adult court.

MANDATORY OFFENSES: The statutes mandate that certain serious, violent and chronic offenses, when committed by juveniles of a certain age, must be prosecuted in the adult criminal division of Superior Court. These "mandatory offenses" coincide with the crimes now enumerated in the State Constitution, as amended through the provisions of Proposition 102 and approved by Arizona voters at the 1996 general election.

<u>PAROLE</u>: This term refers only to those juveniles who have been committed to ADJC and are then placed on juvenile "parole" upon their release. Juvenile parole is normally considered to be "conditional liberty." Parole is an executive branch function.

PETITION: A "petition" is a legal document filed in the juvenile court alleging that a juvenile is a delinquent, incorrigible, or a dependent child and requesting that the court assume jurisdiction over the youth. The petition initiates the formal court hearing process of the juvenile court. The county attorney, who determines what charges to bring against the juvenile, prepares the delinquent or incorrigibility petition.

REFERRALS: Referrals can be made by police, parents, school officials, probation officers or other agencies or individuals requesting that the juvenile court assume jurisdiction over the juvenile's conduct. Referrals can be "paper referrals" issued as citations or police reports or "physical referrals" as in an actual arrest and custody by law enforcement. Juveniles may have multiple referrals during any given year or over an extended period of time between the ages of 8-17. Multiple referrals typically signal high risk, even when the referrals are for numerous incorrigible or relatively minor offenses.

STANDARD PROBATION: A program for the supervision of juveniles placed on probation by the court. These juveniles are under the care and control of the court and are supervised by probation officers.

TRANSFER HEARING: A transfer hearing is held when the county attorney requests that the juvenile court consider transferring its jurisdiction of the juvenile to the adult criminal division of Superior Court. The juvenile court judge may decide to waive or retain jurisdiction in such matters based on A.R.S. § 8-327, but must state on the official court record the reasons for the decision.