# Dropout Rate Report

2004-2005 Annual Dropout Rates

Arizona Public Schools Grades Seven Through Twelve



# Prepared by

Alphonse Damas, JR, Ph.D.

Research & Evaluation Section

Arizona Department of Education

Achieve@ade.az.gov

Tom Horne Superintendent of Public Instruction Arizona Department of Education

Publication Date: October 2005

# **Table of Contents**

| TABLE OF CONTENTS  | II  |
|--|-----|
| LIST OF TABLES   | III |
| LIST OF FIGURES  | IV  |
| LIST OF APPENDICES   | V   |
| EXECUTIVE SUMMARY  | 1   |
| Overview   | 2   |
| INTRODUCTION   | 4   |
| Dropout Data: Arizona's Reporting Requirement and Reporting Period     | 4   |
| Definitions  | 5   |
| Applying the Dropout Definition  | 6   |
| Transfer Documentation   | 6   |
| ANALYSIS   | 7   |
| RESULTS  | 7   |
| Enrollment Count, Dropout Count, Dropout Rate, and Status Unknown Rate | 7   |
| Dropout Rates by Withdrawal Type                                       | 8   |
| School-Year and Summer Dropouts  | 10  |
| Dropout Rate by Gender and Grade                                       | 11  |
| Dropout Rate by Race/Ethnicity and Grade                               | 12  |
| Comparing Race/Ethnicity Dropout Rate to Previous Years                | 14  |
| Dropout Rate by Ethnicity and Gender                                   | 14  |
| Dropout Rate by County   | 17  |
| Dropout Rate by District and School                                    | 17  |

# **List of Tables**

| ΓABLE 1: ARIZONA DROPOUT TRENDS BY GRADE: 1996-2005   | 3  |
|---|----|
| ΓABLE 2: 2004-2005 ENROLLMENT COUNT, DROPOUT COUNT, DROPOUT RATE, AND STATUS UNKNOWN RATE BY GRADE              | 8  |
| ГАВLE 3: 2004-2005 DROPOUT COUNT AND RATES BY GRADE AND WITHDRAWAL  | 9  |
| ΓABLE 4: 2004-2005 SCHOOL-YEAR AND SUMMER DROPOUTS AS A PERCENTAGE OF TOTAL DROPOUTS BY GRADE                   | 10 |
| TABLE 5: 2004-2005 ENROLLMENT COUNT, DROPOUT COUNT, AND DROPOUT RATE BY GENDER AND GRADE                        | 11 |
| TABLE 6: 2004-2005 ENROLLMENT COUNT, DROPOUT COUNT, AND DROPOUT RATE BY RACE/ETHNICITY AND GRADE                | 13 |
| ΓABLE 7: 2004-2005 ENROLLMENT COUNT AND DROPOUT RATE BY RACE/ETHNICITY, GENDER AND GRADE                        | 16 |
| ΓABLE 8: 2004-2005 DROPOUT RATE BY COUNTY   | 17 |
| FOR SCHOOLS INCLUDED IN STATE CALCULATIONS  | 18 |
| TABLE 10: 2004-2005 DISTRICT/SCHOOL DROPOUT RATES GRADES 7 THROUGH 8 FOR SCHOOLS INCLUDED IN STATE CALCULATIONS | 41 |

# **List of Figures**

| FIGURE 1: STATE LEVEL ETHNIC GROUP ENROLLMENT GRADES 7-12          | 2    |
|--|------|
| FIGURE 2: ARIZONA DROPOUT RATES BY GRADE FOR PREVIOUS REPORT YEARS | 3    |
| FIGURE 3: RECENT ANNUAL DROPOUT TRENDS BY ETHNIC GROUP             | . 14 |

# **List of Appendices**

| APPENDIX A: WHY ARE ARIZONA DROPOUT RATES NOT COMPARABLE TO THOS | E   |
|--|-----|
| FROM OTHER STATES?   | 68  |
| APPENDIX B: HIGH SCHOOL CROSS-REFERENCE                          | 772 |
| APPENDIX C: ELEMENTARY SCHOOL CROSS-REFERENCE                    | 87  |
| APPENDIX D: DROPOUT AND STATUS UNKNOWN RATE FORMULAE             | 85  |
| APEENDIX E: YEAR END ENROLLMENT CODE DESCRIPTIONS                | 105 |

#### **EXECUTIVE SUMMARY**

The annual calculation of dropout rates in the State of Arizona results from a cooperative effort among local school districts and charter schools, the Arizona Department of Education (ADE), the Arizona State Legislature, and the United States Department of Education (USDOE). Presently, the emphasis on education reform and school accountability mandates greater attention to performance measures, such as the dropout rate, which serve as key indicators of a school's success in maintaining its student population. In the fall of 2002, state accountability legislation required the ADE to assess school performance based on a set of measures, including the dropout rate.

Due to emphases placed on school accountability and stronger reporting requirements, schools have made improvements in their record keeping, and the ADE anticipates that improvements at the school level will continue to occur. Additionally, the ADE has been working diligently to continue to improve its online computer tracking system, termed the Student Accountability Information System (SAIS). SAIS is currently fully operational and because of its ability to verify Year End status codes, this methodology produces a more efficient and accurate student tracking system. Consequently, the plan is for present and future dropout rate data to be collected using SAIS<sup>1</sup>. Also, because schools and districts are currently required to submit student enrollment and transfer activities at several junctions during the school year, this requirement further allows SAIS to improve the accuracy of data significantly.

This study addresses dropout rates for individual schools, districts, counties, and the state categorized by grade, gender, and ethnicity. In addition, the data presented herein include cumulative student enrollment and dropout counts, as well as status unknown rates. Unlike previous years where data were collected through two methods (i.e., SAIS and the Year End Enrollment online application), this 2004-2005 study is based on data collected solely through SAIS. Because of this methodology, the reliability and accuracy of the numbers and percentages presented in the overview and results sections (i.e. enrollment, dropout rate) are appreciably increased and may not be comparable with previous dropout rate studies.

\* \* \* \* \* \* \* \* \* \* \* \* \* \*

For this study, dropout rates are reported for grades 7 through 12 and are based on a calendar year that runs from the first day of summer recess through the last day of school in the spring. A sum of a school's total entries over that time frame is used as the population figure against which a count of dropouts for that school is compared.

It is important to note that this particular study produces a "snapshot" of Arizona dropout activity, in that it provides information only on students who drop out and fail to return during one school year. Students who drop out during one academic year and return in a subsequent year to complete their high school education are not taken into account in this annual snapshot.

<sup>&</sup>lt;sup>1</sup> State enrollment counts, dropout calculations, and other related analyses will only include verified data as mentioned above.

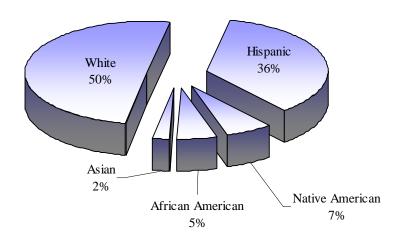
Arizona's *Graduation Rate Report*, however, is a longitudinal study that tracks graduate and dropout activity over a four and five-year period for a particular cohort of students.<sup>2</sup>

For purposes of this study, a **dropout** is defined as a student who was enrolled in a public school at any time during the school year, was not enrolled at the end of the school year *and* did not transfer to another school, graduate, or die.<sup>3</sup> **Summer dropouts** are defined as students who were enrolled at the end of the prior school year, failed to enroll at the beginning of the following school year, and did not transfer, graduate, or die during the summer. These students are counted as summer dropouts from the grades in which they were *expected* to enroll.

#### Overview<sup>^</sup>

An overview of the 2004-2005 school year shows White students had the highest 7-12 grade enrollment count for the state at 223,930, followed by Hispanic students (158,814). Asian students make up the smallest percentage of the student population with 10,351. (See Figure 1)

Figure 1: State Level Ethnic Group Enrollment Grades 7-12



According to information reported by local school districts and charter schools, the total statewide student enrollment for the 2004-2005 academic year was 444,611 students in grades 7 through 12, including students in ungraded high school classes. Of those students, 21,956 dropped out of school by the end of the academic year, resulting in a statewide dropout rate of 4.9%.

<sup>&</sup>lt;sup>2</sup> Some studies attempt to calculate a 4-year graduation or completion rate by multiplying the annual dropout rate by four and taking the inverse of the result as the graduation rate. This method is inaccurate to the extent that students return to school in future academic years and are not reflected in an annual dropout rate.

<sup>&</sup>lt;sup>3</sup> See Appendix D for dropout formula and explanation of codes used to identify dropouts.

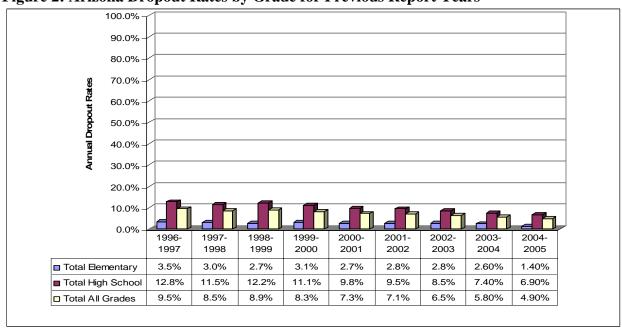
<sup>^</sup> These results may not be comparable to prior year's dropout rate studies as a majority of SAIS data were excluded from these calculations due to the inability to verify accuracy.

Statewide dropout rates by grade levels for academic years 1996-97 through 2004-2005 are shown in **Table 1** and **Figure 2**^.

Table 1: Arizona Dropout Trends by Grade: 1996-2005

| Grade/Category        | 1996-1997 | 1997-1998 | 1998-1999 | 1999-2000 | 2000-2001 | 2001-2002 | 2002-2003 | 2003-2004 | 2004-2005 |
|-----------------------|-----------|-----------|-----------|-----------|-----------|-----------|-----------|-----------|-----------|
| 7                     | 3.6%      | 2.9%      | 2.6%      | 3.0%      | 2.6%      | 3.0%      | 2.8%      | 2.7%      | 1.3%      |
| 8                     | 3.4%      | 3.1%      | 2.8%      | 3.2%      | 2.7%      | 2.7%      | 2.7%      | 2.6%      | 1.6%      |
| Total Elementary      | 3.5%      | 3.0%      | 2.7%      | 3.1%      | 2.7%      | 2.8%      | 2.8%      | 2.6%      | 1.4%      |
| 9                     | 13.5%     | 11.2%     | 11.2%     | 9.7%      | 9.2%      | 8.3%      | 7.0%      | 5.7%      | 4.3%      |
| 10                    | 12.0%     | 11.8%     | 11.7%     | 10.7%     | 8.6%      | 8.4%      | 7.4%      | 6.4%      | 5.8%      |
| 11                    | 11.2%     | 11.4%     | 11.3%     | 10.9%     | 9.3%      | 8.8%      | 8.0%      | 7.4%      | 7.1%      |
| 12                    | 10.9%     | 10.8%     | 11.1%     | 10.7%     | 9.5%      | 10.7%     | 9.9%      | 9.6%      | 10%       |
| Ungraded<br>Secondary | 35.2%     | 16.6%     | 28.9%     | 29.7%     | 28.8%     | 27.8%     | 31.2%     | 17.2%     | 20.2%     |
| Total High School     | 12.8%     | 11.5%     | 12.2%     | 11.1%     | 9.8%      | 9.5%      | 8.5%      | 7.4%      | 6.9%      |
| Total All Grades      | 9.5%      | 8.5%      | 8.9%      | 8.3%      | 7.3%      | 7.1%      | 6.5%      | 5.8%      | 4.9%      |

Figure 2: Arizona Dropout Rates by Grade for Previous Report Years



<sup>^</sup> These results may not be comparable to prior year's dropout rate studies as a majority of SAIS data were excluded from these calculations due to the inability to verify accuracy.

#### INTRODUCTION

The annual calculation of dropout rates in the State of Arizona results from a cooperative effort among local school districts and charter schools, the Arizona Department of Education (ADE), the Arizona State Legislature, and the United States Department of Education (USDOE). Presently, the emphasis on education reform and school accountability mandates greater attention to performance measures, such as the dropout rate, which serve as key indicators of a school's success in maintaining its student population. In the fall of 2002, state accountability legislation required the ADE to assess school performance based on a set of measures, including the dropout rate.

Due to emphases placed on school accountability and stronger reporting requirements, schools have made improvements in their record keeping, and the ADE anticipates that improvements at the school level will continue to occur. Additionally, the ADE has been working diligently to continue to improve its online computer tracking system, termed the Student Accountability Information System (SAIS). SAIS is currently fully operational and because of its ability to verify Year End status codes, this methodology produces a more efficient and accurate student tracking system. Consequently, the plan is for present and future dropout rate data to be collected using SAIS<sup>4</sup>. Also, because schools and districts are currently required to submit student enrollment and transfer activities at several junctions during the school year, this requirement further allows SAIS to improve the accuracy of the collection data process significantly.

This study addresses dropout rates for individual schools, districts, counties, and the state categorized by grade, gender, and ethnicity. In addition, the data presented herein include cumulative student enrollment and dropout counts, as well as status unknown rates. Unlike previous years where data were collected through two methods (i.e., SAIS and the Year End Enrollment online application), this 2004-2005 study is based on data collected solely through SAIS. Because of this methodology, the reliability and accuracy of the numbers and percentages presented in the overview and results sections (i.e. enrollment, dropout rate) are appreciably increased and may not be comparable with previous dropout rate studies.

#### Dropout Data: Arizona's Reporting Requirement and Reporting Period

All Arizona public school districts and charter schools teaching students in grades 7 through 12 are required to submit dropout data annually. The dropout rate study measures the proportion of students who drop out of school during a twelve-month period, which begins the first day of summer recess and ends the last day of school. Dropout data collected in Arizona do not coincide with current federal dropout data definitions used by the USDOE. Thus, Arizona statistics *are not comparable* to dropout statistics from other states using the USDOE standards.<sup>5</sup>

<sup>&</sup>lt;sup>4</sup> State enrollment counts, dropout calculations, and other related analyses will only include verified data as mentioned above.

<sup>&</sup>lt;sup>5</sup> See Appendix A for a discussion of why Arizona's dropout rate is not comparable to the USDOE definition and definitions used by other states.

## **Definitions**<sup>6</sup>

**Enrollment** is defined as the total count of students who were enrolled on the last day of school the previous school year, or at any time during the following school year, and used as the population figure against which dropouts are subsequently compared. Moreover, it is seen as a roster that changes continually (even during the summer months) as students enroll, transfer to other schools, dropout, or graduate. Schools are responsible for monitoring and reporting their enrollment from the end of the prior school year to the last day of the reported school year. Students who are promoted from elementary feeder schools become the reporting responsibility of the schools in which they are *expected* to enroll.<sup>7</sup>

An unduplicated enrollment count is used to calculate dropout rates more precisely at different levels of analysis. For example, a student who attends High School A in District X has the potential to be a dropout from that school and is counted as one student served at High School A. If that student transfers midyear to High School B, within the same district, the student now gains the potential of being counted as a dropout at that school and is counted as a student served at High School B. However, at the district level, the student should count as only one student served by District X in calculating the district dropout rate. The means of ensuring an unduplicated student count at each level have been built into the enrollment codes used by schools and districts statewide.

*Ungraded secondary* includes students who are assigned to classes or programs without a standard grade designation.

**Dropouts** are defined as students who were enrolled in school at any time during the school year but were not enrolled at the end of the school year and did not transfer, graduate, or die.

**Summer dropouts** are defined as students who were enrolled at the end of the prior school year but failed to enroll at the beginning of the following school year and did not transfer, graduate, or die. These students are counted as summer dropouts from the grades in which they were *expected* to enroll.

Withdrawal type represents the unique withdrawal classifications used by school districts and charter schools to provide insight into some of the conditions associated with student dropouts. These specific codes differentiate the known dropouts (i.e., students who deliberately drop out of school, are expelled and fail to return, or leave school due to illness and do not continue their education during the academic year) from the students whose status is unknown. It is important to distinguish between a known dropout and a student whose status is unknown because each situation has a different policy implication necessary to reduce the dropout rate.

**Dropout rate** is defined as the ratio of dropouts to the total enrollment, expressed as a percentage. The number of dropouts in any particular district, grade, gender, or racial/ethnic category is compared to the total enrollment in the same subgroup.

<sup>6</sup> See Appendix D for descriptions of codes and formulae used in this report.

<sup>&</sup>lt;sup>7</sup> In certain situations, students who are promoted from the highest grade a school offers are not *expected* to enroll in a particular school the following year. In these cases, some summer activity is not captured.

Status unknown rate is defined as the ratio of status unknown students to the total enrollment, expressed as a percentage. A student is coded as status unknown by a school district after accruing 10 consecutive days of unexcused absences or when the student's academic status or location is unknown to the district. Status unknown students are reported as a subset of the dropout population: each student whose status is unknown is considered a dropout, while not all dropouts are coded as status unknown.

#### **Applying the Dropout Definition**

In general, a student is not counted as a dropout if there is documented evidence of transfer to another school. Some examples of applying the dropout definition to determine a student's status are given below.

The following students are **not** counted as dropouts:

- Students who leave school but return before the end of the same school year
- ◆ Students who are remanded to the Arizona Department of Juvenile Corrections (ADJC)
- Students who transfer to home-taught programs approved by county superintendents
- ♦ Students enrolled in alternative education programs, if the programs are either administered by the school district or approved by the district as full-time secondary education programs
- ◆ Students who do not return to school because they completed graduation requirements during the summer or at mid-year
- ♦ Students who leave school at age 22 and/or receive a completion credential, such as a certificate of attendance

The following students *are* counted as dropouts:

- ♦ Students who leave school because they move out of the area and who are not known to be enrolled in other schools, i.e. status unknown students
- Students transferring to adult education programs in schools with courses of study not meeting standard graduation requirements (e.g., GED preparatory classes, vocational certificate programs, technical schools), regardless of whether they earn GED certificates
- ◆ Students who leave school and take correspondence courses, unless they earn and transfer sufficient course credits to satisfy the graduation requirements of the schools in which they are enrolled before the end of the same school year

#### **Transfer Documentation**

School records must indicate the withdrawal status of each student who leaves the school. Documentation of a student transfer to another school consists of either (1) a request from another school for a transfer of the student's records or (2) information from a responsible adult that the student is enrolled elsewhere.

Withdrawal codes used for students may change throughout the year as additional information becomes available. For example, a student whose status is unknown at the time of withdrawal is assigned a particular withdrawal code, but if a request is later received from another school for the student's records, the withdrawal code then would be changed to indicate a transfer to another school. The withdrawal status stated for students on each school's Year-End Enrollment Report reflects current knowledge at the time the report was filed.

#### **ANALYSIS**

Year-End Enrollment reports are required by each Arizona school district or charter school that teaches students in grades 7 through 12 or in ungraded high school classes<sup>8</sup>. Throughout this report, the reader should note whether the population in each analysis refers to a single grade, the elementary grades (7 and 8), the high school grades (9 through 12 and ungraded secondary) or all grades (7 through 12 and ungraded secondary).

The enrollment count at each level represents an unduplicated count of every student enrolled for any length of time during the twelve-month reporting period. For example, a student who attended three different schools in the same district during a specific school year would be counted in enrollment at each school of attendance. However, that student would have been counted only once at the district, county and state levels. It is important to note that, due to reporting deadlines, information pertaining to students may be ascertained after dropout data are submitted to the ADE which may update school data. Subsequently, current school and district data may not match the data reported herein.

#### RESULTS

# Enrollment Count, Dropout Count, Dropout Rate, and Status Unknown Rate<sup>^</sup>

The total student enrollment for academic year 2004-2005 was 444,611 students in grades 7 through 12, including students in ungraded high school classes. The total number of dropouts was 21,956, representing a statewide dropout rate of 4.9 percent.

Table 2 provides descriptive measures of dropout rates for individual grades and combined grades in the categories of elementary, high school, ungraded secondary, and all grades. Also provided are enrollment counts, dropout counts, dropout rates, and status unknown rates for individual and combined grades. The dropout rate was calculated by dividing the total number of students coded as dropouts by the total enrollment figure. The status unknown rate was calculated by dividing the total number of students coded as status unknown into the total enrollment figure.

<sup>&</sup>lt;sup>8</sup> The reader should note that, for schools that enrolled students last year but are not listed in Table 9 or 10, no data was submitted by the district or charter school.

<sup>^</sup> These results may not be comparable to prior year's dropout rate studies since the data used were collected solely from SAIS.

Table 2: 2004-2005 Enrollment Count, Dropout Count, Dropout Rate, and Status Unknown Rate by Grade

| Grade/Category          | Enrollmen<br>t | Number<br>of<br>Dropouts | Dropou<br>t Rate | Status<br>Unknown Rate |
|-------------------------|----------------|--------------------------|------------------|------------------------|
| 7                       | 79,235         | 1,000                    | 1.3%             | 0.9%                   |
| 8                       | 78,266         | 1,262                    | 1.6%             | 1.1%                   |
| <b>Total Elementary</b> | 157,501        | 2,262                    | 1.4%             | 1.0%                   |
| 9                       | 80,681         | 3,469                    | 4.3%             | 2.9%                   |
| 10                      | 72,301         | 4,226                    | 5.8%             | 3.7%                   |
| 11                      | 64,196         | 4,575                    | 7.1%             | 4.6%                   |
| 12                      | 65,516         | 6,533                    | 10%              | 6.7%                   |
| Ungraded Secondary      | 4,416          | 891                      | 20.2%            | 14.1%                  |
| Total High School       | 287,110        | 19,694                   | 6.9%             | 4.5%                   |
| Total All Grades        | 444,611        | 21,956                   | 4.9%             | 3.3%                   |

# **Dropout Rates by Withdrawal Type^**

Table 3 shows the proportion of dropouts attributed to each type of withdrawal by grade. Each withdrawal type represents a specific classification through which school districts and charter schools provide insight into some of the conditions associated with student dropouts. Each classification is unique and requires a different course of action to reduce the dropout rate.

<sup>^</sup> These results may not be comparable to prior year's dropout rate studies since the data used were collected solely from SAIS.

<sup>^^</sup> Missing data is defined as any student whose class or program assignment and End of the Year status were unspecified.

Table 3: 2004-2005 Dropout Count and Rates by Grade and Withdrawal Type^

|                         |         |      |          |       | Status  |       | Droppe |       |       |      | Vocation  |      |        |
|-------------------------|---------|------|----------|-------|---------|-------|--------|-------|-------|------|-----------|------|--------|
| Grade/Category          | Illness | %    | Expelled | %     | Unknown | %     | d Out  | %     | GED   | %    | al School | %    | Total  |
| 7                       | 19      | 1.9% | 290      | 29%   | 687     | 68.7% | 4      | 0.4%  | 0     | 0%   | 0         | 0%   | 1,000  |
| 8                       | 19      | 1.5% | 352      | 27.9% | 878     | 69.6% | 13     | 1%    | 0     | 0%   | 0         | 0%   | 1,262  |
| <b>Total Elementary</b> | 38      | 1.7% | 642      | 28.4% | 1,565   | 69.2% | 17     | 0.8%  | 0     | 0%   | 0         | 0%   | 2,262  |
| 9                       | 76      | 2.2% | 377      | 10.9% | 2,312   | 66.6% | 536    | 15.5% | 160   | 0.2% | 8         | 0.2% | 3,469  |
| 10                      | 98      | 2.3% | 329      | 7.8%  | 2,669   | 63.2% | 755    | 17.9% | 347   | 0.5% | 28        | 0.7% | 4,226  |
| 11                      | 100     | 2.2% | 248      | 5.4%  | 2,963   | 64.85 | 666    | 14.6% | 581   | 0.9% | 17        | 0.4% | 4,575  |
| 12                      | 152     | 2.3% | 218      | 3.35  | 4,394   | 67.35 | 1,037  | 15.95 | 707   | 1.1% | 25        | 0.4% | 6,533  |
| Ungraded Secondary      | 40      | 4.5% | 67       | 7.55  | 624     | 70%   | 21     | 2.4%  | 139   | 3.1% | 0         | 0%   | 891    |
| Total High School       | 466     | 2.4% | 1,239    | 6.3%  | 12,962  | 65.8% | 3,015  | 15.3% | 1,934 | 0.7% | 78        | 0.4% | 19,694 |
| <b>Total All Grades</b> | 504     | 2.3% | 1,881    | 8.6%  | 14,527  | 66.25 | 3,032  | 13.8% | 1,934 | 0.4% | 78        | 0.4% | 21,956 |

\_

<sup>^</sup> These results may not be comparable to prior year's dropout rate studies since the data used were collected solely from SAIS.

The percent of dropouts who "dropped out" is more than nineteen times as high in grades 9-12 than it is in grades 7 and 8 (0.8% versus 15.3%). Furthermore, the percent of dropouts who are expelled is more than four times as high in grades 7 and 8 than it is in grades 9-12. Further study into the reasons why there is such a high rate of expelled students in these grades is necessary. In addition, the vast majority (more than 66%) of dropouts in these elementary grades falls into the category of status unknown. Many of these students have likely moved and enrolled in other schools to continue their education, but are included in the dropout rate because the subsequent enrollment could not be tracked. This situation may greatly elevate the dropout rate. With the implementation of SAIS, it is hopeful the number of status unknowns will continue to decrease substantially as student tracking becomes more precise.

## School-Year and Summer Dropouts<sup>^</sup>

Dropout data submitted by schools must indicate whether students left during the school year or during the summer. The total numbers of school year dropouts, summer dropouts and the subsequent dropout rates are provided in Table 4.

Table 4: 2004-2005 School-Year and Summer Dropouts as a Percentage of Total Dropouts by Grade

|                    | School Year     |       | Summer          |     |        |
|--------------------|-----------------|-------|-----------------|-----|--------|
| Grade/Category     | <b>Dropouts</b> | %     | <b>Dropouts</b> | %   | Total  |
| 7                  | 1,000           | 1.3%  | n/a             | n/a | 1,000  |
| 8                  | 1,262           | 1.6%  | n/a             | n/a | 1,262  |
| Total Elementary   | 2,262           | 1.4%  | n/a             | n/a | 2,262  |
| 9                  | 3,469           | 4.3%  | n/a             | n/a | 3,469  |
| 10                 | 4,226           | 5.8%  | n/a             | n/a | 4,226  |
| 11                 | 4,575           | 7.1%  | n/a             | n/a | 4,575  |
| 12                 | 6,533           | 10%   | n/a             | n/a | 6,533  |
| Ungraded Secondary | 891             | 20.2% | n/a             | n/a | 891    |
| Total High School  | 19,694          | 6.9%  | n/a             | n/a | 19,694 |
| Total All Grades   | 21,956          | 4.9%  | n/a             | n/a | 21,956 |

n/a= data not available at the time of publication.

^ These results may not be comparable to prior year's dropout rate studies since the data used were collected solely from SAIS.

#### Dropout Rate by Gender and Grade<sup>^</sup>

The enrollment count, dropout count, and dropout rate by gender and grade are provided in Table 5. The dropout rate for females and males was calculated by dividing the total number of enrolled into the total number of students dropouts. For example, in the 2004-2005 academic year, 146,478 male students, in grades 9-12, entered Arizona's public high schools over the course of the year. Of that number, 11,221 high school males were coded as dropouts by local school districts. The total number of high school male enrolled was then divided into the total high school male dropouts, resulting in a 7.7% dropout rate for male high school students.

Table 5: 2004-2005 Enrollment Count, Dropout Count, and Dropout Rate by Gender and Grade

| Grade/Category          | Total<br>Female<br>Enrollmen<br>t | Female<br>Drops | Female<br>Dropout<br>Rate | Total Male<br>Enrollmen<br>t | Male<br>Drops | Male<br>Dropout<br>Rate |
|-------------------------|-----------------------------------|-----------------|---------------------------|------------------------------|---------------|-------------------------|
| 7                       | 38,650                            | 393             | 1%                        | 40,585                       | 607           | 1.5%                    |
| 8                       | 38,103                            | 503             | 1.3%                      | 40,163                       | 759           | 1.9%                    |
| Total<br>Elementary     | 76,753                            | 896             | 1.2%                      | 80,748                       | 1,366         | 1.7%                    |
| 9                       | 39,374                            | 1,498           | 3.8%                      | 41,307                       | 1,971         | 4.8%                    |
| 10                      | 35,390                            | 1,840           | 5.2%                      | 36,911                       | 2,386         | 6.5%                    |
| 11                      | 31,900                            | 2,070           | 6.5%                      | 32,296                       | 2,505         | 7.8%                    |
| 12                      | 31,907                            | 2,658           | 8.3%                      | 33,609                       | 3,875         | 11.5%                   |
| Ungraded Secondary      | 2,061                             | 407             | 19.7%                     | 2,355                        | 484           | 20.6%                   |
| Total High<br>School    | 140,632                           | 8,473           | 6%                        | 146,478                      | 11,221        | 7.7%                    |
| <b>Total All Grades</b> | 217,385                           | 9,369           | 4.3%                      | 227,226                      | 12,587        | 5.5%                    |

<sup>^</sup> These results may not be comparable to prior year's dropout rate studies since the data used were collected solely

<sup>^^</sup> Missing data is defined as any student whose class or program assignment and End of the Year status were unspecified.

Arizona Department of Education Annual Dropout Rate Study: 2004-2005

# Dropout Rate by Race/Ethnicity and Grade<sup>^</sup>

The enrollment count, dropout count, and dropout rate are each shown by race/ethnicity and by grade in Table 6. Dropout rates are calculated by dividing each group's total enrollment into the dropout count for each individual racial/ethnic group. For example, in the 2004-2005 academic year, 147,611 White students were enrolled in Arizona's public high schools. Of that number, 6,738 White high school students were reported as dropouts by local school districts, resulting in a 4.6% dropout rate for White high school students.

<sup>^</sup> These results may not be comparable to prior year's dropout rate studies since the data used were collected solely from SAIS.

<sup>^^</sup> Missing data is defined as any student whose class or program assignment and End of the Year status were unspecified.

Table 6: 2004-2005 Enrollment Count, Dropout Count, and Dropout Rate by Race/Ethnicity and Grade^

|                       |          | White |       |          | Hispanic |       | Nati     | ve Ameri | can   | Afri     | can Ameri | can   |
|-----------------------|----------|-------|-------|----------|----------|-------|----------|----------|-------|----------|-----------|-------|
|                       |          |       | Rate  |          |          |       |          | Drop     |       | Enrolled | Drops     | Rate  |
| Grade/Category        | Enrolled | Drops |       | Enrolled | Drops    | Rate  | Enrolled | S        | Rate  |          |           |       |
| 7                     | 37,922   | 306   | 0.8%  | 30,727   | 478      | 1.6%  | 4,883    | 137      | 2.8%  | 4,042    | 68        | 1.7%  |
| 8                     | 38,397   | 399   | 1%    | 29,190   | 654      | 2.2%  | 4,945    | 136      | 2.8%  | 3,989    | 60        | 1.5%  |
| Total Elementary      | 76,319   | 705   | 0.9%  | 59,917   | 1,132    | 1.9%  | 9,828    | 273      | 2.8%  | 8,031    | 128       | 1.6%  |
| 9                     | 39,493   | 981   | 2.5%  | 29,444   | 1,849    | 6.3%  | 5,855    | 432      | 7.4%  | 4,135    | 191       | 4.6%  |
| 10                    | 37,325   | 1,411 | 3.8%  | 24,664   | 2,210    | 9%    | 4,962    | 332      | 6.7%  | 3,594    | 234       | 6.5%  |
| 11                    | 34,444   | 1,742 | 5.1%  | 20,886   | 2,278    | 10.9% | 3,982    | 287      | 7.2%  | 3,142    | 229       | 7.3%  |
| 12                    | 34,388   | 2,233 | 6.5%  | 22,108   | 3,381    | 15.3% | 4,144    | 441      | 10.6% | 3,247    | 404       | 12.4% |
| Ungraded<br>Secondary | 1,961    | 371   | 18.9% | 1,795    | 418      | 23.3% | 303      | 48       | 15.8% | 293      | 46        | 15.7% |
| Total High School     | 147,611  | 6,738 | 4.6%  | 98,897   | 10,136   | 10.2% | 19,246   | 1,540    | 8%    | 14,411   | 1,104     | 7.7%  |
| Total All Grades      | 223,930  | 7,443 | 3.3%  | 158,814  | 11,268   | 7.1%  | 29,074   | 1,813    | 6.2%  | 22,442   | 1,232     | 5.5%  |

Table 6 (Cont'd):

|                    |          | Asian |       |
|--------------------|----------|-------|-------|
| Grade/Category     | Enrolled | Drops | Rate  |
| 7                  | 1,661    | 11    | 0.7%  |
| 8                  | 1,745    | 13    | 0.7%  |
| Total Elementary   | 3,406    | 24    | 0.7%  |
| 9                  | 1,754    | 16    | 0.9%  |
| 10                 | 1,756    | 39    | 2.2%  |
| 11                 | 1,742    | 39    | 2.2%  |
| 12                 | 1,629    | 74    | 4.5%  |
| Ungraded Secondary | 64       | 8     | 12.5% |
| Total High School  | 6,945    | 176   | 2.5%  |
| Total All Grades   | 10,351   | 200   | 1.9%  |

<sup>^</sup> These results may not be comparable to prior year's dropout rate studies since the data used were collected solely from SAIS.

African American, Hispanic and Native American students continue to drop out at higher rates than White and Asian students. Hispanic students displayed the highest dropout rate at 7.1%, including a 10.2% dropout rate at the high school level. Asians maintained the lowest dropout rate at 1.9%.

## Comparing Race/Ethnicity Dropout Rate to Previous Years<sup>^</sup>

Figure 3 compares ethnic dropout rates for the previous five academic years. According to the data shown here, the dropout rates for all ethnic groups in grades 7-12 have decreased from one year ago. Native American students displayed the largest decrease at 3.8%.

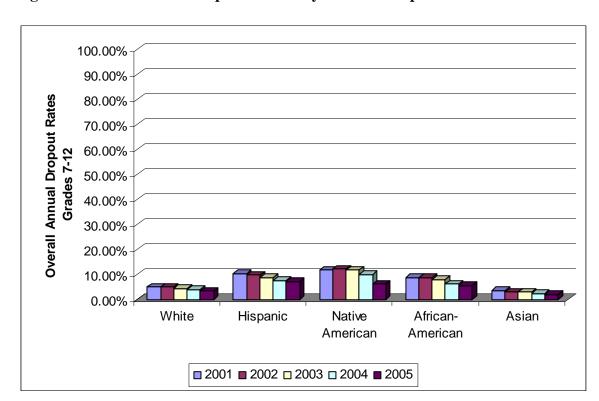


Figure 3: Recent Annual Dropout Trends by Ethnic Group

<sup>^</sup> These results may not be comparable to prior year's dropout rate studies since the data used were collected solely from SAIS.

## Dropout Rate by Ethnicity, Gender and Grade<sup>^</sup>

Table 7 shows a breakdown of the total ethnic enrollment and dropout rates by grade and gender. Consistent with Table 5, male enrollment and dropout rates exceed those of female students in the majority of racial summary categories. The largest gender difference is seen in the Hispanic student population: 7.9% for males and 6.3% for females, a difference of 1.6%. Smaller differences are seen at the elementary level; the gender disparities seem to widen as the students enter and progress through high school.

<sup>^</sup> These results may not be comparable to prior year's dropout rate studies since the data used were collected solely from SAIS.

<sup>^^</sup> Missing data is defined as any student whose class or program assignment and End of the Year status were unspecified.

Table 7: 2004-2005 Enrollment Count and Dropout Rate by Race/Ethnicity, Gender and Grade^

|                       |        | Whi       | te    | Hispa     | nic   | Native An |       | African A | merican | Asia      | an    |
|-----------------------|--------|-----------|-------|-----------|-------|-----------|-------|-----------|---------|-----------|-------|
| Grade/Categor         |        | Enrollmen |       | Enrollmen |       | Enrollmen |       | Enrollmen |         | Enrollmen |       |
| <b>y</b>              | Gender | t         | Rate  | t         | Rate  | t         | Rate  | t         | Rate    | t         | Rate  |
| 7                     | Male   | 19,529    | 1%    | 15,704    | 1.8%  | 2,491     | 3.5%  | 2,021     | 2%      | 840       | 0.5%  |
|                       | Female | 18,393    | 0.6%  | 15,023    | 1.3%  | 2,392     | 2%    | 2,021     | 1.3%    | 821       | 0.9%  |
| 8                     | Male   | 19,795    | 1.2%  | 14,959    | 2.7%  | 2,501     | 2.9%  | 2,030     | 1.9%    | 878       | 0.9%  |
|                       | Female | 18,602    | 0.9%  | 14,231    | 1.8%  | 2,444     | 2.6%  | 1,959     | 1.1%    | 867       | 0.6%  |
| Total                 | Male   | 39,324    | 1.1%  | 30,663    | 2.2%  | 4,992     | 3.2%  | 4,051     | 2%      | 1,718     | 0.7%  |
| Elementary            | Female | 36,995    | 0.7%  | 29,254    | 1.5%  | 4,836     | 2.3%  | 3,980     | 1.2%    | 1,688     | 0.7%  |
| 9                     | Male   | 20,298    | 2.9%  | 15,011    | 6.8%  | 2,948     | 8.3%  | 2,151     | 5.5%    | 899       | 0.9%  |
|                       | Female | 19,195    | 2.1%  | 14,433    | 5.8%  | 2,907     | 6.5%  | 1,984     | 3.6%    | 855       | 0.9%  |
| 10                    | Male   | 19,150    | 4.1%  | 12,614    | 9.9%  | 2,461     | 7.6%  | 1,801     | 7.7%    | 885       | 2.1%  |
|                       | Female | 18,175    | 3.4%  | 12,050    | 8%    | 2,501     | 5.8%  | 1,793     | 5.4%    | 871       | 2.3%  |
| 11                    | Male   | 17,498    | 5.7%  | 10,370    | 11.5% | 1,954     | 7.6%  | 1,601     | 8.6%    | 873       | 2.4%  |
|                       | Female | 16,946    | 4.3%  | 10,516    | 10.3% | 2,028     | 6.9%  | 1,541     | 5.9%    | 869       | 2.1%  |
| 12                    | Male   | 17,656    | 7.7%  | 11,336    | 17.6% | 2,022     | 11.3% | 1,747     | 14%     | 848       | 6%    |
|                       | Female | 16,732    | 5.3%  | 10,772    | 12.8% | 2,122     | 10%   | 1,500     | 10.6%   | 781       | 2.9%  |
| Ungraded<br>Secondary | Male   | 1,088     | 18.9% | 907       | 23.9% | 150       | 16.7% | 172       | 17.4%   | 38        | 15.8% |
|                       | Female | 873       | 18.9% | 888       | 22.6% | 153       | 15%   | 121       | 13.2%   | 26        | 7.7%  |
| Total High            | Male   | 75,690    | 5.2%  | 50,238    | 11.3% | 9,535     | 8.7%  | 7,472     | 9%      | 3,543     | 3%    |
| School                | Female | 71,921    | 3.9%  | 48,659    | 9.2%  | 9,711     | 7.3%  | 6,939     | 6.3%    | 3,402     | 2.1%  |
| Total All             | Male   | 115,014   | 3.8%  | 80,901    | 7.9%  | 14,527    | 6.8%  | 11,523    | 6.5%    | 5,261     | 2.2%  |
| Grades                | Female | 108,916   | 2.8%  | 77,913    | 6.3%  | 14,547    | 5.6%  | 10,919    | 4.4%    | 5,090     | 1.6%  |

<sup>^</sup> These results may not be comparable to prior year's dropout rate studies since the data used were collected solely from SAIS.

<sup>^^</sup> Missing data is defined as any student whose class or program assignment and End of the Year status were unspecified.

## **Dropout Rate by County**^

School district data were aggregated to calculate enrollment counts, dropout counts, and dropout rates by county and grade. Table 8 provides dropout rates by county and state.

Table 8: 2004-2005 Dropout Rates by County

|                          |          |           | Grades 7-8 |              |                     |
|--------------------------|----------|-----------|------------|--------------|---------------------|
|                          | Students | Number of | Dropout    | Grades 9-12  | Overall             |
| County                   | Enrolled | Dropouts  | Rate       | Dropout Rate | <b>Dropout Rate</b> |
| Apache                   | 4,232    | 248       | 2.5%       | 11%          | 5.9%                |
| AZ Dept of Juvenile Corr | 257      | 48        | n/a        | 18.7%        | 18.7%               |
| Cochise                  | 9,892    | 366       | 1.3%       | 4.9%         | 3.7%                |
| Coconino                 | 10,058   | 484       | 1%         | 6.6%         | 4.8%                |
| Gila                     | 3,781    | 306       | 3.9%       | 10.6%        | 8.1%                |
| Graham                   | 2,845    | 142       | 2.3%       | 6.4%         | 5%                  |
| Greenlee                 | 620      | 8         | 0%         | 2.1%         | 1.3%                |
| La Paz                   | 1,312    | 87        | 3.4%       | 8.3%         | 6.6%                |
| Maricopa                 | 270,758  | 12,450    | 1.2%       | 6.5%         | 4.6%                |
| Mohave                   | 12,656   | 968       | 3%         | 10.3%        | 7.6%                |
| Navajo                   | 14,482   | 493       | 2.5%       | 3.7%         | 3.4%                |
| Pima                     | 67,035   | 4,006     | 1.8%       | 8.2%         | 6%                  |
| Pinal                    | 13,202   | 730       | 2.6%       | 7.5%         | 5.5%                |
| Santa Cruz               | 4,815    | 233       | 1%         | 6.9%         | 4.8%                |
| Yavapai                  | 12,458   | 654       | 0.8%       | 7.7%         | 5.2%                |
| Yuma                     | 16,208   | 733       | 1.3%       | 6.4%         | 4.5%                |
| Arizona                  | 444,611  | 21,956    | 1.4%       | 6.9%         | 4.9%                |

n/a= data not available at the time of publication.

Dropout Rate by District and School for Schools/Districts Included in State Calculations

School districts are identified based on the grade range in which they provide instruction. *Unified* districts typically offer instruction in all grades, kindergarten through grade 12. *Elementary* districts offer instruction from kindergarten through grade 8. *Union high school* districts offer instruction in grades 9 though 12. *Accommodation* districts and *special programs* serve students with academic needs that cannot be accommodated within an existing type of district. Because of the various district types, aggregated school district data cannot be used for comparison purposes. For example, unified districts should not be compared to elementary school districts or union high school districts. However, data contained in Table 9 and Table 10

^ These results may not be comparable to prior year's dropout rate studies since the data used were collected solely from SAIS.

have been disaggregated (i.e. data from elementary and secondary schools have been separated) so that accurate comparisons of disparate districts may be made within each table. Charter schools are designated with a "C" character. All schools and districts are shown with the unique entity code assigned by the ADE.

Table 9 contains the alphabetical listing of districts and schools that provide instruction in grades 9-12, dropout and status unknown rates for districts and schools and were included in the state analyses.

Please note the sum of school enrollment may be greater than the district enrollment because the school level dropout rate formula takes into consideration student migration between schools in the same district. Also, in accordance with the Family Educational Rights and Privacy Act of 1974, data pertaining to fewer then ten students have been replaced with an asterisk (\*) to protect student privacy.

Table 9: 2004-2005 District/School Dropout Rates Grades 9 through 12 included in State Calculations

| District     | School                          | High<br>School<br>Enrollment | Dropout<br>Rate | Status<br>Unknown<br>Rate |
|--------------|---------------------------------|------------------------------|-----------------|---------------------------|
| AIBT Non-    | Profit Charter (79053)          | 393                          | 56.2            | 51.9                      |
| $\mathbf{C}$ | RCB High School - Phoen (79123) | 393                          | 56.2            | 51.9                      |
| AIBT Non-    | Profit Charter (79435)          | 110                          | 51.8            | 35.5                      |
| $\mathbf{C}$ | RCB High School - Mesa (79436)  | 110                          | 51.8            | 35.5                      |
| AZ Dept of   | Juvenile Corr (8326)            | 298                          | 18.1            | 10.1                      |
|              | ADJC-Southwest Regional (10897) | 44                           | 11.4            | 11.4                      |
|              | ADJC-Adobe Mountain (8327)      | 85                           | 23.5            | 23.5                      |
|              | ADJC-Black Canyon Schoo (8329)  | 65                           | 23.1            | 3.1                       |
|              | The RAC Center (8330)           | 68                           | 4.4             | 2.9                       |
|              | ADJC-Catalina Mountain (8331)   | 36                           | 30.6            | 2.8                       |
| Academic a   | and Personal Ex (81183)         | 116                          | 45.7            | 38.8                      |
| C            | Academic & Personal Exc (81184) | 116                          | 45.7            | 38.8                      |
| Academy o    | f Building Indu (85540)         | 75                           | 18.7            | 16                        |
| C            | Academy of Building Ind (85541) | 75                           | 18.7            | 16                        |
| Academy o    | f Hope, The (79075)             | 18                           | 0               | n/a                       |
| C            | Academy of Hope (79101)         | 18                           | 0               | 0                         |
| Academy o    | f Math and Scie (79961)         | 43                           | 4.7             | n/a                       |
| C            | Academy of Math and Sci (79094) | 43                           | 4.7             | 0                         |
| Academy o    | f Tucson, Inc. (78897)          | 169                          | 0.6             | 0.6                       |
| C            | Academy of Tucson High (78898)  | 169                          | 0.6             | 0.6                       |
| Academy w    | vith Community P (79213)        | 205                          | 15.6            | 11.7                      |
| $\mathbf{C}$ | Academy with Community (10795)  | 205                          | 15.6            | 11.7                      |
| Accelerated  | d Learning Cen (4297)           | 356                          | 11.8            | 4.5                       |

| <b>District</b> School            | High<br>School<br>Enrollment | Dropout<br>Rate | Status<br>Unknown<br>Rate |
|-----------------------------------|------------------------------|-----------------|---------------------------|
| C Accelerated Learning Ce (5462)  | 356                          | 11.8            | 4.5                       |
| Accelerated Learning Lab (6364)   | 9                            | n/a             | n/a                       |
| C Accelerated Learning La (5891)  | 9                            | n/a             | n/a                       |
| Agua Fria Union High Sch (4289)   | 3022                         | 3.6             | 2.9                       |
| Agua Fria High School (5454)      | 1373                         | 5.4             | 4.6                       |
| Millennium High School (78926)    | 1021                         | 2               | 1.3                       |
| Desert Edge High School (79799)   | 628                          | 2.4             | 1.8                       |
| Air Academy Charter High (79567)  | 294                          | 44.6            | 43.2                      |
| C John Glenn Academy (79568)      | 294                          | 44.6            | 43.2                      |
| Air Academy Charter High (79977)  | 192                          | 57.8            | 57.3                      |
| C Thomas Jefferson High S (79978) | 192                          | 57.8            | 57.3                      |
| Ajo Unified District (4409)       | 162                          | 11.7            | 6.8                       |
| Ajo High School (6292)            | 162                          | 11.7            | 6.8                       |
| Allsport Enterprises, In (81031)  | 15                           | 0               | n/a                       |
| C Allsports Academy (79681)       | 15                           | 0               | 0                         |
| Alta Vista Public Charte (80995)  | 524                          | 16.4            | 8.6                       |
| C Alta Vista Charter High (80996) | 524                          | 16.4            | 8.6                       |
| American Heritage Academ (6365)   | 70                           | 4.3             | n/a                       |
| C American Heritage Acade (6366)  | 70                           | 4.3             | 0                         |
| Amphitheater Unified Dis (4406)   | 5165                         | 4               | 2.2                       |
| Rillito Center (5803)             | 28                           | 7.1             | 0                         |
| Canyon Del Oro High Sch (5808)    | 1743                         | 2.9             | 1.6                       |
| Amphitheater High Schoo (6055)    | 1605                         | 7               | 4.7                       |
| Ironwood Ridge High Sch (79378)   | 1789                         | 2.2             | 0.6                       |
| Antelope Union High Scho (4506)   | 363                          | 5.2             | 4.7                       |
| Antelope Union High Sch (6188)    | 363                          | 5.2             | 4.7                       |
| Apache Junction Unified (4443)    | 935                          | 4.8             | 2.5                       |
| Apache Junction High Sc (5925)    | 907                          | 4.1             | 1.9                       |
| Mountain Shadows Educat (80091)   | 28                           | 28.6            | 21.4                      |
| Apache Trail Public Char (79883)  | 188                          | 28.2            | 19.1                      |
| C Apache Trail High Schoo (6346)  | 188                          | 28.2            | 19.1                      |
| Arizona Academy of Scien (6378)   | 22                           | 4.5             | 4.5                       |
| C Arizona Academy of Scie (10755) | 22                           | 4.5             | 4.5                       |
| Arizona Agribusiness & E (4331)   | 216                          | 1.4             | 0.5                       |
| C AAEC Paradise Valley (6344)     | 208                          | 1.4             | 0.5                       |
| C AA&E Chandler Gilbert C (79924) | 8                            | n/a             | n/a                       |
| Arizona Agribusiness & E (85816)  | 197                          | 3               | 1                         |
| C AAEC - SMCC Campus (5503)       | 151                          | 2               | 0                         |
| C AAEC Mesa Community Col (79923) | 46                           | 6.5             | 4.3                       |
| Arizona Call-a-Teen Yout (4346)   | 170                          | 53.5            | 44.7                      |
| C Arizona Call-a-Teen Cen (5520)  | 170                          | 53.5            | 44.7                      |
| Arizona School For The A (4345)   | 167                          | 0               | n/a                       |
| C Arizona School For The (5519)   | 167                          | 0               | 0                         |
| C Frizona School For The (3317)   | 107                          | U               | U                         |

| District            | School                          | High<br>School<br>Enrollment | Dropout<br>Rate | Status<br>Unknown<br>Rate |
|---------------------|---------------------------------|------------------------------|-----------------|---------------------------|
| Arizona Sch         | nool for Integ (79449)          | 716                          | 29.1            | 5.3                       |
| $\mathbf{C}$        | School for Integrated A (79450) | 409                          | 24.2            | 5.9                       |
| $\mathbf{C}$        | School for Integrated A (79726) | 307                          | 35.5            | 4.6                       |
| Ash Fork Jo         | oint Unified D (4471)           | 67                           | 9               | 7.5                       |
|                     | Ash Fork High School (6103)     | 67                           | 9               | 7.5                       |
| Avondale Lo         | earning dba Pr (79929)          | 59                           | 0               | n/a                       |
| C                   | Precision Academy (80006)       | 59                           | 0               | 0                         |
| Az-Tec High         | n School (4508)                 | 162                          | 37              | 19.8                      |
| C                   | Az-Tec High School (6192)       | 162                          | 37              | 19.8                      |
| Aztlan Acad         | lemy, Inc. (79586)              | 111                          | 9               | 6.3                       |
| C                   | Aztlan Academy (79587)          | 111                          | 9               | 6.3                       |
| BASIS Scho          | ol, Inc. (6361)                 | 63                           | 0               | n/a                       |
| C                   | BASIS Tucson (6065)             | 63                           | 0               | 0                         |
| Bagdad Uni          | fied District (4468)            | 71                           | 1.4             | n/a                       |
|                     | Bagdad High School (6089)       | 71                           | 1.4             | 0                         |
| Benson Unif         | ried School Di (79226)          | 239                          | 9.6             | 3.8                       |
|                     | Benson High School (4799)       | 184                          | 1.6             | 1.1                       |
| C                   | San Pedro Valley High S (85879) | 55                           | 36.4            | 12.7                      |
| Bicentennia         | l Union High (4515)             | 137                          | 8.8             | 8                         |
|                     | Salome High School (6203)       | 137                          | 8.8             | 8                         |
| Bisbee Unifi        | ed District (4169)              | 410                          | 5.6             | 2.2                       |
|                     | Bisbee High School (4754)       | 410                          | 5.6             | 2.2                       |
| Blue Ridge V        | Unified Distr (4397)            | 462                          | 3.5             | 1.7                       |
|                     | Blue Ridge High School (5648)   | 462                          | 3.5             | 1.7                       |
| Blueprint E         | ducation (81041)                | 215                          | 26              | 15.8                      |
| C                   | Kids at Hope Academy (81042)    | 170                          | 27.1            | 18.8                      |
| C                   | Kids at Hope Online Aca (81182) | 45                           | 22.2            | 4.4                       |
| <b>Bowie Unific</b> | ed District (4171)              | 25                           | 8               | 8                         |
|                     | Bowie High School (4759)        | 25                           | 8               | 8                         |
| Buckeye Un          | ion High Schoo (4284)           | 1398                         | 6.4             | 4.7                       |
|                     | Buckeye Union High Scho (5424)  | 732                          | 6.1             | 4.2                       |
|                     | Estrella Foothills High (79376) | 572                          | 1.9             | 1.7                       |
|                     | The Buckeye Academy (80665)     | 94                           | 36.2            | 26.6                      |
|                     | dba Classics (79971)            | 60                           | 1.7             | 1.7                       |
| C                   | Classics and Four Arts (79972)  | 38                           | 2.6             | 2.6                       |
| C                   | Learning Foundation Per (81102) | 22                           | 0               | 0                         |
| CAVIAT Co           | oconino Assoc fo (79381)        | 1106                         | 0               | n/a                       |
|                     | CAVIAT-Grand Canyon Hig (79382) | 22                           | 0               | 0                         |
|                     | CAVIAT-Page High School (79784) | 845                          | 0               | 0                         |
|                     | CAVIAT- Fredonia High S (79785) | 83                           | 0               | 0                         |
|                     | CAVIAT- Williams High S (79786) | 156                          | 0               | 0                         |
|                     | Academy dba (80032)             | 185                          | 40              | 37.8                      |
| C                   | Toltecali Academy (80033)       | 185                          | 40              | 37.8                      |
| Calli Ollin A       | Academy (4423)                  | 131                          | 38.2            | 26.7                      |

| District     | School                          | High<br>School<br>Enrollment | Dropout<br>Rate | Status<br>Unknown<br>Rate |
|--------------|---------------------------------|------------------------------|-----------------|---------------------------|
| C            | Calli Ollin Academy (5862)      | 131                          | 38.2            | 26.7                      |
|              | Academy (4465)                  | 98                           | 34.7            | 21.4                      |
| C            | Itzcalli Academy (79162)        | 98                           | 34.7            | 21.4                      |
|              | de Unified Distr (4470)         | 152                          | 7.2             | 2.6                       |
|              | Camp Verde High School (6100)   | 121                          | 2.5             | 1.7                       |
|              | Camp Verde Alternative (84659)  | 31                           | 25.8            | 6.5                       |
| Canvon Ro    | ose Academy, Inc (81029)        | 281                          | 0.4             | n/a                       |
| C            | Canyon Rose Academy (81030)     | 281                          | 0.4             | 0                         |
|              | ccess Schools (79047)           | 1205                         | 43              | 41                        |
| C            | Career Success High Sch (79129) | 571                          | 50.3            | 48.3                      |
| C            | Career Success High Sch (80025) | 149                          | 14.1            | 12.1                      |
| C            | Career Success School - (80050) | 76                           | 26.3            | 23.7                      |
| C            | Career Success - Glenda (80430) | 203                          | 37.4            | 34.5                      |
| C            | Career Success High Sch (81126) | 206                          | 55.3            | 54.4                      |
| Carmel Co    | ommunity, Inc. (4333)           | 25                           | 4               | 4                         |
| C            | Carmel Community Arts a (5505)  | 25                           | 4               | 4                         |
| Carpe Die    | m Collegiate Hi (80001)         | 68                           | 2.9             | n/a                       |
| $\mathbf{c}$ | Carpe Diem Academy (80002)      | 68                           | 2.9             | 0                         |
| Casa Gran    | de Union High S (4453)          | 2183                         | 10.4            | 7.7                       |
|              | Casa Grande Union High (5948)   | 1443                         | 2.7             | 2.1                       |
|              | Desert Winds High Schoo (5950)  | 478                          | 37.4            | 28                        |
| C            | Casa Verde High School (79658)  | 262                          | 3.8             | 1.9                       |
| Catalina F   | oothills Unifi (4410)           | 1851                         | 0.7             | 0.5                       |
|              | Catalina Foothills High (5839)  | 1851                         | 0.7             | 0.5                       |
| Cave Cree    | k Unified Distr (4244)          | 1421                         | 0.1             | 0.1                       |
|              | Cactus Shadows High Sch (5137)  | 1421                         | 0.1             | 0.1                       |
| Central Ar   | rizona Valley I (79385)         | 3565                         | 0.1             | 0.1                       |
|              | Central Arizona Valley (79386)  | 55                           | 0               | 0                         |
|              | Maricopa Unified (79803)        | 391                          | 1.3             | 0.8                       |
|              | Florence Unified (79804)        | 445                          | 0               | 0                         |
|              | Coolidge High School (79805)    | 754                          | 0               | 0                         |
|              | Casa Grande Union High (79806)  | 1920                         | 0               | 0                         |
| Chandler l   | Unified Distric (4242)          | 4908                         | 2.4             | 1.7                       |
|              | Pathways Learning Cente (10866) | 208                          | 18.3            | 14.9                      |
|              | Chandler High School (5127)     | 1882                         | 2.4             | 1.9                       |
|              | Hamilton High School (6015)     | 1843                         | 1               | 0.4                       |
|              | Basha High School (79633)       | 975                          | 1.5             | 0.8                       |
| Chinle Uni   | fied District (4158)            | 486                          | 16.3            | 15                        |
|              | Chinle Kindergarten Cen (4736)  | 15                           | 0               | 0                         |
|              | Chinle High School (4737)       | 429                          | 12.6            | 11.2                      |
|              | Turquoise Dawn Alternat (5980)  | 42                           | 59.5            | 59.5                      |
| Chino Vall   | ley Unified Dis (4474)          | 775                          | 7               | 2.5                       |
|              | Chino Valley High Schoo (6110)  | 775                          | 7               | 2.5                       |

| District     | School                          | High<br>School<br>Enrollment | Dropout<br>Rate | Status<br>Unknown<br>Rate |
|--------------|---------------------------------|------------------------------|-----------------|---------------------------|
| Choice Educ  | cation and Dev (79981)          | 90                           | 0               | n/a                       |
| C            | Arizona Conservatory fo (79982) | 90                           | 0               | 0                         |
| Cholla Acad  | lemy (5186)                     | 143                          | 8.4             | 7.7                       |
| C            | Westland School (10801)         | 143                          | 8.4             | 7.7                       |
| Clifton Unif | ied District (4229)             | 72                           | 6.9             | 6.9                       |
|              | Clifton High School (4905)      | 72                           | 6.9             | 6.9                       |
| Cobre Valle  | y Institute o (79391)           | 510                          | 3.9             | 3.3                       |
|              | Miami School (79789)            | 290                          | 6.2             | 5.2                       |
|              | Hayden-Winkelman School (79790) | 94                           | 1.1             | 1.1                       |
|              | Superior School (79791)         | 126                          | 0.8             | 0.8                       |
| Cochise Cor  | nmunity Develo (81027)          | 11                           | 0               | n/a                       |
| C            | The Berean Schools (81028)      | 11                           | 0               | 0                         |
| Cochise Priv | vate Industry (4191)            | 443                          | 29.8            | 21.9                      |
| C            | Center for Academic Suc (4801)  | 268                          | 36.9            | 29.1                      |
| C            | Center for Academic Suc (4802)  | 175                          | 18.9            | 10.9                      |
| Cochise Tec  | hnology Distr (79403)           | 1991                         | 0.9             | 0.9                       |
|              | Willcox High School (79675)     | 369                          | 1.9             | 1.9                       |
|              | Valley Union High Schoo (79676) | 109                          | 0.9             | 0.9                       |
|              | St. David High School (79677)   | 135                          | 0.7             | 0.7                       |
|              | San Simon High School (79678)   | 33                           | 3               | 3                         |
|              | Tombstone High School (79679)   | 241                          | 0               | 0                         |
|              | Benson High School (79680)      | 243                          | 0               | 0                         |
|              | Bowie High School (79684)       | 29                           | 0               | 0                         |
|              | Douglas High School (85830)     | 832                          | 0.8             | 0.8                       |
| Coconino C   | ounty Regional (10386)          | 190                          | 42.6            | 23.7                      |
|              | Bright Angel High Schoo (78716) | 18                           | 44.4            | 33.3                      |
|              | Juvenile Detention Educ (78915) | 56                           | 42.9            | 32.1                      |
|              | County Jail Education P (79010) | 10                           | 40              | 40                        |
|              | Tse'yaato' High School (81127)  | 60                           | 46.7            | 6.7                       |
|              | Ponderosa High School (85842)   | 46                           | 37              | 28.3                      |
| Colorado Ci  | ity Unified Di (4370)           | 78                           | 5.1             | n/a                       |
|              | Colorado City High Scho (5569)  | 78                           | 5.1             | 0                         |
| Colorado Ri  | iver Union Hig (4381)           | 2215                         | 7.6             | 6.2                       |
|              | Mohave High School (5592)       | 1427                         | 8.8             | 7.2                       |
|              | River Valley High Schoo (5593)  | 788                          | 5.5             | 4.4                       |
| Compass Hi   | igh School, Inc (79467)         | 326                          | 23.3            | 15.3                      |
| C            | Compass High School (79468)     | 326                          | 23.3            | 15.3                      |
| Coolidge Un  | nified Distric (4442)           | 594                          | 8.1             | 2.4                       |
| C            | Coolidge High School Su (10802) | 212                          | 21.2            | 5.7                       |
|              | Coolidge High School (5916)     | 382                          | 0.8             | 0.5                       |
| Cornerstone  | e Charter Scho (79077)          | 110                          | 37.3            | 20                        |
| $\mathbf{C}$ | Cornerstone Charter Sch (79099) | 110                          | 37.3            | 20                        |
| Daisy Educa  | ntion Corporat (79049)          | 56                           | 1.8             | n/a                       |
| C            | Sonoran Science Academy (79127) | 56                           | 1.8             | 0                         |

| District     | School                          | High<br>School<br>Enrollment | Dropout<br>Rate | Status<br>Unknown<br>Rate |
|--------------|---------------------------------|------------------------------|-----------------|---------------------------|
| Deer Valley  | y Charter Scho (79496)          | 174                          | 33.9            | 31.6                      |
| C            | Deer Valley Charter Hig (79506) | 174                          | 33.9            | 31.6                      |
|              | y Unified Dist (4246)           | 8825                         | 2.4             | 1.5                       |
| •            | Deer Valley High School (5161)  | 2052                         | 2.5             | 1.3                       |
|              | Barry Goldwater High Sc (5162)  | 1857                         | 4.7             | 3.2                       |
|              | Mountain Ridge High Sch (5163)  | 2451                         | 1.1             | 0.5                       |
|              | Sandra Day O'Connor Hig (80317) | 1733                         | 1.7             | 1.2                       |
|              | Boulder Creek High Scho (85850) | 732                          | 3               | 1.9                       |
| Desert Hills | s Public Char (79872)           | 577                          | 20.8            | 10.9                      |
| C            | Desert Hills High Schoo (78901) | 577                          | 20.8            | 10.9                      |
| Desert Rose  | e Academy,Inc. (79441)          | 168                          | 1.8             | n/a                       |
| C            | Desert Rose Academy Cha (79442) | 168                          | 1.8             | 0                         |
|              | hnology School (5172)           | 311                          | 24.8            | 18.3                      |
| C            | Desert Technology High (10806)  | 311                          | 24.8            | 18.3                      |
| Developing   | Innovations i (79269)           | 63                           | 42.9            | 39.7                      |
| Ċ            | DINE Southwest High Sch (79270) | 63                           | 42.9            | 39.7                      |
| Douglas Ur   | nified District (4174)          | 1181                         | 2.6             | 2.5                       |
| J            | Douglas High School (4773)      | 1106                         | 1.5             | 1.4                       |
|              | Douglas East Campus (4774)      | 75                           | 18.7            | 18.7                      |
| Dove Learn   | ning, Inc. (80034)              | 17                           | 0               | n/a                       |
| C            | Dove Academy College Pr (85911) | 17                           | 0               | 0                         |
|              | re Science, Inc (4312)          | 6                            | n/a             | n/a                       |
| C            | Dragonfleye Charter Sch (5478)  | 6                            | n/a             | n/a                       |
| Duncan Un    | nified District (4228)          | 75                           | 2.7             | 1.3                       |
|              | Duncan High School (4903)       | 75                           | 2.7             | 1.3                       |
| Dysart Uni   | fied District (4243)            | 2981                         | 4.3             | 2.2                       |
| ·            | Dysart High School (5133)       | 1238                         | 3.4             | 1.4                       |
|              | Sundown High School (80053)     | 122                          | 40.2            | 23                        |
|              | Willow Canyon High Scho (81113) | 1621                         | 2.3             | 1.4                       |
| E-Institute  | Charter Scho (79059)            | 226                          | 29.6            | 24.3                      |
| C            | E-Institute at Union Hi (79117) | 200                          | 29.5            | 25                        |
| C            | E-Institute at Acoma (81143)    | 26                           | 30.8            | 19.2                      |
| E-cademie,   | A Charter Sch (85514)           | 175                          | 52              | 5.7                       |
| C            | E-cademie (85515)               | 175                          | 52              | 5.7                       |
| E.A.G.L.E.   | Academy, Inc. (5173)            | 77                           | 27.3            | 13                        |
| C            | E.A.G.L.E. Academy (10808)      | 77                           | 27.3            | 13                        |
|              | ars, Inc. (6360)                | 107                          | 12.1            | 11.2                      |
| C            | Scholars Academy, The (6204)    | 107                          | 12.1            | 11.2                      |
|              | ool Inc. The (4421)             | 327                          | 53.5            | 12.5                      |
| C            | Edge Charter School - H (5860)  | 170                          | 54.7            | 11.2                      |
| C            | Edge Charter School - S (6058)  | 26                           | 19.2            | 3.8                       |
| C            | Edge Charter School - C (6059)  | 41                           | 53.7            | 17.1                      |
| C            | Edge Charter School - P (6060)  | 56                           | 50              | 16.1                      |
| =            | ` /                             | 22                           |                 |                           |

| District     |                                 | High<br>School | Dropout | Status<br>Unknown |
|--------------|---------------------------------|----------------|---------|-------------------|
|              | School                          | Enrollment     | Rate    | Rate              |
| C            | EDGE Charter School - N (80928) | 34             | 79.4    | 14.7              |
| _            | e Schools (4348)                | 14             | 0       | n/a               |
| C            | Eagles Aerie School (5522)      | 14             | 0       | 0                 |
| East Valley  | Institute of (4516)             | 21794          | 1.4     | 0.8               |
|              | East Valley Institute o (7282)  | 1843           | 4.8     | 2.9               |
|              | Evit Chandler High (7284)       | 1606           | 0.8     | 0.6               |
|              | Evit-Apache Junction (7286)     | 609            | 0       | 0                 |
|              | Evit Gilbert (7287)             | 1572           | 0       | 0                 |
|              | Evit Fountain Hills Voc (7288)  | 401            | 0       | 0                 |
|              | Higley Satellite (79796)        | 1482           | 2.1     | 1.3               |
|              | Queen Creek Satellite (80514)   | 587            | 3.1     | 0                 |
|              | EVIT Basha High (80662)         | 977            | 0       | 0                 |
|              | EVIT Hamilton (80963)           | 1636           | 0.1     | 0.1               |
|              | Mesa High Satellite Pro (85932) | 714            | 2       | 1                 |
|              | Westwood High Satellite (85933) | 591            | 3.6     | 1.9               |
|              | Mountain View High Sate (85934) | 606            | 0.5     | 0.2               |
|              | Dobson High Satellite P (85935) | 568            | 2.1     | 0.4               |
|              | Red Mountain High Satel (85936) | 677            | 2.2     | 1.5               |
|              | Skyline High Satellite (85937)  | 595            | 2.4     | 1.7               |
|              | EVIT TEMPE HIGH SCHOOL (85998)  | 473            | 1.3     | 1.3               |
|              | EVIT MCCLINTOCK HIGH SC (85999) | 769            | 0.9     | 0.4               |
|              | EVIT MARCOS DE NIZA HIG (86000) | 854            | 2.1     | 1.2               |
|              | EVIT CORONA DEL SOL HIG (86001) | 786            | 0.6     | 0.3               |
|              | EVIT MOUNTAIN POINTE HI (86002) | 969            | 0.9     | 0.7               |
|              | EVIT DESERT VISTA HIGH (86003)  | 1619           | 0.4     | 0.2               |
|              | EVIT ARCADIA HIGH SCHOO (87051) | 310            | 1.6     | 0.6               |
|              | EVIT CORONADO HIGH SCHO (87052) | 414            | 1.9     | 1.2               |
|              | EVIT SAGUARO HIGH SCHOO (87053) | 335            | 0.9     | 0.6               |
|              | EVIT CHAPARRAL HIGH SCH (87054) | 450            | 0.9     | 0.7               |
|              | EVIT DESERT MOUNTAIN HI (87055) | 351            | 0.5     | 0.7               |
| Fact Valley  | Youth and Fa (6380)             | 351<br>35      | 2.9     | n/a               |
| C C          | JWJ Academy - Main (5557)       | 20             | 5       | 0                 |
| C            | JWJ Academy - Avondale (78975)  | 15             | 0       | 0                 |
|              | Igh School, (78833)             |                | 42.4    |                   |
| -            |                                 | <b>460</b>     |         | 28                |
| C            | Eastpointe High School (78836)  | 460            | 42.4    | 28                |
|              | demy of Scien (4364)            | 3              | n/a     | n/a               |
| C            | Ecotech Agricultural Ch (5553)  | 3              | n/a     | n/a               |
|              | Administrati (81037)            | 4              | n/a     | n/a               |
| С            | Morningstar Academy (81199)     | 4              | n/a     | n/a               |
|              | rublic Charter (4342)           | 357            | 33.1    | 16.2              |
| <b>C</b>     | El Dorado High School (78899)   | 357            | 33.1    | 16.2              |
| -            | nmunity Devel (4335)            | 144            | 6.9     | 5.6               |
| C            | NFL YET College Prep Ac (5507)  | 144            | 6.9     | 5.6               |
| Estrella Pub | lic Charter (79873)             | 832            | 33.3    | 29.3              |

| District    | School                          | High<br>School<br>Enrollment | Dropout<br>Rate | Status<br>Unknown<br>Rate |
|-------------|---------------------------------|------------------------------|-----------------|---------------------------|
| C           | Estrella High School (78900)    | 832                          | 33.3            | 29.3                      |
| Excalibur ( | Charter School (79214)          | 99                           | 20.2            | 9.1                       |
| C           | Excalibur Charter Schoo (10339) | 99                           | 20.2            | 9.1                       |
| Excel Educ  | eation Centers (81059)          | 75                           | 24              | 4                         |
| C           | Excel Education Centers (78971) | 75                           | 24              | 4                         |
| Excel Educ  | eation Centers (81061)          | 123                          | 43.9            | 18.7                      |
| C           | Excel Education Centers (6135)  | 123                          | 43.9            | 18.7                      |
| Excel Educ  | eation Centers (81063)          | 69                           | 34.8            | 7.2                       |
| C           | Excel Education Centers (6134)  | 69                           | 34.8            | 7.2                       |
| Excel Educ  | eation Centers (81065)          | 113                          | 47.8            | 36.3                      |
| C           | Excel Education Centers (6137)  | 113                          | 47.8            | 36.3                      |
| Excel Educ  | eation Centers (81070)          | 112                          | 44.6            | 8                         |
| C           | Excel Education Centers (79566) | 112                          | 44.6            | 8                         |
| Excel Educ  | eation Centers (81072)          | 82                           | 41.5            | 13.4                      |
| C           | Excel Education Centers (6138)  | 82                           | 41.5            | 13.4                      |
| Excel Educ  | eation Centers (81074)          | 166                          | 31.9            | 18.7                      |
| C           | Excel Education Centers (6139)  | 130                          | 32.3            | 18.5                      |
| C           | Excel Education Centers (81165) | 36                           | 30.6            | 19.4                      |
| Flagstaff A | rts And Leade (4202)            | 159                          | 8.8             | 4.4                       |
| C           | Flagstaff Arts And Lead (4842)  | 159                          | 8.8             | 4.4                       |
| Flagstaff U | nified Distri (4192)            | 3975                         | 4.9             | 2.2                       |
|             | Project New Start (4803)        | 116                          | 21.6            | 6.9                       |
|             | Flagstaff High School (4819)    | 1452                         | 4.2             | 3.2                       |
|             | Coconino High School (4820)     | 1395                         | 5.4             | 1.1                       |
|             | Sinagua High School (4821)      | 1012                         | 3.5             | 1.8                       |
| Florence C  | rittenton Serv (4300)           | 157                          | 50.3            | 40.1                      |
| C           | Crittenton Youth Academ (5466)  | 157                          | 50.3            | 40.1                      |
| Florence U  | nified School (4437)            | 351                          | 9.4             | 5.4                       |
|             | Florence High School (5897)     | 351                          | 9.4             | 5.4                       |
| Flowing W   | ells Unified Di (4405)          | 1930                         | 3.5             | 1.8                       |
|             | Flowing Wells High Scho (5791)  | 1788                         | 2               | 0.7                       |
|             | Sentinel Peak High Scho (6054)  | 142                          | 22.5            | 16.2                      |
| Foothills A | cademy (4309)                   | 111                          | 0               | n/a                       |
| C           | Foothills Academy (5474)        | 111                          | 0               | 0                         |
| Founding I  | Fathers Academi (79973)         | 23                           | 26.1            | 8.7                       |
| C           | Jefferson Academy of Ad (79974) | 23                           | 26.1            | 8.7                       |
| Fountain H  | Iills Unified D (4247)          | 435                          | 3.2             | 1.1                       |
|             | Fountain Hills High Sch (5167)  | 435                          | 3.2             | 1.1                       |
| Fredonia-N  | Moccasin Unifie (4195)          | 46                           | 2.2             | 2.2                       |
|             | Fredonia High School (4828)     | 46                           | 2.2             | 2.2                       |
| Ft Thomas   | Unified Distri (4221)           | 29                           | 27.6            | 27.6                      |
|             | Fort Thomas High School (4893)  | 29                           | 27.6            | 27.6                      |
| GAR, LLC    | dba Student Cho (78997)         | 208                          | 46.6            | 39.4                      |
| , -         |                                 | 25                           |                 |                           |

| District      | School                          | High<br>School<br>Enrollment | Dropout<br>Rate | Status<br>Unknown<br>Rate |
|---------------|---------------------------------|------------------------------|-----------------|---------------------------|
| C             | Student Choice High Sch (79022) | 208                          | 46.6            | 39.4                      |
| Ganado Uni    | ified School Di (4157)          | 424                          | 12.3            | 11.8                      |
|               | Ganado High School (4728)       | 424                          | 12.3            | 11.8                      |
| General Hea   | alth Corp. dba (6375)           | 88                           | 5.7             | 3.4                       |
| C             | Desert Pointe Academy (10799)   | 88                           | 5.7             | 3.4                       |
| Genesis Aca   | demy (4332)                     | 156                          | 38.5            | 35.3                      |
| C             | Genesis Academy (5504)          | 156                          | 38.5            | 35.3                      |
| Gila Bend U   | Inified Distri (4238)           | 153                          | 5.9             | 5.9                       |
|               | Gila Bend High School (5019)    | 153                          | 5.9             | 5.9                       |
| Gila Educat   | ional Group d (79992)           | 67                           | 9               | 7.5                       |
| C             | Gila Preparatory Academ (79993) | 67                           | 9               | 7.5                       |
| Gila Institut | te for Techn (79387)            | 1371                         | 3.9             | 3.6                       |
|               | Gila Institute for Tech (79388) | 80                           | 7.5             | 7.5                       |
|               | Safford High School Sat (79647) | 582                          | 1               | 0.9                       |
|               | Pima High School Satell (79649) | 162                          | 3.1             | 3.1                       |
|               | Ft. Thomas High School (79650)  | 169                          | 13              | 11.2                      |
|               | Thatcher High School Sa (79689) | 243                          | 0.4             | 0.4                       |
|               | Mt. Graham High School (80535)  | 19                           | 47.4            | 47.4                      |
|               | Duncan High School Sate (84306) | 116                          | 3.4             | 3.4                       |
| Gilbert Unif  | fied District (4239)            | 9737                         | 1.3             | 1                         |
|               | Gilbert High School (5039)      | 2625                         | 0.9             | 0.6                       |
|               | Highland High School (5040)     | 2139                         | 0.2             | 0                         |
|               | Gilbert Learning Center (5041)  | 482                          | 17.8            | 15.4                      |
|               | Mesquite High School (6007)     | 2676                         | 0.1             | 0.1                       |
|               | Desert Ridge High (79823)       | 1718                         | 0.5             | 0.4                       |
|               | Technology and Leadersh (81146) | 97                           | 1               | 0                         |
| Glendale Ur   | nion High Scho (4285)           | 13893                        | 2.7             | 0.5                       |
|               | Homebound/Other Health (5425)   | 49                           | 4.1             | 0                         |
|               | Glendale High School (5426)     | 1363                         | 4.3             | 0                         |
|               | Sunnyslope High School (5427)   | 1481                         | 2.3             | 0                         |
|               | Washington High School (5428)   | 1363                         | 2.1             | 0                         |
|               | Cortez High School (5429)       | 1214                         | 2.4             | 0                         |
|               | Moon Valley High School (5430)  | 1618                         | 1.4             | 0                         |
|               | Apollo High School (5431)       | 1644                         | 1.9             | 1.2                       |
|               | Thunderbird High School (5432)  | 1632                         | 1.8             | 0                         |
|               | Greenway High School (5433)     | 1686                         | 2.7             | 0                         |
|               | Independence High Schoo (5434)  | 1593                         | 1.7             | 0.2                       |
|               | Metrocenter Academy (5435)      | 172                          | 34.9            | 24.4                      |
|               | Alternative Campus (6033)       | 78                           | 5.1             | 0                         |
| Global Rena   | aissance Acade (4324)           | 17                           | 5.9             | 5.9                       |
| C             | Grand Canyon College Pr (5494)  | 17                           | 5.9             | 5.9                       |
| Globe Unific  | ed District (4208)              | 726                          | 8.7             | 7                         |
|               | Globe High School (4855)        | 726                          | 8.7             | 7                         |
| Graham Co     | unty Special Se (4217)          | 8                            | n/a             | n/a                       |

| District            | School                          | High<br>School<br>Enrollment | Dropout<br>Rate | Status<br>Unknown<br>Rate |
|---------------------|---------------------------------|------------------------------|-----------------|---------------------------|
|                     | Dan Hinton Accommodatio (4879)  | 8                            | n/a             | n/a                       |
| Grand Car           | nyon Unified Dis (4194)         | 80                           | 0               | n/a                       |
|                     | Grand Canyon High Schoo (4825)  | 80                           | 0               | 0                         |
| Ha:san Ed           | ucational Servi (6369)          | 158                          | 7               | 2.5                       |
| C                   | Ha:san Preparatory & Le (5872)  | 158                          | 7               | 2.5                       |
| Harvest Po          | ower Community (79501)          | 44                           | 2.3             | 2.3                       |
| C                   | Harvest Preparatory Aca (79513) | 44                           | 2.3             | 2.3                       |
| Hayden-W            | inkelman Unified (4212)         | 117                          | 3.4             | 3.4                       |
|                     | Hayden High School (4873)       | 117                          | 3.4             | 3.4                       |
| Heber-Ove           | ergaard Unified (4392)          | 46                           | 2.2             | 2.2                       |
|                     | Mogollon High School (5625)     | 46                           | 2.2             | 2.2                       |
| Heritage A          | .cademy, Inc. (4336)            | 218                          | 2.3             | 0.9                       |
| $\ddot{\mathbf{C}}$ | Heritage Academy (5509)         | 218                          | 2.3             | 0.9                       |
| Higley Uni          | fied District (4248)            | 404                          | 5               | 4                         |
| C                   | Aha Macav High School (10796)   | 48                           | 37.5            | 29.2                      |
| C                   | Country Gardens Charter (79102) | 52                           | 1.9             | 1.9                       |
|                     | Higley High School (79374)      | 304                          | 0.3             | 0.3                       |
| Holbrook l          | Unified Distric (4389)          | 330                          | 10              | 6.1                       |
|                     | Holbrook High School (5610)     | 330                          | 10              | 6.1                       |
| Hopi Jr/Sr          | High School (4399)              | 583                          | 5.5             | 4.1                       |
| C                   | Hopi Jr/Sr High School (5649)   | 583                          | 5.5             | 4.1                       |
| Horizon Co          | ommunity Learni (79264)         | 274                          | 1.1             | 0.4                       |
| $\mathbf{C}$        | Horizon Community Learn (78809) | 274                          | 1.1             | 0.4                       |
| Humanisti           | c Education Aut (81018)         | 13                           | 0               | n/a                       |
| C                   | Belle Affeld Beloved Hu (81019) | 13                           | 0               | 0                         |
| Humanitie           | s and Sciences (4337)           | 1155                         | 10.1            | 7.3                       |
| $\mathbf{C}$        | International Commerce (5511)   | 554                          | 10.6            | 7.6                       |
| C                   | International Commerce (78963)  | 68                           | 23.5            | 23.5                      |
| C                   | International Commerce (79042)  | 251                          | 8.8             | 6.4                       |
| C                   | Humanities and Science (79623)  | 18                           | 0               | 0                         |
| C                   | Humanities and Sciences (81181) | 264                          | 7.6             | 3.8                       |
| Humboldt            | Unified Distric (4469)          | 1516                         | 7.8             | 6                         |
|                     | Bradshaw Mountain High (6097)   | 1516                         | 7.8             | 6                         |
| Ideabanc,           | Inc. (6355)                     | 96                           | 2.1             | 1                         |
| C                   | AmeriSchools College Pr (10733) | 96                           | 2.1             | 1                         |
| Indian Oas          | sis-Baboquivari (4412)          | 400                          | 21.8            | 18.8                      |
|                     | Baboquivari High School (5847)  | 400                          | 21.8            | 18.8                      |
| Integrity E         | Education Corp (5174)           | 35                           | 17.1            | 17.1                      |
| C                   | Integrity Education Cen (10811) | 35                           | 17.1            | 17.1                      |
| Intelli-Scho        | ool, Inc. (4352)                | 167                          | 31.7            | 15.6                      |
| C                   | Intelli-School - Paradi (10746) | 167                          | 31.7            | 15.6                      |
|                     | nal Commerce S (4334)           | 72                           | 5.6             | 2.8                       |
| C                   | Humanities & Sciences I (5506)  | 72                           | 5.6             | 2.8                       |
| Č                   |                                 | 27                           | * . *           |                           |

| District                         | School                          | High<br>School<br>Enrollment | Dropout<br>Rate | Status<br>Unknown<br>Rate |
|----------------------------------|---------------------------------|------------------------------|-----------------|---------------------------|
| International Studies Ac (4318)  |                                 | 61                           | 0               | n/a                       |
| $\mathbf{C}$                     | International Studies A (5485)  | 61                           | 0               | 0                         |
| Ira H. Hayes                     | s Memorial Ap (79062)           | 171                          | 11.7            | 6.4                       |
| C                                | Ira H. Hayes Memorial A (79114) | 171                          | 11.7            | 6.4                       |
| James Madi                       | son Preparator (79063)          | 80                           | 1.3             | n/a                       |
| C                                | James Madison Preparato (79113) | 80                           | 1.3             | 0                         |
| James Sando                      | oval Preparato (79475)          | 200                          | 14              | 14                        |
| C                                | James Sandoval Preparat (79476) | 200                          | 14              | 14                        |
| Joseph City                      | Unified Dist (4388)             | 32                           | 0               | n/a                       |
|                                  | Joseph City Jr/Sr High (5606)   | 32                           | 0               | 0                         |
| Kayenta Uni                      | ified District (4396)           | 419                          | 11.2            | 10.3                      |
|                                  | Monument Valley High Sc (5644)  | 419                          | 11.2            | 10.3                      |
| Kestrel Scho                     | ools, Inc. (79065)              | 109                          | 11.9            | 1.8                       |
| $\mathbf{C}$                     | Kestrel High School (79111)     | 109                          | 11.9            | 1.8                       |
| Kingman Ac                       | cademy Of Learn (4383)          | 306                          | 2.3             | n/a                       |
| C                                | Kingman Academy of Lear (79373) | 306                          | 2.3             | 0                         |
| Kingman Unified School D (79598) |                                 | 2540                         | 11.1            | 6.3                       |
|                                  | Mt Tipton Elementary Sc (5580)  | 88                           | 10.2            | 4.5                       |
|                                  | Kingman High School - S (5594)  | 667                          | 7.8             | 6.6                       |
|                                  | Kingman High School - N (5595)  | 1785                         | 12.4            | 6.3                       |
| LEAD Char                        | rter Schools (79967)            | 16                           | 6.3             | n/a                       |
| C                                | Leading Edge Academy (79968)    | 16                           | 6.3             | 0                         |
| Lake Havası                      | u Charter Scho (4384)           | 57                           | 24.6            | 24.6                      |
| $\mathbf{C}$                     | Lake Havasu Charter Sch (5598)  | 57                           | 24.6            | 24.6                      |
| Lake Havası                      | u Unified Dist (4368)           | 1869                         | 5.1             | 2.5                       |
|                                  | Lake Havasu High School (5565)  | 1869                         | 5.1             | 2.5                       |
| Learning Crossroads Basi (79216) |                                 | 18                           | 11.1            | 11.1                      |
| $\mathbf{C}$                     | Learning Crossroads Bas (78962) | 18                           | 11.1            | 11.1                      |
| Legacy Scho                      | ools (79660)                    | 37                           | 8.1             | 8.1                       |
| $\mathbf{C}$                     | Legacy Elementary Schoo (79661) | 37                           | 8.1             | 8.1                       |
| Liberty High                     | h School (4216)                 | 96                           | 20.8            | 14.6                      |
| C                                | Liberty High School (4878)      | 96                           | 20.8            | 14.6                      |
|                                  | College Prep (5177)             | 203                          | 1.5             | 0.5                       |
| C                                | Franklin Arts Academy - (79165) | 82                           | 1.2             | 0                         |
| C                                | Liberty Academy (80005)         | 121                          | 1.7             | 0.8                       |
|                                  | Center of Ar (80299)            | 326                          | 2.1             | 0.9                       |
| C                                | Life Skills Center of A (80300) | 326                          | 2.1             | 0.9                       |
| Littlefield U                    | nified Dist (4374)              | 96                           | 10.4            | 6.3                       |
|                                  | Beaver Dam High School (85821)  | 96                           | 10.4            | 6.3                       |
|                                  | ny of Tucson, I (4427)          | 221                          | 1.4             | 0.5                       |
| C                                | Luz Academy of Tucson (5868)    | 221                          | 1.4             | 0.5                       |
| Mammoth-S                        | San Manuel Unifi (4439)         | 369                          | 5.1             | 3.3                       |
|                                  | San Manuel High School (5904)   | 369                          | 5.1             | 3.3                       |
| Marana Uni                       | ified District (4404)           | 3787                         | 3.9             | 1.1                       |

| District School                       | High<br>School<br>Enrollment | Dropout<br>Rate | Status<br>Unknown<br>Rate |
|---------------------------------------|------------------------------|-----------------|---------------------------|
| A. C. E. (5768)                       | 8                            | n/a             | n/a                       |
| Marana High School (5781)             | 1664                         | 6.3             | 2.1                       |
| Mountain View High Scho (5782)        | 2106                         | 1.8             | 0.3                       |
| Marana Distance Learnin (87083)       | 9                            | n/a             | n/a                       |
| Maricopa Community Colle (81174)      | 75                           | 12              | 2.7                       |
| C Teacher Preparation Cha (81175)     | 75                           | 12              | 2.7                       |
| Maricopa County Communit (4314)       | 180                          | 21.1            | 20                        |
| C Gateway Early College H (5480)      | 180                          | 21.1            | 20                        |
| Maricopa County Regional (4234)       | 830                          | 15.4            | 10                        |
| Lone Cactus Regional Hi (10448)       | 203                          | 14.8            | 5.9                       |
| St Lukes Hospital (10453)             | 38                           | 0               | 0                         |
| Phoenix Regional High S (4911)        | 43                           | 53.5            | 46.5                      |
| Unity Regional High Sch (5996)        | 2                            | n/a             | n/a                       |
| Guadalupe Regional High (5997)        | 113                          | 37.2            | 37.2                      |
| Mesa Detention (6822)                 | 160                          | 0               | 0                         |
| Durango Detention (6823)              | 168                          | 0               | 0                         |
| Phoenix Thomas J. Pappa (79708)       | 1                            | n/a             | n/a                       |
| Tumbleweed Regional Lea (80410)       | 76                           | 40.8            | 11.8                      |
| Spectrum Regional Acade (80962)       | 26                           | 0               | 0                         |
| Maricopa Unified School (4441)        | 181                          | 7.7             | 1.1                       |
| Maricopa High School (5910)           | 181                          | 7.7             | 1.1                       |
| Mary C O'Brien Accommoda (4435)       | 114                          | 13.2            | 1.8                       |
| Villa Oasis Interschola (6067)        | 114                          | 13.2            | 1.8                       |
| Mary Ellen Halvorson Edu (10965)      | 197                          | 0.5             | 0.5                       |
| C Tri-City Prep High Scho (78821)     | 197                          | 0.5             | 0.5                       |
| Masada Charter School, I (79499)      | 24                           | 0               | n/a                       |
| C Masada Charter School (79511)       | 24                           | 0               | 0                         |
| Maya Public Charter High (79882)      | 1060                         | 45.6            | 44.5                      |
| C Maya High School (10748)            | 1060                         | 45.6            | 44.5                      |
| Mayer Unified School Dis (4473)       | 193                          | 7.3             | 4.1                       |
| Mayer Junior/Senior Hig (6106)        | 193                          | 7.3             | 4.1                       |
| Mesa Unified District (4235)          | 17045                        | 2.7             | 1.8                       |
| S H A R P (4965)                      | 34                           | 2.9             | 2.9                       |
| Mesa Vista High School (4966)         | 101                          | 0               | 0                         |
| Eagleridge Enrichment P (4967)        | 12                           | 0               | 0                         |
| Mesa Junior High School (4968)        | 344                          | 1.2             | 1.2                       |
| Carson Junior High Scho (4969)        | 391                          | 1.3             | 1.3                       |
| Kino Junior High School (4970)        | 329                          | 1.8             | 1.8                       |
| Fremont Junior High Sch (4971)        | 507                          | 1.2             | 1                         |
| Powell Junior High Scho (4972)        | 427                          | 2.3             | 1.9                       |
| Poston Junior High Scho (4973)        | 479                          | 0.8             | 0.8                       |
| Rhodes Junior High Scho (4974)        | 389                          | 0               | 0                         |
| Taylor Junior High Scho (4975)        | 401                          | 0.7             | 0.7                       |
| · · · · · · · · · · · · · · · · · · · | 29                           |                 |                           |

| District   | High<br>School | Dropout | Status<br>Unknown |
|--|----------------|---------|-------------------|
| School   | Enrollment     | Rate    | Rate              |
| Hendrix Junior High Sch (4976)                                     | 297            | 0       | 0                 |
| Shepherd Junior High Sc (4977)                                     | 476            | 0       | 0                 |
| Brimhall Junior High Sc (4978)                                     | 430            | 0.9     | 0.9               |
| Stapley Junior High Sch (4979)                                     | 424            | 0.2     | 0.2               |
| Mesa High School (4980)  | 2066           | 1.9     | 1.2               |
| Westwood High School (4981)  | 1829           | 2.3     | 1.1               |
| Mountain View High Scho (4982)                                     | 2099           | 0.6     | 0.5               |
| Dobson High School (4983)  | 1862           | 2.6     | 1.9               |
| Red Mountain High Schoo (4984)                                     | 1872           | 1.7     | 0.8               |
| Homebound (5998)   | 18             | 0       | 0                 |
| TAPP (6841)  | 31             | 29      | 22.6              |
| Sundown High School (6842)   | 65             | 12.3    | 12.3              |
| Skyline High School (78917)  | 1141           | 2.1     | 1.2               |
| Mesa Distance Learning (78930)                                     | 243            | 36.2    | 34.2              |
| East Valley Academy (78932)  | 139            | 15.8    | 12.9              |
| Boulder Canyon Learning (78933)                                    | 168            | 51.2    | 14.3              |
| George Smith (79489)   | 471            | 1.7     | 1.5               |
| Meta Academy, Inc. (85452)   | 17             | 29.4    | 29.4              |
| C Meta Academy High Schoo (85453)                                  | 17             | 29.4    | 29.4              |
| Metropolitan Arts Instit (5181)                                    | 187            | 4.8     | 3.2               |
| C Metropolitan Arts Insti (10847)                                  | 187            | 4.8     | 3.2               |
| Mexicayotl Academy, Inc. (4463)                                    | 2              | n/a     | n/a               |
| C Mexicayotl Charter Scho (5972)                                   | 2              | n/a     | n/a               |
| Miami Unified District (4211)                                      | 183            | 2.7     | 2.2               |
| Miami High School (4869)   | 183            | 2.7     | 2.2               |
| Mingus Mountain Estate R (4490)                                    | 19             | 10.5    | n/a               |
| C Mingus Mountain Academy (6129)                                   | 19             | 10.5    | 0                 |
| Mingus Union High School (4488)                                    | 678            | 3.5     | 0.9               |
| Mingus Union High Schoo (6127)                                     | 678            | 3.5     | 0.9               |
| Mohave Accelerated Learn (79498)                                   | 231            | 31.2    | 29.9              |
| C Mohave Accelerated Lear (79510)                                  | 231            | 31.2    | 29.9              |
| ` '  | 7              |         |                   |
| Montessori Education Cen (4363)  C Montessori Education Ce (79707) |                | n/a     | n/a               |
| ` '  | 7              | n/a     | n/a               |
| Morenci Unified District (4230)                                    | 262            | 0.4     | n/a               |
| Morenci Junior/Senior H (4906)                                     | 262            | 0.4     | 0                 |
| Mountain Rose Academy, I (10879)                                   | 337            | 2.4     | n/a               |
| C Mountain Rose Academy (10885)                                    | 337            | 2.4     | 0                 |
| Mountainaire Academy, LL (81048)                                   | 7              | n/a     | n/a               |
| C Mountainaire Academy (79187)                                     | 7              | n/a     | n/a               |
| MultiDimensional Literac (79058)                                   | 43             | 0       | n/a               |
| C Desert Mosaic School (79118)                                     | 43             | 0       | 0                 |
| NAVIT (78786)  | 4042           | 0.7     | 0.1               |
| Blue Ridge High School (78956)                                     | 429            | 0.9     | 0                 |
| Round Valley High Schoo (78957)                                    | 234            | 1.7     | 0                 |

| District        | School                                  | High<br>School<br>Enrollment | Dropout<br>Rate | Status<br>Unknown<br>Rate |
|-----------------|---|------------------------------|-----------------|---------------------------|
|                 | Snowflake High School - (78958)         | 463                          | 0.2             | 0                         |
|                 | Show Low High School - (78959)          | 489                          | 0               | 0                         |
|                 | Mogollon HS (Heber-Over (78960)         | 112                          | 0               | 0                         |
|                 | NAVIT Courses (79319)                   | 180                          | 0               | 0                         |
|                 | St. Johns High School (79688)           | 255                          | 0.4             | 0.4                       |
|                 | Holbrook High School (S (80060)         | 519                          | 3.1             | 0.8                       |
|                 | Joseph City High School (80061)         | 120                          | 0.8             | 0                         |
|                 | Winslow High School (80062)             | 689                          | 0               | 0                         |
|                 | Alchesay High School (81201)            | 73                           | 0               | 0                         |
|                 | Payson High School - Sa (81202)         | 479                          | 0               | 0                         |
| New Samar       | itan High Schoo (81103)                 | 76                           | 28.9            | 9.2                       |
| C               | New Samaritan High Scho (81104)         | 76                           | 28.9            | 9.2                       |
|                 | For The Arts (4316)                     | 259                          | 2.7             | 1.9                       |
| C               | New School For The Arts (5482)          | 259                          | 2.7             | 1.9                       |
|                 | s Academy, Inc (79234)                  | 139                          | 29.5            | 15.8                      |
| C               | New Visions Academy (10856)             | 34                           | 35.3            | 32.4                      |
| C               | New Visions Academy - S (79597)         | 42                           | 23.8            | 7.1                       |
| C               | Star Valley School (80391)              | 63                           | 30.2            | 12.7                      |
|                 | Charter School, (6358)                  | 41                           | 9.8             | 4.9                       |
| C               | New West School (78972)                 | 41                           | 9.8             | 4.9                       |
|                 | Educational Ce (78882)                  | 71                           | 4.2             | 4.2                       |
| C               | New World Educational C (78883)         | 71                           | 4.2             | 4.2                       |
|                 | ified District (4457)                   | 1815                         | 3.6             | 2.4                       |
| 1 toguies en    | Santa Cruz Alternative (5961)           | 141                          | 19.1            | 15.6                      |
|                 | Nogales High School (5962)              | 1674                         | 2.3             | 1.3                       |
| North Star      | Charter Schoo (79701)                   | 108                          | 36.1            | 17.6                      |
| C               | North Star Charter Scho (79702)         | 108                          | 36.1            | 17.6                      |
|                 | Arizona Techno (81114)                  | 3405                         | 0.2             | 0.2                       |
| 1 (of theust 1. | Monument Valley High Sc (81115)         | 710                          | 0.4             | 0.4                       |
|                 | Pinon High School (81116)               | 265                          | 0               | 0                         |
|                 | Chinle High School (81117)              | 771                          | 0               | 0                         |
|                 | Ganado High School (81118)              | 543                          | 0.4             | 0.4                       |
|                 | Red Mesa High School (81119)            | 229                          | 0.4             | 0.4                       |
|                 | Window Rock High School (81120)         | 688                          | 0               | 0                         |
|                 | Sanders Valley High Sch (81121)         | 199                          | 0               | 0                         |
| Northern A      | rizona Academy (4400)                   | 243                          | 27.2            | 15.2                      |
| C               | Northern AZ Academy for (5650)          | 150                          | 37.3            | 18.7                      |
| C               | Northern AZ Academy for (5652)          | 93                           | 10.8            | 9.7                       |
|                 | Preparatory Ac (4204)                   | 138                          | 0               | n/a                       |
| C               | Northland Preparatory A (4845)          | 138                          | 0               | 0                         |
| Nosotros, Ii    | • | 219                          | 39.7            | 37.4                      |
| C               | Nosotros Academy (79899)                | 219<br>219                   | <b>39.</b> 7    | 37.4<br>37.4              |
|                 | • |                              |                 |                           |
| OMEGA S         | CHOOLS d.b.a. Ome (4295)                | 135                          | 27.4            | 25.2                      |

| District     | School                          | High<br>School<br>Enrollment | Dropout<br>Rate | Status<br>Unknown<br>Rate |
|--------------|---------------------------------|------------------------------|-----------------|---------------------------|
| C            | Oasis High School (78955)       | 28                           | 28.6            | 25                        |
| C            | Omega University High S (80438) | 4                            | n/a             | n/a                       |
| C            | La Puerta High School (80982)   | 103                          | 24.3            | 23.3                      |
| Ocotillo Pub | olic Charter (79874)            | 629                          | 38.5            | 33.4                      |
| C            | Ocotillo High School (78813)    | 629                          | 38.5            | 33.4                      |
| Ombudsman    | n Educational Se (4323)         | 473                          | 16.3            | 13.3                      |
| C            | Ombudsman Learning Cent (10737) | 101                          | 27.7            | 20.8                      |
| C            | Ombudsman Learning Cent (5493)  | 90                           | 4.4             | 2.2                       |
| C            | Ombudsman Learning Cent (78814) | 110                          | 20              | 17.3                      |
| C            | Ombudsman Learning Cent (79174) | 83                           | 12              | 10.8                      |
| C            | Ombudsman Learning Cent (80026) | 89                           | 14.6            | 13.5                      |
| Omega Alph   | na Academy (79503)              | 177                          | 8.5             | 4.5                       |
| C            | Omega Alpha Academy Sch (79504) | 70                           | 11.4            | 7.1                       |
| C            | Omega Alpha Academy Sch (79505) | 107                          | 6.5             | 2.8                       |
| PACE Prepa   | aratory Academy (79068)         | 138                          | 18.1            | 8                         |
| C            | PACE Preparatory Academ (79108) | 79                           | 19              | 6.3                       |
| C            | PACE Preparatory Academ (80437) | 59                           | 16.9            | 10.2                      |
| PAS Charte   | r, Inc., dba I (79953)          | 190                          | 37.4            | 15.3                      |
| $\mathbf{C}$ | Intelli-School - Metro (5530)   | 190                          | 37.4            | 15.3                      |
| PPEP & Aff   | iliates (4431)                  | 1499                         | 40.5            | 29.4                      |
| $\mathbf{C}$ | PPEP TEC - Celestino Fe (5873)  | 317                          | 36.6            | 36                        |
| C            | PPEP TEC - 'Lito' Pena (5874)   | 136                          | 57.4            | 53.7                      |
| C            | PPEP TEC - Coy Payne Le (5875)  | 66                           | 42.4            | 24.2                      |
| C            | PPEP TEC - Alice S. Pau (5876)  | 62                           | 56.5            | 50                        |
| C            | PPEP TEC - Raul H. Cast (5877)  | 51                           | 27.5            | 21.6                      |
| C            | PPEP TEC - Cesar Chavez (5878)  | 204                          | 32.8            | 9.8                       |
| C            | PPEP TEC - Jose Yepez L (5879)  | 210                          | 47.1            | 36.2                      |
| C            | PPEP TEC - Colin L. Pow (5880)  | 91                           | 23.1            | 8.8                       |
| C            | PPEP TEC - Victor Solte (5882)  | 87                           | 21.8            | 11.5                      |
| C            | PPEP TEC - Manuel Borjo (5883)  | 33                           | 36.4            | 9.1                       |
| $\mathbf{C}$ | PPEP TEC - John David A (5884)  | 195                          | 48.2            | 37.4                      |
| $\mathbf{C}$ | PPEP TEC - Eugene Lopez (5885)  | 47                           | 51.1            | 12.8                      |
| Page Unified | l District (4196)               | 345                          | 25.5            | 13.9                      |
|              | Page High School (4832)         | 345                          | 25.5            | 13.9                      |
| Paradise Va  | lley Unified (4241)             | 10487                        | 2               | 1.3                       |
|              | Paradise Valley High Sc (5105)  | 1860                         | 2.3             | 1.3                       |
|              | Horizon High School (5106)      | 2371                         | 0.8             | 0.4                       |
|              | North Canyon High Schoo (5107)  | 2304                         | 1.6             | 1.1                       |
|              | Shadow Mountain High Sc (5108)  | 1822                         | 2               | 0.9                       |
|              | Polaris High School (5109)      | 264                          | 20.5            | 17.8                      |
|              | Pinnacle High School (79268)    | 1839                         | 1               | 0.7                       |
|              | Roadrunner High School (79725)  | 27                           | 18.5            | 14.8                      |
| Parker Unif  | ied School Di (4510)            | 686                          | 9.8             | 0.3                       |
|              | Parker High School (6197)       | 600                          | 5.2             | 0.3                       |

| District   | School                          | High<br>School<br>Enrollment | Dropout<br>Rate | Status<br>Unknown<br>Rate |
|------------|---------------------------------|------------------------------|-----------------|---------------------------|
|            | Parker Alternative Scho (80408) | 86                           | 41.9            | 0                         |
| Patagonia  | Union High Sch (4462)           | 85                           | 2.4             | 2.4                       |
| 8          | Patagonia Union High Sc (5971)  | 85                           | 2.4             | 2.4                       |
| Pathfinder | Academy, LLC (81045)            | 5                            | n/a             | n/a                       |
| C          | Pathfinder Academy (10753)      | 5                            | n/a             | n/a                       |
| Pathways ( | Charter Schools (78890)         | 48                           | 25              | 8.3                       |
| C          | Pathways Charter High S (78891) | 48                           | 25              | 8.3                       |
| Payson Un  | ified District (4209)           | 531                          | 10.4            | 4.3                       |
| C          | Payson Center for Succe (10822) | 73                           | 32.9            | 6.8                       |
|            | Payson High School (4860)       | 458                          | 6.8             | 3.9                       |
| Peach Spri | ings Unified Di (4369)          | 86                           | 25.6            | 10.5                      |
| c          | Edwards Hall Charter Sc (79097) | 13                           | 38.5            | 0                         |
|            | Music Mountain Jr./Sr. (79287)  | 57                           | 29.8            | 15.8                      |
| C          | STARS Prep Academy - Sc (85231) | 16                           | 0               | 0                         |
|            | relerated Publi (79875)         | 627                          | 13.4            | 4.9                       |
| C          | Peoria Accelerated High (78817) | 627                          | 13.4            | 4.9                       |
|            | fied School Di (4237)           | 8129                         | 2.1             | 1.2                       |
|            | Peoria High School (5013)       | 1943                         | 2.8             | 2.1                       |
|            | Cactus High School (5014)       | 1285                         | 3.3             | 1.1                       |
|            | Ironwood High School (5015)     | 1436                         | 1.3             | 0.8                       |
|            | Centennial High School (5016)   | 1575                         | 1.5             | 1                         |
|            | Sunrise Mountain High S (5017)  | 1548                         | 1.5             | 0.9                       |
|            | Peoria eCampus (81207)          | 2                            | n/a             | n/a                       |
|            | Raymond S. Kellis (85835)       | 340                          | 1.5             | 0.6                       |
| Phoenix Ed | ducation Manage (4340)          | 36                           | 8.3             | 8.3                       |
| C          | SABIS International (5515)      | 36                           | 8.3             | 8.3                       |
| Phoenix Sc | chool of Academ (6379)          | 182                          | 18.1            | 8.8                       |
| C          | Learning Institute, The (10814) | 140                          | 14.3            | 2.9                       |
| C          | Phoenix School Of Acade (6046)  | 42                           | 31              | 28.6                      |
|            | nion High Schoo (4286)          | 23242                        | 5.6             | 2.2                       |
|            | Alhambra High School (5436)     | 2492                         | 4.3             | 2.2                       |
|            | Trevor Browne High Scho (5437)  | 2333                         | 5.2             | 2.2                       |
|            | Camelback High School (5438)    | 2095                         | 7.2             | 3.3                       |
|            | Central High School (5439)      | 2099                         | 4.5             | 0.7                       |
|            | Carl Hayden High School (5440)  | 2012                         | 2.7             | 1.2                       |
|            | Maryvale High School (5441)     | 2215                         | 2.4             | 1.1                       |
|            | North High School (5442)        | 2204                         | 6.9             | 5.4                       |
|            | South Mountain High Sch (5443)  | 1987                         | 5.1             | 0.2                       |
|            | Homebound (6245)                | 29                           | 6.9             | 0                         |
|            | Metro Tech High School (6248)   | 2659                         | 2               | 0.3                       |
|            | Bostrom Alternative Cen (6249)  | 470                          | 41.1            | 5.5                       |
|            | Desiderata (6250)               | 92                           | 32.6            | 17.4                      |
|            | Cesar Chavez High Schoo (78847) | 2419                         | 6.1             | 4.1                       |
|            | 6 G ( / /                       | 33                           | ~               | · · · •                   |

| District<br>School                | High<br>School<br>Enrollment | Dropout<br>Rate | Status<br>Unknown<br>Rate |
|-----------------------------------|------------------------------|-----------------|---------------------------|
| Suns-Diamondback Educat (79617)   | 136                          | 27.2            | 2.2                       |
| Pima Accommodation Distr (4401)   | 362                          | 51.1            | 5.8                       |
| CAPE School-Juvenile (5654)       | 293                          | 53.2            | 5.1                       |
| CAPE School-Adult (5656)          | 69                           | 42              | 8.7                       |
| Pima County Board of Sup (4420)   | 176                          | 51.7            | 43.2                      |
| C Pima Vocational High Sc (6057)  | 176                          | 51.7            | 43.2                      |
| Pima Prevention Partners (79959)  | 130                          | 30              | 23.1                      |
| C Pima Partnership School (79960) | 130                          | 30              | 23.1                      |
| Pima Unified District (4220)      | 60                           | 1.7             | 1.7                       |
| Pima High School (4891)           | 60                           | 1.7             | 1.7                       |
| Pinal County Special Edu (4436)   | 12                           | 0               | n/a                       |
| Pinal County Special Ed (8009)    | 12                           | 0               | 0                         |
| Pinnacle Education-Casa (81011)   | 169                          | 33.7            | 21.9                      |
| C Pinnacle High School - (10750)  | 169                          | 33.7            | 21.9                      |
| Pinnacle Education-Kino, (81009)  | 154                          | 35.1            | 26.6                      |
| C Kino Academy (79621)            | 154                          | 35.1            | 26.6                      |
| Pinnacle Education-Mesa, (80999)  | 217                          | 40.6            | 28.1                      |
| C Pinnacle High School - (5464)   | 217                          | 40.6            | 28.1                      |
| Pinnacle Education-Tempe (81001)  | 1030                         | 26.7            | 14.5                      |
| C Pinnacle High School - (5463)   | 220                          | 40.9            | 38.2                      |
| C Pinnacle Virtual High S (81180) | 810                          | 22.8            | 8                         |
| Pinnacle Education-WMAA, (81003)  | 88                           | 39.8            | 26.1                      |
| C WestMark High School (79440)    | 88                           | 39.8            | 26.1                      |
| Pinnacle Education-WMCB, (79439)  | 105                          | 39              | 33.3                      |
| C Pinnacle Charter High S (79619) | 105                          | 39              | 33.3                      |
| Pinon Unified District (4390)     | 260                          | 23.8            | 16.2                      |
| Pinon High School (5613)          | 260                          | 23.8            | 16.2                      |
| Pointe Educational Servi (79455)  | 402                          | 2               | 1.7                       |
| C North Pointe Preparator (79456) | 228                          | 3.1             | 2.6                       |
| C Canyon Pointe Preparato (85460) | 174                          | 0.6             | 0.6                       |
| Precision Academy System (79217)  | 1053                         | 49.4            | 39.3                      |
| C Precision Academy Syste (10823) | 1053                         | 49.4            | 39.3                      |
| Premier Charter High Sch (79569)  | 368                          | 54.9            | 50                        |
| C Premier Charter High Sc (79570) | 368                          | 54.9            | 50                        |
| Prescott Unified Distric (4466)   | 1805                         | 4.4             | 3.3                       |
| Prescott High School (8135)       | 1805                         | 4.4             | 3.3                       |
| Presidio School (4425)            | 240                          | 15.4            | 4.2                       |
| C Presidio High School (5865)     | 240                          | 15.4            | 4.2                       |
| Primavera Technical Lear (79461)  | 328                          | 13.4            | 2.1                       |
| C Primavera Technical Lea (79463) | 6                            | n/a             | n/a                       |
| C Primavera - Online (81178)      | 322                          | 13.4            | 2.2                       |
| Queen Creek Unified Dist (4245)   | 665                          | 2               | 0.8                       |
| Queen Creek High School (5141)    | 665                          | 2               | 0.8                       |
| RSD Charter School, Inc. (81033)  | 176                          | 31.8            | 5.7                       |

| District     | School                          | High<br>School<br>Enrollment | Dropout<br>Rate | Status<br>Unknown<br>Rate |
|--------------|---------------------------------|------------------------------|-----------------|---------------------------|
| C            | Intelli-School Charter (10745)  | 176                          | 31.8            | 5.7                       |
| Rainbow A    | accommodation Sc (4386)         | 7                            | n/a             | n/a                       |
|              | Rainbow Accommodation S (7654)  | 7                            | n/a             | n/a                       |
| Ray Unifie   | d District (4438)               | 207                          | 3.9             | 1.4                       |
| ·            | Ray High School (5900)          | 207                          | 3.9             | 1.4                       |
| Red Mesa     | Unified Distric (4159)          | 118                          | 8.5             | 5.1                       |
|              | Red Mesa High School (4741)     | 118                          | 8.5             | 5.1                       |
| Renaissanc   | ee Educational (4166)           | 170                          | 14.7            | 10                        |
| C            | Renaissance Academy - S (10739) | 31                           | 9.7             | 6.5                       |
| C            | Renaissance Academy - M (10740) | 18                           | 11.1            | 11.1                      |
| C            | Renaissance Academy - A (10741) | 108                          | 18.5            | 12                        |
| C            | Renaissance Academy - H (78988) | 13                           | 0               | 0                         |
| Round Val    | ley Unified Dis (4155)          | 307                          | 9.8             | 4.6                       |
|              | Round Valley High Schoo (4721)  | 307                          | 9.8             | 4.6                       |
| SC Jensen    | Corporation, I (79951)          | 78                           | 32.1            | 11.5                      |
| C            | Intelli-School (79952)          | 78                           | 32.1            | 11.5                      |
| Saddle Mo    | untain Unified (4254)           | 29                           | 10.3            | n/a                       |
|              | Virtual Learning Academ (85820) | 29                           | 10.3            | 0                         |
| Safford Un   | ified District (4218)           | 598                          | 11.5            | 7.9                       |
|              | Safford High School (4884)      | 432                          | 3.2             | 2.1                       |
|              | Mt Graham High School (4885)    | 166                          | 33.1            | 22.9                      |
| Sahuarita l  | Unified Distri (4411)           | 942                          | 4.1             | 2.8                       |
|              | Sahuarita High School (5843)    | 942                          | 4.1             | 2.8                       |
| Salt River   | Pima-Maricopa (4320)            | 288                          | 25.7            | 24                        |
| C            | Salt River High School (5489)   | 288                          | 25.7            | 24                        |
| San Carlos   | Unified Distr (4210)            | 476                          | 21              | 20.8                      |
|              | San Carlos High School (4864)   | 476                          | 21              | 20.8                      |
| San Simon    | Unified Distri (4172)           | 12                           | 0               | n/a                       |
|              | San Simon School (4760)         | 12                           | 0               | 0                         |
| Sanders Un   | nified District (4156)          | 185                          | 5.9             | 5.4                       |
|              | Valley High School (4724)       | 185                          | 5.9             | 5.4                       |
| Santa Cruz   | z County Distri (85848)         | 37                           | 35.1            | 35.1                      |
|              | Pimeria Alta (85849)            | 37                           | 35.1            | 35.1                      |
| Santa Cruz   | v Valley Unifie (4458)          | 957                          | 5               | 2.5                       |
|              | Rio Rico High School (5966)     | 957                          | 5               | 2.5                       |
| Santa Cruz   | v Valley Union (4454)           | 559                          | 11.1            | 10.6                      |
|              | Santa Cruz Valley Union (5951)  | 559                          | 11.1            | 10.6                      |
| Scottsdale 1 | Educational E (79233)           | 122                          | 28.7            | 26.2                      |
| C            | SEES Charter School (78851)     | 122                          | 28.7            | 26.2                      |
| Scottsdale   | Unified Distr (4240)            | 6841                         | 1.3             | 0.9                       |
|              | Arcadia High School (5066)      | 1028                         | 1.7             | 1.5                       |
|              | Coronado High School (5067)     | 959                          | 2.6             | 2.2                       |
|              | Saguaro High School (5068)      | 1348                         | 0.4             | 0.2                       |
|              | (4 000)                         | 25                           | ~**             | v. <u>-</u>               |

| District            | School                          | High<br>School<br>Enrollment | Dropout<br>Rate | Status<br>Unknown<br>Rate |
|---------------------|---------------------------------|------------------------------|-----------------|---------------------------|
|                     | Chaparral High School (5069)    | 1372                         | 0.7             | 0.3                       |
|                     | Desert Mountain High Sc (5070)  | 2045                         | 0.8             | 0.4                       |
|                     | Sierra Vista Academy (79644)    | 89                           | 15.7            | 12.4                      |
| Sedona-Oak          | Creek Joint U (4467)            | 223                          | 4               | 2.2                       |
|                     | Sedona Red Rock High Sc (6085)  | 223                          | 4               | 2.2                       |
| Seligman Uni        | ified Distric (4472)            | 61                           | 1.6             | n/a                       |
|                     | Seligman High School (6105)     | 61                           | 1.6             | 0                         |
| Sequoia Char        | rter School, (6446)             | 226                          | 1.3             | 1.3                       |
| $\mathbf{C}$        | Sequoia Charter School (10849)  | 226                          | 1.3             | 1.3                       |
| Sequoia Choi        | ice Schools, (4329)             | 269                          | 44.2            | 37.5                      |
| $\mathbf{C}$        | Sequoia Choice School A (5500)  | 269                          | 44.2            | 37.5                      |
| Sequoia Rand        | ch School, LL (81052)           | 14                           | 0               | n/a                       |
| $\mathbf{C}$        | Sequoia Ranch (80480)           | 14                           | 0               | 0                         |
| Sequoia Scho        | ool for the D (81050)           | 15                           | 6.7             | 6.7                       |
| C                   | Sequoia School for the (79219)  | 15                           | 6.7             | 6.7                       |
| Shelby Schoo        | ol The (79131)                  | 20                           | 10              | 10                        |
| C                   | Shelby School, The (79132)      | 20                           | 10              | 10                        |
| Shonto Gove         | rning Board o (6353)            | 180                          | 12.2            | 8.3                       |
| C                   | Shonto Preparatory Tech (5653)  | 180                          | 12.2            | 8.3                       |
| Show Low Un         | nified Distric (4393)           | 373                          | 3.5             | 1.6                       |
|                     | Show Low High School (5632)     | 266                          | 2.3             | 0.8                       |
|                     | White Mountain Institut (79646) | 107                          | 6.5             | 3.7                       |
| Sierra Summ         | nit Academy (79643)             | 67                           | 16.4            | 14.9                      |
| C                   | Sierra Summit Academy (79648)   | 67                           | 16.4            | 14.9                      |
| Sierra Vista        | Unified Dis (4175)              | 2587                         | 2.8             | 1.8                       |
|                     | Buena High School (4783)        | 2587                         | 2.8             | 1.8                       |
| Skyline Tech        | nical High S (79084)            | 476                          | 25.8            | 16.4                      |
| C                   | Skyline Technical High (79092)  | 207                          | 21.7            | 16.9                      |
| C                   | Skyline West High Schoo (79612) | 269                          | 29              | 16                        |
| Snowflake U         | nified Distri (4391)            | 350                          | 2.9             | 2                         |
|                     | Snowflake High School (5618)    | 350                          | 2.9             | 2                         |
| Sonoran Desc        | ert School (78868)              | 129                          | 40.3            | 32.6                      |
| C                   | Sonoran Desert School (78869)   | 129                          | 40.3            | 32.6                      |
| <b>South Pointe</b> | Public Char (80989)             | 1077                         | 32.4            | 29.7                      |
| C                   | South Pointe High Schoo (80990) | 1077                         | 32.4            | 29.7                      |
| Southern Ari        | izona Communi (79000)           | 337                          | 17.5            | 13.6                      |
| C                   | Southern Arizona Commun (79028) | 337                          | 17.5            | 13.6                      |
| Southgate Ac        | eademy, Inc. (79085)            | 88                           | 3.4             | 1.1                       |
| C                   | Southgate Academy (79091)       | 88                           | 3.4             | 1.1                       |
| St David Uni        | fied Distric (4173)             | 39                           | 0               | n/a                       |
|                     | St David Elementary Sch (4761)  | 1                            | n/a             | n/a                       |
|                     | St David High School (4762)     | 38                           | 0               | 0                         |
| St Johns Unit       | fied Distric (4153)             | 124                          | 3.2             | 2.4                       |
|                     | St Johns High Schools (4711)    | 124                          | 3.2             | 2.4                       |

| District    | School                          | High<br>School<br>Enrollment | Dropout<br>Rate | Status<br>Unknown<br>Rate |
|-------------|---------------------------------|------------------------------|-----------------|---------------------------|
| StarShine A | Academy (85807)                 | 49                           | 24.5            | 20.4                      |
| C           | StarShine Academy (80475)       | 49                           | 24.5            | 20.4                      |
| Success Sch | nool (79453)                    | 197                          | 7.1             | 5.6                       |
| C           | Arizona Charter Academy (79454) | 97                           | 8.2             | 7.2                       |
| C           | Prescott Valley School (80004)  | 100                          | 6               | 4                         |
| Summit Pu   | blic Charter Hi (79876)         | 782                          | 37.7            | 35                        |
| C           | Summit High School (10749)      | 782                          | 37.7            | 35                        |
| Sun Valley  | Public Charte (79877)           | 1266                         | 40.3            | 25                        |
| C           | Sun Valley High School (6347)   | 1266                         | 40.3            | 25                        |
| Sunnyside   | Charter and Mo (79912)          | 3                            | n/a             | n/a                       |
| C           | Sunnyside Charter and M (79913) | 3                            | n/a             | n/a                       |
| Sunnyside   | Unified Distri (4407)           | 3812                         | 9.1             | 7                         |
| ·           | Desert View High School (5826)  | 1503                         | 7.7             | 4.5                       |
|             | Sunnyside High School (5827)    | 2019                         | 5.5             | 4.2                       |
|             | S.T.A.R. Academic Cente (6288)  | 290                          | 41.4            | 39.3                      |
| Superior So | chool (79451)                   | 96                           | 8.3             | 5.2                       |
| C           | Superior School (79452)         | 96                           | 8.3             | 5.2                       |
| Superior U  | nified School (4440)            | 134                          | 3.7             | 3                         |
| •           | Superior Senior High Sc (5907)  | 134                          | 3.7             | 3                         |
| TLC Chart   | ter Schools, Inc (79428)        | 20                           | 0               | n/a                       |
| C           | Transformational Learni (79433) | 20                           | 0               | 0                         |
| Tanque Ve   | rde Unified Dis (4408)          | 84                           | 0               | n/a                       |
| -           | Emily Gray Junior High (5828)   | 84                           | 0               | 0                         |
| Telesis Cen | eter for Learn (79218)          | 67                           | 4.5             | 1.5                       |
| C           | Telesis Preparatory Aca (78857) | 67                           | 4.5             | 1.5                       |
| Tempe Acc   | relerated Public (79878)        | 513                          | 17.5            | 7.8                       |
| C           | Tempe Accelerated High (6349)   | 513                          | 17.5            | 7.8                       |
| Tempe Pre   | paratory Academ (4361)          | 200                          | 0               | n/a                       |
| C           | Tempe Preparatory Acade (5549)  | 200                          | 0               | 0                         |
| Tempe Uni   | on High School (4287)           | 9264                         | 1.4             | 1.2                       |
| •           | Tempe High School (5444)        | 1116                         | 0.4             | 0.4                       |
|             | Mcclintock High School (5445)   | 1377                         | 0.4             | 0.1                       |
|             | Marcos De Niza High Sch (5446)  | 1405                         | 0.9             | 0.4                       |
|             | Corona Del Sol High Sch (5447)  | 2032                         | 0.5             | 0.3                       |
|             | Mountain Pointe High Sc (5448)  | 1599                         | 0.3             | 0.3                       |
|             | Desert Vista High Schoo (5449)  | 1436                         | 0.5             | 0.4                       |
|             | Compadre High School (5450)     | 299                          | 28.8            | 26.4                      |
| Thatcher U  | Unified Distric (4219)          | 183                          | 1.6             | 1.6                       |
|             | Thatcher High School (4889)     | 183                          | 1.6             | 1.6                       |
| Tolleson Ui | nion High Scho (4288)           | 6297                         | 5.1             | 3.5                       |
|             | Tolleson Union High Sch (5452)  | 1925                         | 6.2             | 5.4                       |
|             | Westview High School (5453)     | 2394                         | 3.4             | 2                         |
|             | La Joya Community High (80051)  | 1573                         | 7.2             | 4.1                       |
|             |                                 | 37                           | · ·-            |                           |

| District           | School                          | High<br>School<br>Enrollment | Dropout<br>Rate | Status<br>Unknown<br>Rate |
|--------------------|---------------------------------|------------------------------|-----------------|---------------------------|
|                    | Copper Canyon High Scho (85810) | 405                          | 2               | 1.5                       |
| Tombstone l        | Unified Distri (4168)           | 171                          | 4.1             | 1.8                       |
|                    | Tombstone High School (4751)    | 171                          | 4.1             | 1.8                       |
| Tri-City Vo/       | Tech High Sc (79485)            | 82                           | 25.6            | 15.9                      |
| C                  | Tri-City Vo/Tech High S (79486) | 82                           | 25.6            | 15.9                      |
| Tuba City U        | nified Distri (4197)            | 1125                         | 9.2             | 6.9                       |
|                    | Tuba City High School (4838)    | 1040                         | 6.7             | 5                         |
|                    | Tuba City Alternative S (78916) | 85                           | 38.8            | 30.6                      |
| Tucson Acce        | elerated Publi (79880)          | 548                          | 26.6            | 14.8                      |
| $\mathbf{C}$       | Tucson Accelerated High (6350)  | 548                          | 26.6            | 14.8                      |
| Tucson Prep        | paratory Schoo (6374)           | 168                          | 45.2            | 42.3                      |
| $\mathbf{C}$       | Tucson Preparatory Scho (5892)  | 168                          | 45.2            | 42.3                      |
| Tucson Sma         | ll School Proj (85448)          | 84                           | 8.3             | 2.4                       |
| $\mathbf{C}$       | City High School (85451)        | 84                           | 8.3             | 2.4                       |
| <b>Tucson Unif</b> | ied District (4403)             | 16334                        | 3.7             | 2                         |
|                    | Catalina High Magnet Sc (5756)  | 1461                         | 1.4             | 0.4                       |
|                    | Cholla High Magnet Scho (5757)  | 1563                         | 4.8             | 3.3                       |
|                    | Palo Verde High Magnet (5758)   | 1421                         | 0.8             | 0.1                       |
|                    | Pueblo High Magnet Scho (5759)  | 1761                         | 4.7             | 3                         |
|                    | Rincon High School (5760)       | 1139                         | 2.3             | 1.6                       |
|                    | Sabino High School (5761)       | 1553                         | 1.8             | 0.4                       |
|                    | Sahuaro High School (5762)      | 1780                         | 1.1             | 0.4                       |
|                    | Santa Rita High School (5763)   | 1170                         | 1.6             | 0.6                       |
|                    | Tucson Magnet High Scho (5764)  | 2694                         | 1.5             | 0.9                       |
|                    | PACE Alternative (5765)         | 39                           | 23.1            | 17.9                      |
|                    | University High School (5766)   | 613                          | 0.5             | 0                         |
|                    | Howenstine High School (5767)   | 182                          | 1.6             | 1.1                       |
|                    | Project More High Schoo (6264)  | 247                          | 33.6            | 0                         |
|                    | Pass Alternative High S (6271)  | 182                          | 37.4            | 31.3                      |
|                    | Teenage Parent Program (6272)   | 190                          | 32.6            | 30                        |
|                    | Aztec Middle College (6274)     | 40                           | 12.5            | 7.5                       |
|                    | Downtown Alternative Hi (6275)  | 86                           | 2.3             | 2.3                       |
|                    | Southwest Alternative H (6277)  | 59                           | 16.9            | 10.2                      |
|                    | Aztec Middle College - (79015)  | 36                           | 13.9            | 8.3                       |
|                    | Art Works Academy (79314)       | 29                           | 10.3            | 0                         |
|                    | Mary Meredith High Scho (79329) | 16                           | 12.5            | 6.3                       |
|                    | Direct Link II (80037)          | 38                           | 28.9            | 18.4                      |
|                    | Aztec Middle College No (81196) | 32                           | 31.3            | 0                         |
|                    | TUSD - Distance Learnin (85924) | 3                            | n/a             | n/a                       |
|                    | an League, Inc (4434)           | 89                           | 32.6            | 21.3                      |
| C                  | Tucson Urban League Aca (5889)  | 89                           | 32.6            | 21.3                      |
|                    | th Development (4422)           | 203                          | 25.1            | 23.2                      |
| C                  | Alternative Computerize (5861)  | 203                          | 25.1            | 23.2                      |
| Vail Unified       | District (4413)                 | 1882                         | 2.6             | 1.5                       |

| District School  | High<br>School<br>Enrollment | Dropout<br>Rate | Status<br>Unknown<br>Rate |
|--|------------------------------|-----------------|---------------------------|
| C The Vail High School (10855)                                   | 171                          | 1.8             | 0.6                       |
| Cienega High School (79721)                                      | 1633                         | 1.6             | 0.7                       |
| Pantano High School (84665)                                      | 78                           | 25.6            | 20.5                      |
| Valley Academy for Caree (79397)                                 | 1394                         | 0.4             | 0.1                       |
| Mingus Union High Schoo (79398)                                  | 736                          | 0.1             | 0.1                       |
| Camp Verde Unified Scho (79625)                                  | 308                          | 1               | 0.3                       |
| Sedona-Oak Creek Joint (79626)                                   | 350                          | 0.6             | 0                         |
| Valley Union High School (4190)                                  | 134                          | 3               | 1.5                       |
| Valley Union High Schoo (4800)                                   | 134                          | 3               | 1.5                       |
| Vechij Himdag Alternativ (4455)                                  | 118                          | 35.6            | 30.5                      |
| C Vechij Himdag Mashchama (5952)                                 | 118                          | 35.6            | 30.5                      |
| Veritas Preparatory Acad (80992)                                 | 58                           | 3.4             | n/a                       |
| C Veritas Preparatory Aca (80994)                                | 58                           | 3.4             | 0                         |
| Victory High School, Inc (4358)                                  | 44                           | 0               | n/a                       |
| C Victory High School - C (78822)                                | 44                           | 0               | 0                         |
| Vision Charter Schools, (4430)                                   | 63                           | 4.8             | 3.2                       |
| C Vision Charter School (5871)                                   | 63                           | 4.8             | 3.2                       |
| Vista Charter School (79907)                                     | 1 <b>00</b>                  |                 | n/a                       |
| C Midtown High School (80385)                                    | 100                          | <b>0</b><br>0   | 0                         |
|  | 1180                         | 41.9            | 39.1                      |
| West Phoenix Public Char (79879)  West Phoenix High Schoo (6248) |                              | 41.9            | <b>39.1</b> 39.1          |
| C West Phoenix High Schoo (6348)                                 | 1180                         |                 |                           |
| West-MEC - Western Maric (80923)                                 | <b>7692</b>                  | 0.4             | 0.3                       |
| West-MEC - Centennial H (81148)                                  | 759                          | 0               | 0                         |
| West-MEC - Ironwood Hig (81149)                                  | 896                          | 0               | 0                         |
| West-MEC - Cactus High (81150)                                   | 618                          | 0               | 0                         |
| West-MEC - Peoria High (81151)                                   | 888                          | 1.9             | 1.4                       |
| West-MEC - Sunrise Moun (81152)                                  | 956                          | 0.1             | 0.1                       |
| West-MEC - Dysart High (81153)                                   | 482                          | 0               | 0                         |
| West-MEC - Willow Canyo (81154)                                  | 129                          | 0               | 0                         |
| West-MEC - Millennium H (81155)                                  | 827                          | 0.2             | 0.2                       |
| West-MEC - Desert Edge (81156)                                   | 295                          | 0               | 0                         |
| West-MEC - Agua Fria Hi (81157)                                  | 586                          | 0.2             | 0.2                       |
| West-MEC - Buckeye Unio (81158)                                  | 712                          | 0.8             | 0.7                       |
| West-MEC - Estrella Foo (81159)                                  | 305                          | 0.7             | 0.7                       |
| West-MEC - Raymond S. K (85867)                                  | 176                          | 0               | 0                         |
| West-MEC - Virtual Lear (86309)                                  | 63                           | 0               | 0                         |
| Westwind Children's Serv (6363)                                  | 237                          | 5.5             | 4.2                       |
| C Westwind Preparatory Ac (5556)                                 | 237                          | 5.5             | 4.2                       |
| Whiteriver Unified Distr (4394)                                  | 1024                         | 18.3            | 17.9                      |
| Alchesay High School (5637)                                      | 1024                         | 18.3            | 17.9                      |
| Wickenburg Unified Distr (4236)                                  | 649                          | 7.9             | 2.6                       |
| Wickenburg High School (4987)                                    | 591                          | 5.4             | 2.9                       |
| Wickenburg Alternative (4988)                                    | 58                           | 32.8            | 0                         |
|  | 30                           |                 |                           |

| District    |                                 | High<br>School | Dropout | Status<br>Unknown |
|-------------|---------------------------------|----------------|---------|-------------------|
|             | School                          | Enrollment     | Rate    | Rate              |
| Willcox Uni | fied District (4170)            | 249            | 2.8     | 2.4               |
|             | Willcox High School (4757)      | 249            | 2.8     | 2.4               |
| Williams Un | nified Distric (4193)           | 143            | 0       | n/a               |
|             | Williams High School (4823)     | 143            | 0       | 0                 |
| Wilson Char | rter High Scho (6370)           | 408            | 8.8     | 7.6               |
| C           | Wilson Charter High Sch (6371)  | 408            | 8.8     | 7.6               |
| Window Ro   | ck Unified Dist (4154)          | 237            | 11.8    | 11.4              |
|             | Window Rock High School (4717)  | 237            | 11.8    | 11.4              |
| Winslow Un  | ified District (4387)           | 364            | 6.6     | 4.4               |
|             | Winslow High School (5604)      | 364            | 6.6     | 4.4               |
| YCFA Achie  | eve Academy dba (79955)         | 208            | 9.1     | 5.8               |
| C           | YCFA Achieve Academy (79956)    | 208            | 9.1     | 5.8               |
| Yavapai Acc | commodation Sc (79379)          | 85             | 24.7    | 8.2               |
|             | Yavapai County High Sch (79380) | 85             | 24.7    | 8.2               |
| Young Elem  | entary Distric (4213)           | 23             | 0       | n/a               |
|             | Young Teaching High Sch (4875)  | 23             | 0       | 0                 |
| Yuma Priva  | te Industry Co (4509)           | 183            | 35      | 0.5               |
| C           | Educational Opportunity (6193)  | 183            | 35      | 0.5               |
| Yuma Union  | n High School D (4507)          | 9515           | 5.4     | 4.1               |
|             | Yuma High School (6189)         | 2568           | 2.8     | 1.2               |
|             | Kofa High School (6190)         | 2141           | 6.5     | 4.8               |
|             | Cibola High School (6191)       | 2501           | 3       | 2.4               |
|             | Vista Alternative Schoo (6302)  | 482            | 29.5    | 26.8              |
|             | San Luis High School (80409)    | 1823           | 4.8     | 3.8               |
|             |                                 |                |         |                   |

Table 10 contains the alphabetical listing of districts and schools that provide instruction in grades 7 and 8, dropout rates for districts and schools, and the status unknown rates for districts included in the state calculations. Charter schools are designated with a "C" character. All schools and districts are shown with the unique entity code assigned by the ADE.

Please note the sum of school enrollment may be greater than the district enrollment because the school level dropout rate formula takes into consideration student migration between schools in the same district. Also, in accordance with the Family Educational Rights and Privacy Act of 1974, data pertaining to fewer than ten students have been replaced with an asterisk (\*) to protect student privacy.

Table 10: 2004-2005 District/School Dropout Rates Grades 7 through 8 Included in State Calculations

| District     | School                          | Elementary<br>Enrollment | Dropout<br>Rate | Status<br>Unknown<br>Rate |
|--------------|---------------------------------|--------------------------|-----------------|---------------------------|
| 4-Winds A    | Academy, Incorpo (79998)        | 18                       | 0               | 0                         |
| $\mathbf{C}$ | 4-Winds Academy (79999)         | 18                       | 0               | 0                         |
| Academy      | Of Excellence, I (4296)         | 38                       | 5.3             | 2.6                       |
| C            | Academy Of Excellence (5461)    | 32                       | 3.1             | 3.1                       |
| C            | Academy of Excellence - (85863) | 6                        | n/a             | n/a                       |
| Academy      | of Arizona (79052)              | 73                       | 6.8             | 6.8                       |
| C            | Academy of Arizona - Ma (79124) | 65                       | 6.2             | 6.2                       |
| C            | Academy of Arizona - No (84309) | 8                        | n/a             | n/a                       |
| Academy      | of Hope, The (79075)            | 12                       | 0               | 0                         |
| $\mathbf{C}$ | Academy of Hope (79101)         | 12                       | 0               | 0                         |
| Academy      | of Math and Scie (79961)        | 62                       | 0               | 0                         |
| $\mathbf{C}$ | Academy of Math and Sci (79094) | 62                       | 0               | 0                         |
| Academy      | of Tucson, Inc. (78897)         | 104                      | 0               | 0                         |
| $\mathbf{C}$ | Academy of Tucson Middl (79986) | 104                      | 0               | 0                         |
| Accelerat    | ed Learning Cha (78830)         | 16                       | 0               | 0                         |
| $\mathbf{C}$ | Accelerated Learning Ch (78832) | 16                       | 0               | 0                         |
| Accelerat    | ed Learning Lab (6364)          | 34                       | 0               | 0                         |
| $\mathbf{C}$ | Accelerated Learning La (5891)  | 34                       | 0               | 0                         |
| Acclaim (    | Charter School (4325)           | 72                       | 1.4             | 1.4                       |
| C            | ACCLAIM Charter School (5496)   | 72                       | 1.4             | 1.4                       |
| Advanced     | Education Servi (79550)         | 36                       | 0               | 0                         |
| $\mathbf{C}$ | Solon Senior Academy Ch (79553) | 36                       | 0               | 0                         |
| Aguila El    | ementary Distri (4249)          | 36                       | 0               | 0                         |
|              | Aguila Elementary Schoo (5187)  | 36                       | 0               | 0                         |
| Ajo Unific   | ed District (4409)              | 100                      | 3               | 2                         |

| District School                   | Elementary<br>Enrollment | Dropout<br>Rate | Status<br>Unknown<br>Rate |
|-----------------------------------|--------------------------|-----------------|---------------------------|
| Ajo Middle School (85841)         | 100                      | 3               | 2                         |
| Alhambra Elementary Dist (4280)   | 3024                     | 1               | 1                         |
| Alhambra Traditional Sc (5381)    | 101                      | 0               | 0                         |
| Andalucia Middle School (5382)    | 468                      | 1.3             | 1.3                       |
| Barcelona Middle School (5384)    | 378                      | 1.1             | 1.1                       |
| Catalina Ventura School (5385)    | 577                      | 0.2             | 0.2                       |
| Cordova Middle School (5386)      | 329                      | 0               | 0                         |
| Granada East School (5387)        | 520                      | 0.6             | 0.6                       |
| Montebello School (5389)          | 202                      | 0               | 0                         |
| R E Simpson School (5391)         | 440                      | 3.4             | 3.4                       |
| Sevilla West School (79203)       | 13                       | 7.7             | 7.7                       |
| Allen-Cochran Enterprise (4347)   | 37                       | 0               | 0                         |
| C Center for Educational (5521)   | 37                       | 0               | 0                         |
| Allsport Enterprises, In (81031)  | 86                       | 9.3             | 8.1                       |
| C Allsports Academy (79681)       | 86                       | 9.3             | 8.1                       |
| Alpine Elementary Distri (4161)   | 12                       | 0               | 0                         |
| Alpine Elementary Schoo (4743)    | 12                       | 0               | 0                         |
| Altar Valley Elementary (4418)    | 186                      | 1.1             | 0.5                       |
| Altar Valley Middle Sch (5859)    | 186                      | 1.1             | 0.5                       |
| American Basic Schools L (79215)  | 4                        | n/a             | n/a                       |
| C Burke Basic School (78788)      | 4                        | n/a             | n/a                       |
| American Heritage Academ (6365)   | 72                       | 0               | 0                         |
| C American Heritage Acade (6366)  | 72                       | 0               | 0                         |
| Amphitheater Unified Dis (4406)   | 2691                     | 1.4             | 0.9                       |
| Coronado K-8 School (5799)        | 410                      | 1.5             | 0.5                       |
| Rillito Center (5803)             | 8                        | n/a             | n/a                       |
| La Cima Middle School (5804)      | 474                      | 2.1             | 1.7                       |
| Amphitheater Middle Sch (5805)    | 588                      | 3.6             | 2.2                       |
| Lawrence W Cross Middle (5806)    | 686                      | 0.1             | 0.1                       |
| Richard B Wilson Jr Sch (5807)    | 528                      | 0               | 0                         |
| Apache Elementary Distri (4178)   | 1                        | n/a             | n/a                       |
| Apache Elementary Schoo (4786)    | 1                        | n/a             | n/a                       |
| Apache Junction Unified (4443)    | 934                      | 1               | 0.9                       |
| Desert Shadows Middle S (5923)    | 408                      | 0.7             | 0.7                       |
| Thunder Mountain Middle (5924)    | 494                      | 0.4             | 0.2                       |
| Mountain Shadows Educat (80091)   | 34                       | 11.8            | 11.8                      |
| Apex Public Charter Acad (79871)  | 28                       | 3.6             | 3.6                       |
| C Apex Academy (79177)            | 28                       | 3.6             | 3.6                       |
| Aprender Tucson (79426)           | 99                       | 2               | 2                         |
| C Southside Community Sch (79432) | 99                       | 2               | 2                         |
| Arizona Academy of Scien (6378)   | 21                       | 4.8             | 0                         |
| C Arizona Academy of Scie (10755) | 21                       | 4.8             | 0                         |
| Arizona Community Develo (79947)  | 167                      | 0.6             | 0.6                       |

| District School                   | Elementary<br>Enrollment | Dropout<br>Rate | Status<br>Unknown<br>Rate |
|-----------------------------------|--------------------------|-----------------|---------------------------|
| C La Paloma Academy (79950)       | 73                       | 0               | 0                         |
| C La Paloma Academy (Lake (81187) | 94                       | 1.1             | 1.1                       |
| Arizona School For The A (4345)   | 124                      | 0               | 0                         |
| C Arizona School For The (5519)   | 124                      | 0               | 0                         |
| Arizona Up Grade Academy (85456)  | 20                       | 10              | 5                         |
| C Arizona Upgrade Academy (85457) | 20                       | 10              | 5                         |
| Arlington Elementary Dis (4274)   | 46                       | 0               | 0                         |
| Arlington Elementary Sc (5354)    | 46                       | 0               | 0                         |
| Ascending Roots Scholast (79948)  | 27                       | 0               | 0                         |
| C Ascending Roots Scholas (79949) | 27                       | 0               | 0                         |
| Ash Creek Elementary Dis (4187)   | 8                        | n/a             | n/a                       |
| Ash Creek Elementary (4797)       | 8                        | n/a             | n/a                       |
| Ash Fork Joint Unified D (4471)   | 36                       | 2.8             | 2.8                       |
| Ash Fork Middle School (6102)     | 36                       | 2.8             | 2.8                       |
| Avondale Elementary Dist (4272)   | 1067                     | 2.1             | 2                         |
| Avondale Middle School (5350)     | 808                      | 2.5             | 2.5                       |
| Wildflower School (78924)         | 75                       | 2.7             | 1.3                       |
| Desert Star (79670)               | 81                       | 0               | 0                         |
| Desert Thunder (79792)            | 103                      | 0               | 0                         |
| BASIS School, Inc. (6361)         | 131                      | 0               | 0                         |
| C BASIS Tucson (6065)             | 131                      | 0               | 0                         |
| Back-to-Basics School (81022)     | 35                       | 8.6             | 5.7                       |
| C Horizons Back-to-Basics (81023) | 35                       | 8.6             | 5.7                       |
| Bagdad Unified District (4468)    | 52                       | 0               | 0                         |
| Bagdad High School (6089)         | 52                       | 0               | 0                         |
| Ball Charter School (Hea (4294)   | 97                       | 0               | 0                         |
| C Hearn Academy, The - A (10730)  | 97                       | 0               | 0                         |
| Ball Charter Schools (Do (79204)  | 73                       | 0               | 0                         |
| C Dobson Academy, The - A (10729) | 73                       | 0               | 0                         |
| Balsz Elementary Distric (4268)   | 597                      | 1               | 0.8                       |
| Balsz School (5319)               | 195                      | 1.5             | 1                         |
| David Crockett School (5320)      | 122                      | 0               | 0                         |
| Griffith Elementary Sch (5321)    | 134                      | 2.2             | 2.2                       |
| Orangedale Elementary S (5322)    | 148                      | 0               | 0                         |
| Basis School, Inc Sco (81078)     | 87                       | 0               | 0                         |
| C Basis Scottsdale (81079)        | 87                       | 0               | 0                         |
| Beaver Creek Elementary (4481)    | 72                       | 2.8             | 1.4                       |
| Beaver Creek School (6116)        | 72                       | 2.8             | 1.4                       |
| Benjamin Franklin Charte (4355)   | 126                      | 0               | 0                         |
| C Benjamin Franklin Chart (5537)  | 126                      | 0               | 0                         |
| Benson Unified School Di (79226)  | 148                      | 0               | 0                         |
| Benson Middle School (4794)       | 148                      | 0               | 0                         |

| District School                   | Elementary<br>Enrollment | Dropout<br>Rate | Status<br>Unknown<br>Rate |
|-----------------------------------|--------------------------|-----------------|---------------------------|
| Bisbee Unified District (4169)    | 136                      | 1.5             | 0.7                       |
| Lowell School (4753)              | 136                      | 1.5             | 0.7                       |
| Blue Ridge Unified Distr (4397)   | 415                      | 0.5             | 0.5                       |
| Blue Ridge Jr High Scho (5647)    | 415                      | 0.5             | 0.5                       |
| Bonita Elementary Distri (4224)   | 21                       | 0               | 0                         |
| Bonita Elementary Schoo (4896)    | 21                       | 0               | 0                         |
| Bouse Elementary Distric (4513)   | 12                       | 0               | 0                         |
| Bouse Elementary School (6201)    | 12                       | 0               | 0                         |
| Bowie Unified District (4171)     | 14                       | 7.1             | 7.1                       |
| Bowie High School (4759)          | 14                       | 7.1             | 7.1                       |
| Buckeye Elementary Distr (4269)   | 459                      | 2.4             | 2.4                       |
| Buckeye Elementary Scho (5323)    | 378                      | 2.1             | 2.1                       |
| Bales Elementary School (81110)   | 81                       | 3.7             | 3.7                       |
| Bullhead City Elementary (4378)   | 884                      | 4.2             | 3.8                       |
| Bullhead City Jr High S (5587)    | 471                      | 7               | 6.4                       |
| Fox Creek Jr High Schoo (6048)    | 413                      | 1               | 1                         |
| CAFA, Inc., dba Classics (79971)  | 54                       | 1.9             | 1.9                       |
| C Classics and Four Arts (79972)  | 22                       | 4.5             | 4.5                       |
| C Learning Foundation Per (81102) | 32                       | 0               | 0                         |
| Camp Verde Unified Distr (4470)   | 247                      | 0               | 0                         |
| Camp Verde Middle Schoo (6099)    | 247                      | 0               | 0                         |
| Canon Elementary Distric (4484)   | 50                       | 0               | 0                         |
| Canon School (6119)               | 50                       | 0               | 0                         |
| Carden Elementary School (79055)  | 21                       | 0               | 0                         |
| C Carden Traditional Scho (80463) | 21                       | 0               | 0                         |
| Carden of Tucson, Inc. (78858)    | 30                       | 0               | 0                         |
| C Carden of Tucson (78859)        | 30                       | 0               | 0                         |
| Career Success Schools (79047)    | 30                       | 10              | 6.7                       |
| C Career Success School - (80050) | 30                       | 10              | 6.7                       |
| Carmel Community, Inc. (4333)     | 18                       | 11.1            | 11.1                      |
| C Carmel Community Arts a (5505)  | 18                       | 11.1            | 11.1                      |
| Carpe Diem Collegiate Hi (80001)  | 111                      | 0               | 0                         |
| C Carpe Diem Academy (80002)      | 111                      | 0               | 0                         |
| Cartwright Elementary Di (4282)   | 4142                     | 2.7             | 2.6                       |
| Desert Sands Middle Sch (5406)    | 991                      | 2.2             | 2.2                       |
| Frank Borman Middle Sch (5407)    | 1005                     | 3               | 2.9                       |
| Estrella Middle School (5411)     | 1105                     | 2.6             | 2.6                       |
| Flor Del Sol (5416)               | 10                       | 0               | 0                         |
| Atkinson Middle School (78980)    | 1033                     | 3.1             | 2.6                       |
| Homebound (79834)                 | 2                        | n/a             | n/a                       |
| Casa Blanca Middle Schoo (4456)   | 119                      | 5               | 5                         |
| C Vah-Ki Middle School (5953)     | 119                      | 5.0             | 5.0                       |
| Casa Grande Elementary D (4446)   | 1353                     | 3.5             | 1.1                       |

| District School                   | Elementary<br>Enrollment | Dropout<br>Rate | Status<br>Unknown<br>Rate |
|-----------------------------------|--------------------------|-----------------|---------------------------|
| Casa Grande Middle Scho (5934)    | 709                      | 2.3             | 1                         |
| Cactus Middle School (79692)      | 649                      | 4.9             | 1.2                       |
| Catalina Foothills Unifi (4410)   | 868                      | 0.2             | 0.2                       |
| Orange Grove Middle Sch (5834)    | 461                      | 0.4             | 0.4                       |
| Esperero Canyon Middle (5837)     | 407                      | 0               | 0                         |
| Cave Creek Unified Distr (4244)   | 877                      | 0               | 0                         |
| Desert Arroyo Middle Sc (5135)    | 479                      | 0               | 0                         |
| Sonoran Trails Middle S (78911)   | 398                      | 0               | 0                         |
| Cedar Unified District (4395)     | 106                      | 0.9             | 0.9                       |
| Jeddito School (5638)             | 106                      | 0.9             | 0.9                       |
| Cesar Chavez Middle Scho (78884)  | 66                       | 6.1             | 3                         |
| C Cesar Chavez Middle Sch (78885) | 66                       | 6.1             | 3                         |
| Chandler Unified Distric (4242)   | 4546                     | 0.5             | 0.3                       |
| Pathways Learning Cente (10866)   | 53                       | 18.9            | 15.1                      |
| Willis Junior High Scho (5110)    | 1127                     | 0.5             | 0.1                       |
| John M Andersen Jr High (5123)    | 1042                     | 0.3             | 0.2                       |
| Bogle Junior High Schoo (5125)    | 941                      | 0               | 0                         |
| Santan K-8 (79634)                | 1384                     | 0.2             | 0.2                       |
| Chinle Unified District (4158)    | 735                      | 4.8             | 4.6                       |
| Chinle Junior High Scho (4731)    | 581                      | 5.3             | 5.2                       |
| Many Farms Elementary S (4734)    | 93                       | 1.1             | 1.1                       |
| Tsaile Elementary Schoo (4735)    | 99                       | 3               | 3                         |
| Chino Valley Unified Dis (4474)   | 486                      | 0.6             | 0.4                       |
| Heritage Middle School (6109)     | 486                      | 0.6             | 0.4                       |
| Choice Education and Dev (79981)  | 123                      | 0               | 0                         |
| C Arizona Conservatory fo (79982) | 123                      | 0               | 0                         |
| Cholla Academy (5186)             | 49                       | 2               | 2                         |
| C Westland School (10801)         | 49                       | 2               | 2                         |
| Clarkdale-Jerome Element (4486)   | 91                       | 1.1             | 1.1                       |
| Clarkdale-Jerome Elemen (6122)    | 91                       | 1.1             | 1.1                       |
| Clifton Unified District (4229)   | 33                       | 0               | 0                         |
| Laugharn Elementary Sch (4904)    | 33                       | 0               | 0                         |
| Cochise Community Develo (81027)  | 37                       | 10.8            | 2.7                       |
| C The Berean Schools (81028)      | 37                       | 10.8            | 2.7                       |
| Cochise Elementary Distr (4177)   | 17                       | 0               | 0                         |
| Cochise Elementary Scho (4785)    | 17                       | 0               | 0                         |
| Cochise Private Industry (4191)   | 49                       | 6.1             | 2                         |
| C Center for Academic Suc (85876) | 49                       | 6.1             | 2                         |
| Coconino County Regional (10386)  | 9                        | n/a             | n/a                       |
| Juvenile Detention Educ (78915)   | 9                        | n/a             | n/a                       |
| Colorado City Unified Di (4370)   | 53                       | 1.9             | 0                         |
| Colorado City Jr High S (5568)    | 53                       | 1.9             | 0                         |

| District  | t<br>School                     | Elementary<br>Enrollment | Dropout<br>Rate | Status<br>Unknown<br>Rate |
|-----------|---------------------------------|--------------------------|-----------------|---------------------------|
| Concho E  | llementary Distri (4160)        | 38                       | 0               | 0                         |
|           | Concho Elementary Schoo (4742)  | 38                       | 0               | 0                         |
| Congress  | Elementary Dist (4479)          | 29                       | 0               | 0                         |
|           | Congress Elementary Sch (6114)  | 29                       | 0               | 0                         |
| Continent | tal Elementary D (4416)         | 58                       | 0               | 0                         |
|           | Continental Elementary (5855)   | 58                       | 0               | 0                         |
| Coolidge  | Unified Distric (4442)          | 567                      | 4.1             | 3                         |
|           | McCray Elementary (5914)        | 1                        | n/a             | n/a                       |
|           | HoHoKam Middle School (5915)    | 435                      | 5.1             | 3.7                       |
|           | San Tan Heights Element (80440) | 135                      | 0.7             | 0.7                       |
| Cortez Pa | rk Charter Midd (79988)         | 111                      | 1.8             | 1.8                       |
| C         | Cortez Park Charter Mid (79989) | 111                      | 1.8             | 1.8                       |
| Cottonwo  | od-Oak Creek Ele (4487)         | 591                      | 1.2             | 0.2                       |
|           | Cottonwood Middle Schoo (6124)  | 506                      | 0.8             | 0                         |
|           | Oak Creek School (6125)         | 86                       | 3.5             | 1.2                       |
| Crane Ele | ementary Distric (4501)         | 1372                     | 0.7             | 0.1                       |
|           | Crane Middle School (6172)      | 828                      | 1               | 0.1                       |
|           | Centennial Middle Schoo (78935) | 544                      | 0.2             | 0                         |
| Creightor | n Elementary Dis (4263)         | 1603                     | 4.9             | 1.1                       |
|           | Creighton Elementary Sc (5283)  | 224                      | 6.3             | 0.9                       |
|           | Larry C Kennedy School (5284)   | 213                      | 5.6             | 1.9                       |
|           | Loma Linda Elementary S (5285)  | 238                      | 3.4             | 1.3                       |
|           | William T Machan Elemen (5286)  | 171                      | 14              | 0.6                       |
|           | Papago School (5288)            | 242                      | 2.9             | 1.7                       |
|           | Squaw Peak Elementary S (5289)  | 220                      | 1.4             | 0.5                       |
|           | Gateway School (6023)           | 136                      | 2.9             | 0                         |
|           | Excelencia School (79285)       | 165                      | 3.6             | 1.8                       |
| Crown Ki  | ing Elementary Di (4483)        | 1                        | n/a             | n/a                       |
|           | Crown King Elementary S (6118)  | 1                        | n/a             | n/a                       |
| D.W. Hig  | gins Institute (4326)           | 48                       | 4.2             | 4.2                       |
| C         | D.W. Higgins Institute (5497)   | 48                       | 4.2             | 4.2                       |
| DCS Part  | ner, Inc. dba De (4328)         | 20                       | 0               | 0                         |
| C         | Destiny Community Schoo (5499)  | 20                       | 0               | 0                         |
| Daisy Edu | ucation Corporat (79049)        | 148                      | 2.7             | 2                         |
| C         | Sonoran Science Academy (79127) | 132                      | 0.8             | 0                         |
| C         | Sonoran Science Academy (80974) | 16                       | 18.8            | 18.8                      |
| Davis Edu | ication Center (6367)           | 71                       | 18.3            | 0                         |
| C         | Davis Education Center (6368)   | 71                       | 18.3            | 0                         |
| Deer Vall | ey Unified Dist (4246)          | 5501                     | 0.7             | 0.5                       |
|           | Deer Valley Middle Scho (5142)  | 1035                     | 1.2             | 1.1                       |
|           | Desert Sky Middle Schoo (5150)  | 969                      | 1.2             | 0.9                       |
|           | Hillcrest Middle School (5155)  | 1025                     | 0.2             | 0                         |
|           | Desert Mountain Middle (5159)   | 209                      | 0               | 0                         |

| District          | School                          | Elementary<br>Enrollment | Dropout<br>Rate | Status<br>Unknown<br>Rate |
|-------------------|---------------------------------|--------------------------|-----------------|---------------------------|
|                   | Paseo Hills Elementary (6016)   | 208                      | 0.5             | 0.5                       |
|                   | Highland Lakes School (78921)   | 558                      | 0.4             | 0.2                       |
|                   | Anthem School (78922)           | 168                      | 3               | 3                         |
|                   | Stetson Hills Elementar (79573) | 262                      | 0.4             | 0                         |
|                   | Sierra Verde Elementary (79574) | 192                      | 0               | 0                         |
|                   | Gavilan Peak Elementary (80318) | 374                      | 1.3             | 0.3                       |
|                   | Terramar Elementary (81016)     | 273                      | 0               | 0                         |
|                   | Sunset Ridge Elementary (81017) | 164                      | 0               | 0                         |
|                   | Diamond Canyon Elementa (85851) | 66                       | 0               | 0                         |
| Desert Spr        | rings Academy (10969)           | 36                       | 0               | 0                         |
| C                 | Desert Springs Academy (78805)  | 36                       | 0               | 0                         |
| <b>Destiny Sc</b> | hool, Inc. (6258)               | 50                       | 20              | 4                         |
| $\mathbf{C}$      | Destiny School (10807)          | 50                       | 20              | 4                         |
| Douglas U         | nified District (4174)          | 635                      | 1.7             | 1.4                       |
|                   | Ray Borane Middle Schoo (4770)  | 278                      | 1.4             | 0.7                       |
|                   | Paul H Huber Jr High Sc (4771)  | 358                      | 2               | 2                         |
| Dove Lear         | ning, Inc. (80034)              | 61                       | 0               | 0                         |
| C                 | Dove Academy College Pr (85911) | 61                       | 0               | 0                         |
| Dragonfley        | ye Science, Inc (4312)          | 24                       | 16.7            | 4.2                       |
| $\mathbf{C}$      | Dragonfleye Charter Sch (5478)  | 24                       | 16.7            | 4.2                       |
| Duncan Uı         | nified District (4228)          | 68                       | 0               | 0                         |
|                   | Duncan Elementary Schoo (4902)  | 68                       | 0               | 0                         |
| Dysart Uni        | ified District (4243)           | 2274                     | 0.4             | 0.4                       |
|                   | Dysart Elementary Schoo (5128)  | 221                      | 0               | 0                         |
|                   | El Mirage School (5129)         | 205                      | 0               | 0                         |
|                   | Luke School (5130)              | 130                      | 0.8             | 0.8                       |
|                   | Surprise Elementary Sch (5131)  | 179                      | 1.1             | 1.1                       |
|                   | Kingswood Elementary Sc (5132)  | 210                      | 1               | 1                         |
|                   | West Point Elementary (79632)   | 220                      | 0               | 0                         |
|                   | Countryside Elementary (80052)  | 244                      | 0.4             | 0                         |
|                   | Ashton Ranch Elementary (81111) | 225                      | 0.4             | 0.4                       |
|                   | Cimarron Springs Elemen (81112) | 242                      | 0.4             | 0.4                       |
|                   | Marley Park Elementary (84683)  | 240                      | 0.4             | 0.4                       |
|                   | Thompson Ranch Elementa (84684) | 163                      | 0               | 0                         |
| E.A.G.L.E         | . Academy, Inc. (5173)          | 46                       | 6.5             | 0                         |
| C                 | E.A.G.L.E. Academy (10808)      | 46                       | 6.5             | 0                         |
| Eagles Aer        | rie Schools (4348)              | 39                       | 0               | 0                         |
| C                 | Eagles Aerie School (5522)      | 39                       | 0               | 0                         |
| -                 | y Youth and Fa (6380)           | 44                       | 9.1             | 4.5                       |
| C                 | JWJ Academy - Main (5557)       | 18                       | 5.6             | 0                         |
| C                 | JWJ Academy - Avondale (78975)  | 26                       | 11.5            | 7.7                       |
| Ecotech A         | cademy of Scien (4364)          | 13                       | 15.4            | 15.4                      |

| District School                   | Elementary<br>Enrollment | Dropout<br>Rate | Status<br>Unknown<br>Rate |
|-----------------------------------|--------------------------|-----------------|---------------------------|
| C Ecotech Agricultural Ch (5553)  | 13                       | 15.4            | 15.4                      |
| Edu-Prize, Inc. (4313)            | 112                      | 0               | 0                         |
| C Edu-Prize (5479)                | 112                      | 0               | 0                         |
| EduPreneurship, Inc. (4341)       | 28                       | 0               | 0                         |
| C EduPreneurship Student (10752)  | 16                       | 0               | 0                         |
| C EduPreneurship Student (6337)   | 12                       | 0               | 0                         |
| Educational Administrati (81037)  | 25                       | 24              | 20                        |
| C Morningstar Academy (81199)     | 25                       | 24              | 20                        |
| El Centro for the Study (79640)   | 103                      | 0               | 0                         |
| C Adalberto M. Guerrero S (79641) | 103                      | 0               | 0                         |
| Elfrida Elementary Distr (4185)   | 48                       | 0               | 0                         |
| Elfrida Elementary Scho (4795)    | 48                       | 0               | 0                         |
| Eloy Elementary District (4448)   | 260                      | 1.9             | 1.5                       |
| Eloy Intermediate Schoo (5941)    | 2                        | n/a             | n/a                       |
| Eloy Junior High School (5942)    | 258                      | 1.9             | 1.6                       |
| Enterprise Academy (4302)         | 22                       | 0               | 0                         |
| C Enterprise Academy (5468)       | 22                       | 0               | 0                         |
| Espiritu Community Devel (4335)   | 125                      | 1.6             | 1.6                       |
| C NFL YET College Prep Ac (5507)  | 125                      | 1.6             | 1.6                       |
| Excalibur Charter School (79214)  | 86                       | 7               | 1.2                       |
| C Excalibur Charter Schoo (80000) | 14                       | 7.1             | 0                         |
| C Avalon Elementary at Sa (81173) | 72                       | 6.9             | 1.4                       |
| Excel Education Centers (81059)   | 3                        | n/a             | n/a                       |
| C Excel Education Centers (78971) | 3                        | n/a             | n/a                       |
| Excel Education Centers (81063)   | 21                       | 0               | 0                         |
| C Excel Education Centers (6134)  | 21                       | 0               | 0                         |
| Excel Education Centers (81065)   | 9                        | n/a             | n/a                       |
| C Excel Education Centers (6137)  | 9                        | n/a             | n/a                       |
| Excel Education Centers (81072)   | 23                       | 39.1            | 34.8                      |
| C Excel Education Centers (6138)  | 23                       | 39.1            | 34.8                      |
| Flagstaff Junior Academy (4207)   | 69                       | 1.4             | 1.4                       |
| C Flagstaff Junior Academ (4851)  | 69                       | 1.4             | 1.4                       |
| Flagstaff Unified Distri (4192)   | 1716                     | 1.2             | 1.1                       |
| Project New Start (4803)          | 22                       | 4.5             | 4.5                       |
| Leupp Public School (4814)        | 64                       | 0               | 0                         |
| Flagstaff Middle School (4816)    | 732                      | 0.8             | 0.8                       |
| Mount Elden Middle Scho (4817)    | 839                      | 1.5             | 1.4                       |
| Renaissance Magnet Midd (4818)    | 92                       | 0               | 0                         |
| Flagstaff Unified School (79996)  | 33                       | 0               | 0                         |
| C Mountain English Spanis (79997) | 33                       | 0               | 0                         |
| Florence Crittenton Serv (4300)   | 42                       | 26.2            | 26.2                      |
| C Crittenton Youth Academ (5466)  | 42                       | 26.2            | 26.2                      |
| Florence Unified School (4437)    | 593                      | 2.4             | 1.5                       |

| District<br>School                | Elementary<br>Enrollment | Dropout<br>Rate | Status<br>Unknown<br>Rate |
|-----------------------------------|--------------------------|-----------------|---------------------------|
| Florence K-8 (5895)               | 194                      | 1               | 0.5                       |
| Walker Butte K-8 (79415)          | 400                      | 3               | 2                         |
| Flowing Wells Unified Di (4405)   | 973                      | 0.6             | 0.4                       |
| Flowing Wells Junior Hi (5790)    | 973                      | 0.6             | 0.4                       |
| Foothills Academy (4309)          | 103                      | 0               | 0                         |
| C Foothills Academy (5474)        | 103                      | 0               | 0                         |
| Fort Huachuca Accommodat (4167)   | 229                      | 0               | 0                         |
| Colonel Smith Middle Sc (4748)    | 229                      | 0               | 0                         |
| Founding Fathers Academi (79973)  | 14                       | 14.3            | 14.3                      |
| C Jefferson Academy of Ad (79974) | 14                       | 14.3            | 14.3                      |
| Fountain Hills Charter S (4356)   | 11                       | 0               | 0                         |
| C Fountain Hills Charter (5539)   | 11                       | 0               | 0                         |
| Fountain Hills Unified D (4247)   | 475                      | 0.6             | 0.4                       |
| Fountain Hills Middle S (5166)    | 475                      | 0.6             | 0.4                       |
| Fowler Elementary Distri (4273)   | 686                      | 1.7             | 1.6                       |
| Santa Maria Middle Scho (5353)    | 424                      | 1.4             | 1.2                       |
| Western Valley Middle S (80916)   | 263                      | 2.3             | 2.3                       |
| Franklin Phonetic Primar (4495)   | 38                       | 0               | 0                         |
| C Franklin Phonetic Prima (6140)  | 38                       | 0               | 0                         |
| Fredonia-Moccasin Unifie (4195)   | 63                       | 1.6             | 1.6                       |
| Fredonia Elementary Sch (4826)    | 63                       | 1.6             | 1.6                       |
| Friendly House, Inc. (4303)       | 37                       | 0               | 0                         |
| C Friendly House Academia (6036)  | 37                       | 0               | 0                         |
| Ft Thomas Unified Distri (4221)   | 129                      | 3.1             | 3.1                       |
| Fort Thomas High School (4893)    | 129                      | 3.1             | 3.1                       |
| Gadsden Elementary Distr (4505)   | 1173                     | 1.2             | 1.2                       |
| San Luis Middle School (6185)     | 605                      | 1.2             | 1.2                       |
| Southwest Jr. High Scho (81105)   | 569                      | 1.2             | 1.2                       |
| Gan Yeladeem: The Lookin (4322)   | 21                       | 0               | 0                         |
| C Gan Yeladeem: The Looki (5492)  | 21                       | 0               | 0                         |
| Ganado Unified School Di (4157)   | 365                      | 1.9             | 1.4                       |
| Ganado Intermediate Sch (4726)    | 1                        | n/a             | n/a                       |
| Ganado Middle School (4727)       | 377                      | 1.9             | 1.3                       |
| General Health Corp. dba (6375)   | 62                       | 8.1             | 0                         |
| C Desert Pointe Academy (10799)   | 62                       | 8.1             | 0                         |
| Gila Bend Unified Distri (4238)   | 72                       | 1.4             | 1.4                       |
| Gila Bend Elementary (5018)       | 72                       | 1.4             | 1.4                       |
| Gila Educational Group d (79992)  | 39                       | 7.7             | 2.6                       |
| C Gila Preparatory Academ (80027) | 39                       | 7.7             | 2.6                       |
| Gilbert Unified District (4239)   | 6053                     | 0.2             | 0.2                       |
| Gilbert Junior High Sch (5020)    | 953                      | 0.2             | 0.1                       |
| Mesquite Jr High School (5021)    | 1021                     | 0.1             | 0.1                       |

| <b>District</b> School                  | Elementary<br>Enrollment | Dropout<br>Rate | Status<br>Unknown<br>Rate |
|---|--------------------------|-----------------|---------------------------|
| Greenfield Junior High (5022)           | 880                      | 0.1             | 0.1                       |
| Highland Jr High School (6006)          | 1297                     | 0.2             | 0.2                       |
| Desert Ridge Jr. High (79629)           | 999                      | 0.5             | 0.4                       |
| South Valley Jr. High (85847)           | 821                      | 0.1             | 0.1                       |
| GPS Jr. High Learning C (85884)         | 85                       | 3.5             | 1.2                       |
| Glendale Elementary Dist (4271)         | 2748                     | 3.4             | 3.4                       |
| Homebound (5331)                        | 3                        | n/a             | n/a                       |
| Glendale Landmark Middl (5332)          | 784                      | 5.6             | 5.6                       |
| Isaac E Imes School (5333)              | 117                      | 2.6             | 2.6                       |
| Melvin E Sine School (5335)             | 112                      | 0               | 0                         |
| Don Mensendick School (5337)            | 113                      | 0               | 0                         |
| Glendale American Schoo (5339)          | 95                       | 0               | 0                         |
| Bicentennial North Scho (5340)          | 101                      | 1               | 1                         |
| Horizon School (5341)                   | 120                      | 0.8             | 0.8                       |
| Challenger Middle Schoo (5342)          | 917                      | 4.5             | 4.5                       |
| Discovery School (5344)                 | 111                      | 0.9             | 0.9                       |
| Desert Garden Elementar (5345)          | 99                       | 1               | 1                         |
| Coyote Ridge (79782)                    | 123                      | 0               | 0                         |
| Desert Spirit (79815)                   | 56                       | 1.8             | 1.8                       |
| Global Education Foundat (6354)         | 47                       | 0               | 0                         |
| C Downtown Arts Academy (6062)          | 47                       | 0               | 0                         |
| Global Renaissance Acade (4324)         | 10                       | 0               | 0                         |
| C Grand Canyon College Pr (5494)        | 10                       | 0               | 0                         |
| Globe Unified District (4208)           | 355                      | 4.8             | 3.9                       |
| High Desert Middle Scho (85831)         | 355                      | 4.8             | 3.9                       |
| <b>Graham County Special Se (4217)</b>  | 5                        | n/a             | n/a                       |
| Dan Hinton Accommodatio (4879)          | 5                        | n/a             | n/a                       |
| Grand Canyon Unified Dis (4194)         | 49                       | 0               | 0                         |
| Grand Canyon Elementary (4824)          | 49                       | 0               | 0                         |
| <b>Great Expectations Acade (10974)</b> | 31                       | 3.2             | 3.2                       |
| C Great Expectations Acad (78808)       | 31                       | 3.2             | 3.2                       |
| Hackberry School Distric (4371)         | 17                       | 0               | 0                         |
| Cedar Hills School (5570)               | 17                       | 0               | 0                         |
| Harvest Power Community (79501)         | 97                       | 4.1             | 3.1                       |
| C Harvest Preparatory Aca (79513)       | 97                       | 4.1             | 3.1                       |
| Hayden-Winkelman Unified (4212)         | 86                       | <b>5.8</b>      | 1.2                       |
| Leonor Hambly Middle Sc (4872)          | 86                       | 5.8             | 1.2                       |
| Heber-Overgaard Unified (4392)          | 103                      | 0               | 0                         |
| Mogollon Jr High School (5624)          | 103                      | 0               | 0                         |
| Heritage Academy, Inc. (4336)           | 162                      | 0               | 0                         |
| C Heritage Academy (5509)               | 162                      | 0               | 0                         |
| Heritage Elementary Scho (81076)        | 49                       | 2               | 0                         |
| C Liberty Traditional Her (81077)       | 49                       | 2               | 0                         |

| District    | School                          | Elementary<br>Enrollment | Dropout<br>Rate | Status<br>Unknown<br>Rate |
|-------------|---------------------------------|--------------------------|-----------------|---------------------------|
| Hermosa 1   | Montessori Chart (4426)         | 39                       | 0               | 0                         |
| C           | Hermosa Montessori Char (5866)  | 39                       | 0               | 0                         |
| Higley Un   | ified District (4248)           | 958                      | 0.6             | 0.6                       |
| . ·         | Higley Elementary Schoo (5168)  | 218                      | 0.5             | 0.5                       |
| C           | Country Gardens Charter (79102) | 51                       | 5.9             | 5.9                       |
|             | Coronado Elementary Sch (79227) | 211                      | 0               | 0                         |
|             | San Tan Elementary (79375)      | 255                      | 0.8             | 0.8                       |
|             | Power Ranch Elementary (80316)  | 223                      | 0               | 0                         |
| Hillside E  | lementary Dist (4482)           | 2                        | n/a             | n/a                       |
|             | Hillside Elementary Sch (6117)  | 2                        | n/a             | n/a                       |
| Holbrook    | Unified Distric (4389)          | 301                      | 2.3             | 0.7                       |
|             | Holbrook Junior High Sc (5609)  | 301                      | 2.3             | 0.7                       |
| Horizon C   | Community Learni (79264)        | 230                      | 0.9             | 0.9                       |
| C           | Horizon Community Learn (78809) | 230                      | 0.9             | 0.9                       |
| Humanist    | ic Education Aut (81018)        | 11                       | 18.2            | 0                         |
| C           | Belle Affeld Beloved Hu (81019) | 11                       | 18.2            | 0                         |
| Humboldt    | t Unified Distric (4469)        | 886                      | 0.7             | 0.5                       |
|             | Bradshaw Mountain Middl (6091)  | 310                      | 0.6             | 0.6                       |
|             | Glassford Hill Middle S (6092)  | 484                      | 0.8             | 0.4                       |
|             | Liberty Traditional Sch (6096)  | 93                       | 0               | 0                         |
| Hyder Ele   | ementary Distric (4502)         | 48                       | 0               | 0                         |
|             | Dateland Elementary Sch (6180)  | 48                       | 0               | 0                         |
| Ideabanc,   | Inc. (6355)                     | 125                      | 0.8             | 0.8                       |
| C           | AmeriSchools Academy - (6063)   | 43                       | 2.3             | 2.3                       |
| C           | AmeriSchools Academy - (78904)  | 23                       | 0               | 0                         |
| C           | AmeriSchools Academy - (79296)  | 59                       | 0               | 0                         |
| Indian Oa   | sis-Baboquivari (4412)          | 211                      | 10.9            | 7.6                       |
|             | Baboquivari Middle Scho (5846)  | 211                      | 10.9            | 7.6                       |
| Integrity l | Education Corp (5174)           | 15                       | 20              | 20                        |
| C           | Integrity Education Cen (10811) | 15                       | 20              | 20                        |
| Internatio  | onal Studies Ac (4318)          | 35                       | 0               | 0                         |
| C           | International Studies A (5485)  | 35                       | 0               | 0                         |
| Isaac Elen  | mentary Distric (4259)          | 1637                     | 1.5             | 1.1                       |
|             | Isaac Middle School (5234)      | 603                      | 1.2             | 0.8                       |
|             | Alta E Butler School (5236)     | 2                        | n/a             | n/a                       |
|             | Pueblo Del Sol Middle S (5243)  | 608                      | 2.3             | 2                         |
|             | Morris K. Udall Escuela (78934) | 300                      | 0.7             | 0.3                       |
|             | Carl T. Smith Middle Sc (79819) | 124                      | 1.6             | 0                         |
| J O Comb    | os Elementary Dis (4445)        | 228                      | 0               | 0                         |
|             | J. O. Combs Middle Scho (5928)  | 228                      | 0               | 0                         |
| James Ma    | dison Preparator (79063)        | 67                       | 0               | 0                         |
| C           | James Madison Preparato (79113) | 67                       | 0               | 0                         |

| Distric   | t<br>School                     | Elementary<br>Enrollment | Dropout<br>Rate | Status<br>Unknown<br>Rate |
|-----------|---------------------------------|--------------------------|-----------------|---------------------------|
| Joseph Ci | ity Unified Dist (4388)         | 91                       | 0               | 0                         |
| •         | Joseph City Elementary (5605)   | 91                       | 0               | 0                         |
| Kayenta 1 | Unified District (4396)         | 402                      | 3.2             | 2                         |
|           | Kayenta Middle School (5641)    | 402                      | 3.2             | 2                         |
| Keystone  | Montessori Char (10878)         | 4                        | n/a             | n/a                       |
| C         | Keystone Montessori Cha (10884) | 4                        | n/a             | n/a                       |
| Khalsa Fa | amily Services (79420)          | 29                       | 0               | 0                         |
| C         | Khalsa School (79431)           | 29                       | 0               | 0                         |
| Khalsa M  | Iontessori Elemen (4360)        | 14                       | 0               | 0                         |
| C         | Khalsa Montessori Eleme (5547)  | 14                       | 0               | 0                         |
| Kingman   | Academy Of Learn (4383)         | 234                      | 0.4             | 0                         |
| C         | Kingman Academy of Lear (6051)  | 232                      | 0.4             | 0                         |
| C         | Kingman Academy of Lear (79373) | 2                        | n/a             | n/a                       |
| Kingman   | Unified School D (79598)        | 1212                     | 3.6             | 2.5                       |
|           | Palo Christi Elementary (5574)  | 75                       | 16              | 14.7                      |
|           | Kingman Junior High Sch (5575)  | 925                      | 2.8             | 1.5                       |
|           | Black Mountain Elementa (5577)  | 146                      | 2.1             | 2.1                       |
|           | Mt Tipton Elementary Sc (5580)  | 71                       | 4.2             | 2.8                       |
| Kyrene E  | lementary Distri (4267)         | 4585                     | 0.1             | 0.1                       |
| •         | Kyrene Aprende Middle S (5296)  | 769                      | 0               | 0                         |
|           | Kyrene Altadena Middle (5297)   | 822                      | 0               | 0                         |
|           | Kyrene Akimel A-Al Midd (5298)  | 771                      | 0.1             | 0.1                       |
|           | Kyrene Centennial Middl (5299)  | 777                      | 0.1             | 0.1                       |
|           | Kyrene del Pueblo Middl (5300)  | 695                      | 0.1             | 0.1                       |
|           | Kyrene Middle School (5301)     | 754                      | 0.1             | 0.1                       |
| LEAD Ch   | narter Schools (79967)          | 30                       | 0               | 0                         |
| C         | Leading Edge Academy (79968)    | 30                       | 0               | 0                         |
| Lake Hav  | vasu Charter Scho (4384)        | 25                       | 12              | 8                         |
| C         | Lake Havasu Charter Sch (5598)  | 25                       | 12              | 8                         |
|           | vasu Unified Dist (4368)        | 1077                     | 1.1             | 0.2                       |
|           | Thunderbolt Middle Scho (5560)  | 744                      | 1.2             | 0.1                       |
|           | Daytona Middle School (6047)    | 334                      | 0.9             | 0.3                       |
| Laveen E  | lementary Distri (4276)         | 509                      | 3.5             | 1.6                       |
|           | Vista Del Sur Middle Sc (5358)  | 509                      | 3.5             | 1.6                       |
| Learning  | Crossroads Basi (79216)         | 29                       | 6.9             | 3.4                       |
| c         | Learning Crossroads Bas (78962) | 29                       | 6.9             | 3.4                       |
|           | chools (79660)                  | 62                       | 0               | 0                         |
| C         | Legacy Elementary Schoo (79661) | 62                       | 0               | 0                         |
|           | Elementary Distr (4266)         | 623                      | 0               | 0                         |
|           | Liberty Elementary Scho (5294)  | 219                      | 0               | 0                         |
|           | Estrella Mountain Eleme (5295)  | 151                      | 0               | 0                         |
|           | Rainbow Valley Elementa (79652) | 154                      | 0               | 0                         |
|           | Westar Elementary Schoo (79846) | 99                       | 0               | 0                         |
|           |                                 |                          | -               | -                         |

| District School                   | Elementary<br>Enrollment | Dropout<br>Rate | Status<br>Unknown<br>Rate |
|-----------------------------------|--------------------------|-----------------|---------------------------|
| Liberty Traditional Char (10968)  | 43                       | 2.3             | 0                         |
| C Liberty Traditional Cha (78811) | 43                       | 2.3             | 0                         |
| Life School College Prep (5177)   | 120                      | 1.7             | 1.7                       |
| C Franklin Arts Academy - (79165) | 59                       | 1.7             | 1.7                       |
| C Liberty Academy (80005)         | 61                       | 1.6             | 1.6                       |
| Litchfield Elementary Di (4281)   | 1636                     | 0.2             | 0.2                       |
| Western Sky Middle Scho (5395)    | 585                      | 0.2             | 0.2                       |
| White Tanks Learning Ce (79220)   | 11                       | 0               | 0                         |
| Wigwam Creek Middle Sch (79221)   | 717                      | 0               | 0                         |
| Verrado Middle School (85844)     | 326                      | 0.6             | 0.6                       |
| Little Singer Community (5178)    | 29                       | 3.4             | 0                         |
| C Little Singer Community (10816) | 29                       | 3.4             | 0                         |
| Littlefield Unified Dist (4374)   | 88                       | 4.5             | 4.5                       |
| Beaver Dam Elementary (5579)      | 88                       | 4.5             | 4.5                       |
| Littleton Elementary Dis (4278)   | 745                      | 1.7             | 0.7                       |
| Underdown Junior High S (5361)    | 514                      | 1.9             | 0.6                       |
| Collier Elementary (79618)        | 231                      | 1.3             | 0.9                       |
| Madison Elementary Distr (4270)   | 1118                     | 0.7             | 0.6                       |
| Madison #1 Elementary S (5324)    | 425                      | 1.2             | 1.2                       |
| Madison Park School (5328)        | 292                      | 0.7             | 0.7                       |
| Madison Meadows School (5329)     | 402                      | 0.2             | 0                         |
| Mammoth-San Manuel Unifi (4439)   | 216                      | 3.2             | 2.3                       |
| San Manual Jr. High Sch (5903)    | 216                      | 3.2             | 2.3                       |
| Marana Unified District (4404)    | 2154                     | 2.1             | 0.2                       |
| A. C. E. (5768)                   | 5                        | n/a             | n/a                       |
| Marana Middle School (5779)       | 1060                     | 2.2             | 0.5                       |
| Tortolita Middle School (5780)    | 1091                     | 1.7             | 0                         |
| Maricopa County Regional (4234)   | 339                      | 19.5            | 18.9                      |
| St Lukes Hospital (10453)         | 16                       | 0               | 0                         |
| Mesa Detention (6822)             | 46                       | 0               | 0                         |
| Durango Detention (6823)          | 39                       | 0               | 0                         |
| Phoenix Thomas J. Pappa (79708)   | 241                      | 27.4            | 26.6                      |
| Spectrum Regional Acade (80962)   | 1                        | n/a             | n/a                       |
| Guadalupe Regional Midd (85832)   | 4                        | n/a             | n/a                       |
| Maricopa Unified School (4441)    | 258                      | 0.8             | 0                         |
| Maricopa Middle School (5909)     | 258                      | 0.8             | 0                         |
| Masada Charter School, I (79499)  | 50                       | 0               | 0                         |
| C Masada Charter School (79511)   | 50                       | 0               | 0                         |
| Mayer Unified School Dis (4473)   | 78                       | 2.6             | 0                         |
| Mayer Junior/Senior Hig (6106)    | 78                       | 2.6             | 0                         |
| McNeal Elementary Distri (4181)   | 7                        | n/a             | n/a                       |
| Mcneal Elementary Schoo (4790)    | 7                        | n/a             | n/a                       |

| District School                        | Elementary<br>Enrollment | Dropout<br>Rate | Status<br>Unknown<br>Rate |
|--|--------------------------|-----------------|---------------------------|
| Mcnary Elementary Distri (4163)        | 34                       | 0               | 0                         |
| Mcnary Elementary Schoo (4745)         | 34                       | 0               | 0                         |
| Mesa Arts Academy (4305)               | 46                       | 0               | 0                         |
| C Mesa Arts Academy (5470)             | 46                       | 0               | 0                         |
| Mesa Unified District (4235)           | 11432                    | 1               | 0.9                       |
| Power Learning Center (4964)           | 44                       | 15.9            | 13.6                      |
| S H A R P (4965)                       | 20                       | 0               | 0                         |
| Eagleridge Enrichment P (4967)         | 80                       | 0               | 0                         |
| Mesa Junior High School (4968)         | 707                      | 1.6             | 1.6                       |
| Carson Junior High Scho (4969)         | 822                      | 1.3             | 1.3                       |
| Kino Junior High School (4970)         | 823                      | 1.2             | 1.2                       |
| Fremont Junior High Sch (4971)         | 1059                     | 0.9             | 0.8                       |
| Powell Junior High Scho (4972)         | 925                      | 1               | 1                         |
| Poston Junior High Scho (4973)         | 943                      | 0.6             | 0.5                       |
| Rhodes Junior High Scho (4974)         | 775                      | 0               | 0                         |
| Taylor Junior High Scho (4975)         | 831                      | 0.8             | 0.7                       |
| Hendrix Junior High Sch (4976)         | 679                      | 0               | 0                         |
| Shepherd Junior High Sc (4977)         | 988                      | 0               | 0                         |
| Brimhall Junior High Sc (4978)         | 865                      | 0.5             | 0.3                       |
| Stapley Junior High Sch (4979)         | 866                      | 0.2             | 0.2                       |
| Homebound (5998)                       | 3                        | n/a             | n/a                       |
| McKellips Learning Cent (5999)         | 63                       | 28.6            | 23.8                      |
| TAPP (6841)                            | 5                        | n/a             | n/a                       |
| Mesa Distance Learning (78930)         | 40                       | 20              | 20                        |
| George Smith (79489)                   | 951                      | 0.8             | 0.8                       |
| Mexicayotl Academy, Inc. (4463)        | 16                       | 12.5            | 12.5                      |
| C Mexicayotl Charter Scho (5972)       | 16                       | 12.5            | 12.5                      |
| Miami Unified District (4211)          | 196                      | 1               | 1                         |
| Lee Kornegay Middle Sch (4868)         | 196                      | 1               | 1                         |
| Milestones Charter Schoo (79207)       | 23                       | 0               | 0                         |
| C Milestones Charter Scho (78843)      | 23                       | 0               | 0                         |
| Mingus Mountain Estate R (4490)        | 12                       | 0               | 0                         |
| C Mingus Mountain Academy (6129)       | 12                       | 0               | 0                         |
| Mingus Springs Charter S (4493)        | 42                       | 0               | 0                         |
| C Mingus Springs Charter (6133)        | 42                       | 0               | 0                         |
| Mission Charter School, (78845)        | 24                       | 0               | 0                         |
| C Mission Charter School (78846)       | 24                       | 0               | 0                         |
| Mobile Elementary Distri (4253)        | 1                        | n/a             | n/a                       |
| Mobile Elementary Schoo (5191)         | 1                        | n/a             | n/a                       |
| Mohave Accelerated Learn (79498)       | 89                       | 11.2            | 9                         |
| C Mohave Accelerated Lear (79510)      | 89                       | 11.2            | 9                         |
| <b>Mohave Valley Elementary (4379)</b> | 477                      | 4               | 3.8                       |
| Mohave Valley Junior Hi (5589)         | 477                      | 4               | 3.8                       |

| District School                   | Elementary<br>Enrollment | Dropout<br>Rate | Status<br>Unknown<br>Rate |
|-----------------------------------|--------------------------|-----------------|---------------------------|
| Mohawk Valley Elementary (4503)   | 76                       | 2.6             | 2.6                       |
| Mohawk Valley School (6181)       | 76                       | 2.6             | 2.6                       |
| Montessori Academy, Inc. (80011)  | 17                       | 0               | 0                         |
| C Montessori Academy (80012)      | 17                       | 0               | 0                         |
| Montessori Charter Schoo (4205)   | 31                       | 0               | 0                         |
| C Montessori Charter Scho (4849)  | 31                       | 0               | 0                         |
| Montessori Day Public Sc (4359)   | 27                       | 0               | 0                         |
| C Montessori Day Public S (5544)  | 27                       | 0               | 0                         |
| Montessori Education Cen (4363)   | 25                       | 0               | 0                         |
| C Montessori Education Ce (5552)  | 1                        | n/a             | n/a                       |
| C Montessori Education Ce (79707) | 24                       | 0               | 0                         |
| Montezuma Public Charter (80987)  | 55                       | 12.7            | 12.7                      |
| C Montezuma Middle School (80014) | 55                       | 12.7            | 12.7                      |
| Morenci Unified District (4230)   | 140                      | 0               | 0                         |
| Morenci Junior/Senior H (4906)    | 140                      | 0               | 0                         |
| Morristown Elementary Di (4251)   | 33                       | 0               | 0                         |
| Morristown Elementary S (5189)    | 33                       | 0               | 0                         |
| Mountain Oak Charter Sch (78873)  | 9                        | n/a             | n/a                       |
| C Mountain Oak Charter Sc (78874) | 9                        | n/a             | n/a                       |
| Mountainaire Academy, LL (81048)  | 4                        | n/a             | n/a                       |
| C Mountainaire Academy (79187)    | 4                        | n/a             | n/a                       |
| MultiDimensional Literac (79058)  | 20                       | 0               | 0                         |
| C Desert Mosaic School (79118)    | 20                       | 0               | 0                         |
| Murphy Elementary Distri (4265)   | 469                      | 0.9             | 0.9                       |
| Arthur M Hamilton Schoo (5290)    | 76                       | 1.3             | 1.3                       |
| Jack L Kuban Elementary (5291)    | 115                      | 0.9             | 0.9                       |
| William R Sullivan Elem (5292)    | 142                      | 1.4             | 1.4                       |
| Alfred F Garcia School (5293)     | 137                      | 0               | 0                         |
| Naco Elementary District (4176)   | 60                       | 5               | 5                         |
| Naco Elementary School (4784)     | 60                       | 5               | 5                         |
| Nadaburg Elementary Dist (4252)   | 137                      | 0               | 0                         |
| Nadaburg Elementary Sch (5190)    | 137                      | 0               | 0                         |
| New Joy Charter School (79487)    | 33                       | 0               | 0                         |
| C Youngtown Public Charte (79488) | 33                       | 0               | 0                         |
| New School for the Arts (80985)   | 75                       | 0               | 0                         |
| C New School for the Arts (80986) | 75                       | 0               | 0                         |
| New Visions Academy, Inc (79234)  | 17                       | 17.6            | 11.8                      |
| C New Visions Academy (10856)     | 17                       | 17.6            | 11.8                      |
| New West Charter School, (6358)   | 19                       | 0               | 0                         |
| C New West Schools (6359)         | 19                       | 0               | 0                         |
| New World Educational Ce (78882)  | 44                       | 0               | 0                         |
| C New World Educational C (78883) | 44                       | 0               | 0                         |

| District    | School                          | Elementary<br>Enrollment | Dropout<br>Rate | Status<br>Unknown<br>Rate |
|-------------|---------------------------------|--------------------------|-----------------|---------------------------|
| Nogales Ur  | nified District (4457)          | 974                      | 0.9             | 0.6                       |
|             | Desert Shadows Middle S (5954)  | 551                      | 0.9             | 0.7                       |
|             | Wade Carpenter Middle S (5956)  | 423                      | 0.9             | 0.5                       |
| Northland   | Preparatory Ac (4204)           | 146                      | 0               | 0                         |
| C           | Northland Preparatory A (4845)  | 146                      | 0               | 0                         |
| Nosotros, I | nc (79881)                      | 31                       | 29              | 22.6                      |
| C           | Nosotros Academy (79899)        | 31                       | 29              | 22.6                      |
| OMEGA S     | CHOOLS d.b.a. Ome (4295)        | 106                      | 17              | 5.7                       |
| C           | S. Sturgeon Middle Scho (80981) | 73                       | 17.8            | 2.7                       |
| C           | C. Doby Middle School (80983)   | 33                       | 15.2            | 12.1                      |
| Old Pueblo  | Children's Ac (79502)           | 33                       | 3               | 3                         |
| C           | Old Pueblo Children's A (79514) | 33                       | 3               | 3                         |
| Ombudsma    | an Educational Se (4323)        | 40                       | 2.5             | 0                         |
| C           | Ombudsman Learning Cent (10737) | 1                        | n/a             | n/a                       |
| C           | Ombudsman Learning Cent (5493)  | 11                       | 0               | 0                         |
| C           | Ombudsman Learning Cent (78814) | 1                        | n/a             | n/a                       |
| C           | Ombudsman Learning Cent (79174) | 15                       | 0               | 0                         |
| C           | Ombudsman Learning Cent (80026) | 12                       | 0               | 0                         |
| Omega Alp   | oha Academy (79503)             | 78                       | 3.8             | 3.8                       |
| C           | Omega Alpha Academy Sch (79505) | 78                       | 3.8             | 3.8                       |
| Oracle Ele  | mentary Distri (4444)           | 79                       | 1.3             | 1.3                       |
|             | Mountain Vista School (5927)    | 79                       | 1.3             | 1.3                       |
| Osborn Ele  | ementary Distri (4262)          | 713                      | 2.1             | 1.7                       |
|             | Osborn Middle School (5280)     | 713                      | 2.1             | 1.7                       |
| Owens-Wh    | itney Elementary (4373)         | 9                        | n/a             | n/a                       |
|             | Owens Elementary School (5578)  | 9                        | n/a             | n/a                       |
| P.L.C. Cha  | erter Schools (6235)            | 35                       | 0               | 0                         |
| C           | Arts Academy at South M (10851) | 35                       | 0               | 0                         |
| PPEP & A    | ffiliates (4431)                | 114                      | 10.5            | 10.5                      |
| C           | Arizona Virtual Academy (79705) | 114                      | 10.5            | 10.5                      |
| Page Unific | ed District (4196)              | 516                      | 1.4             | 0.6                       |
|             | Page Middle School (4831)       | 516                      | 1.4             | 0.6                       |
| Painted De  | sert Demonstra (79086)          | 24                       | 0               | 0                         |
| C           | STAR Charter School (79090)     | 24                       | 0               | 0                         |
| Painted Po  | ny Ranch Chart (10967)          | 22                       | 0               | 0                         |
| C           | Willow Creek Charter Sc (78815) | 22                       | 0               | 0                         |
| Palo Verde  | Elementary Di (4275)            | 81                       | 0               | 0                         |
|             | Palo Verde Elementary S (5355)  | 81                       | 0               | 0                         |
| Paloma Ele  | ementary Distri (4255)          | 19                       | 5.3             | 5.3                       |
|             | Kiser Elementary School (5193)  | 19                       | 5.3             | 5.3                       |
| Palominas   | Elementary Dis (4180)           | 300                      | 0               | 0                         |
|             | Palominas Elementary Sc (4788)  | 119                      | 0               | 0                         |
|             | Coronado Elementary Sch (4789)  | 118                      | 0               | 0                         |

| Distric   | t<br>School                     | Elementary<br>Enrollment | Dropout<br>Rate | Status<br>Unknown<br>Rate |
|-----------|---------------------------------|--------------------------|-----------------|---------------------------|
|           | Valley View Elementary (78914)  | 63                       | 0               | 0                         |
| Paradise  | Valley Unified (4241)           | 5512                     | 0.5             | 0.4                       |
|           | Desert Shadows Middle S (5099)  | 765                      | 0.3             | 0.1                       |
|           | Vista Verde Middle Scho (5100)  | 909                      | 0.3             | 0.3                       |
|           | Greenway Middle School (5101)   | 724                      | 1.9             | 1.9                       |
|           | Explorer Middle School (5102)   | 578                      | 0.2             | 0.2                       |
|           | Sunrise Middle School (5103)    | 667                      | 0               | 0                         |
|           | Shea Middle School (5104)       | 897                      | 0.1             | 0.1                       |
|           | Prospect School (6233)          | 82                       | 7.3             | 1.2                       |
|           | Mountain Trail Middle S (79729) | 864                      | 0.2             | 0.1                       |
|           | Roadrunner Middle Schoo (79783) | 32                       | 0               | 0                         |
| Paragon   | Management, Inc. (5180)         | 202                      | 0               | 0                         |
| C         | Paradise Education Cent (10820) | 202                      | 0               | 0                         |
| Paramou   | nt Education Stud (79205)       | 47                       | 0               | 0                         |
| C         | Paramount Academy (78977)       | 47                       | 0               | 0                         |
| Park Vie  | w School, Inc. (10970)          | 93                       | 0               | 0                         |
| C         | Park View Middle School (78816) | 93                       | 0               | 0                         |
| Parker U  | nified School Di (4510)         | 310                      | 5.2             | 1.9                       |
|           | Le Pera Elementary Scho (6196)  | 80                       | 8.8             | 2.5                       |
|           | Wallace Jr High School (78929)  | 237                      | 3.8             | 1.7                       |
| Partnersl | hip with Parents (81099)        | 51                       | 2               | 2                         |
| C         | Desert Heights Charter (78950)  | 51                       | 2               | 2                         |
| Patagonia | a Community Mont (79069)        | 2                        | n/a             | n/a                       |
| C         | Patagonia Montessori Sc (79107) | 2                        | n/a             | n/a                       |
| Patagonia | a Elementary Dis (4460)         | 31                       | 0               | 0                         |
|           | Patagonia Middle School (5969)  | 31                       | 0               | 0                         |
| Pathfinde | er Academy, LLC (81045)         | 8                        | n/a             | n/a                       |
| C         | Pathfinder Academy (10753)      | 8                        | n/a             | n/a                       |
| Pathways  | s Charter Schools (78890)       | 12                       | 0               | 0                         |
| C         | Pathways Preparatory Ac (79167) | 12                       | 0               | 0                         |
| Patriot A | cademy, Inc. (81024)            | 3                        | n/a             | n/a                       |
| C         | Patriot Academy (81025)         | 2                        | n/a             | n/a                       |
| C         | Patriot Academy Mesa (85888)    | 1                        | n/a             | n/a                       |
| Payson U  | nified District (4209)          | 425                      | 2.6             | 0.5                       |
|           | Rim Country Middle Scho (4856)  | 425                      | 2.6             | 0.5                       |
| Peach Sp  | rings Unified Di (4369)         | 160                      | 1.9             | 0.6                       |
| C         | Kin Dah Lichii Olta' Ch (78841) | 39                       | 0               | 0                         |
| C         | Nazlini Charter School (78849)  | 32                       | 0               | 0                         |
| C         | Bright Ideas Charter Sc (78855) | 9                        | n/a             | n/a                       |
|           | Music Mountain Jr./Sr. (79287)  | 36                       | 5.6             | 2.8                       |
| C         | STARS Prep Academy - Sc (85231) | 44                       | 0               | 0                         |
| Pearce El | lementary Distri (4186)         | 23                       | 0               | 0                         |

| District School                 | Elementary<br>Enrollment | Dropout<br>Rate | Status<br>Unknown<br>Rate |
|---------------------------------|--------------------------|-----------------|---------------------------|
| Pearce Elementary Schoo (4796)  | 23                       | 0               | 0                         |
| Pendergast Elementary Di (4283) | 23 <b>63</b>             | 0.5             | 0.5                       |
| Pendergast Elementary S (5417)  | 205                      | 0.5             | 0.5                       |
| Desert Horizon Elementa (5418)  | 282                      | 1.1             | 1.1                       |
| Westwind Intermediate S (5419)  | 320                      | 0.3             | 0                         |
| Villa De Paz Elementary (5420)  | 175                      | 0.5             | 0                         |
| Garden Lakes Elementary (5421)  | 298                      | 0.3             | 0.3                       |
| Desert Mirage Elementar (5422)  | 189                      | 0.3             | 0.5                       |
| Copper King Elementary (5423)   | 245                      | 0.4             | 0.4                       |
| Canyon Breeze Elementar (79265) | 186                      | 0.4             | 0.4                       |
| Sonoran Sky Elementary (79642)  | 163                      | 0.5             | 0.5                       |
| Rio Vista Elementary (79800)    | 166                      | 0.6             | 0.6                       |
| Sunset Ridge (80418)            | 136                      | 1.5             | 1.5                       |
| Peoria Unified School Di (4237) | 6238                     | 0.2             | 0.2                       |
| Peoria Elementary Schoo (4989)  | 179                      | 0.6             | 0.6                       |
| Ira A Murphy School (4990)      | 169                      | 0.6             | 0.6                       |
| Kachina School (4991)           | 131                      | 0.0             | 0.0                       |
| Heritage School (4992)          | 232                      | 0               | 0                         |
| Pioneer School (4993)           | 198                      | 0               | 0                         |
| Alta Loma School (4994)         | 226                      | 1.8             | 1.8                       |
| Desert Palms Elementary (4995)  | 208                      | 0.5             | 0.5                       |
| Foothills Elementary Sc (4996)  | 244                      | 0.4             | 0.3                       |
| Copperwood School (4997)        | 204                      | 0.4             | 0.4                       |
| Sundance Elementary Sch (4998)  | 168                      | 0.6             | 0.6                       |
| Cotton Boll School (4999)       | 207                      | 0.5             | 0.5                       |
| Oakwood Elementary Scho (5000)  | 242                      | 0.5             | 0.5                       |
| Desert Valley Elementar (5001)  | 200                      | 0               | 0                         |
| Sahuaro Ranch School (5002)     | 167                      | 0               | 0                         |
| Oasis Elementary School (5003)  | 248                      | 0.4             | 0.4                       |
| Sun Valley School (5004)        | 260                      | 0.4             | 0.4                       |
| Sky View Elementary Sch (5005)  | 186                      | 0               | 0                         |
| Apache Elementary Schoo (5006)  | 231                      | 0               | 0                         |
| Canyon Elementary Schoo (5007)  | 117                      | 0               | 0                         |
| Marshall Ranch Elementa (5008)  | 244                      | 0.4             | 0.4                       |
| Santa Fe Elementary Sch (5009)  | 198                      | 0               | 0                         |
| Paseo Verde Elementary (5010)   | 216                      | 0               | 0                         |
| Desert Harbor Elementar (5011)  | 231                      | 0               | 0                         |
| Cheyenne Elementary Sch (5012)  | 218                      | 0.5             | 0.5                       |
| Frontier Elementary (6005)      | 325                      | 0.5             | 0.5                       |
| Coyote Hills Elementary (79222) | 338                      | 0.3             | 0.3                       |
| Country Meadows Element (79223) | 300                      | 0.5             | 0.5                       |
| Zuni Hills Elementary S (79645) | 241                      | 0.4             | 0                         |
| Parkridge Elementary (81144)    | 112                      | 0               | 0                         |
|                                 |                          |                 |                           |

| District School                   | Elementary<br>Enrollment | Dropout<br>Rate | Status<br>Unknown<br>Rate |
|-----------------------------------|--------------------------|-----------------|---------------------------|
| Phoenix Advantage Charte (4338)   | 171                      | 0               | 0                         |
| C Phoenix Advantage Chart (5512)  | 171                      | 0               | 0                         |
| Phoenix Education Manage (4340)   | 118                      | 2.5             | 2.5                       |
| C SABIS International (5515)      | 118                      | 2.5             | 2.5                       |
| Phoenix Elementary Distr (4256)   | 1397                     | 2.1             | 0.4                       |
| Magnet Traditional Scho (5201)    | 111                      | 0               | 0                         |
| Phoenix Prep Academy (5202)       | 882                      | 1.5             | 0.3                       |
| Silvestre S Herrera Sch (5204)    | 122                      | 0               | 0                         |
| Kenilworth Elementary S (5205)    | 94                       | 0               | 0                         |
| Lowell School (5206)              | 98                       | 0               | 0                         |
| Faith North (79616)               | 15                       | 0               | 0                         |
| ACE Middle (84661)                | 82                       | 19.5            | 3.7                       |
| Phoenix School of Academ (6379)   | 25                       | 12              | 12                        |
| C Learning Institute, The (10814) | 18                       | 0               | 0                         |
| C Phoenix School Of Acade (6046)  | 7                        | n/a             | n/a                       |
| Picacho Elementary Distr (4452)   | 50                       | 0               | 0                         |
| Picacho School (5947)             | 50                       | 0               | 0                         |
| Pima Accommodation Distr (4401)   | 39                       | 10.3            | 0                         |
| CAPE School-Juvenile (5654)       | 41                       | 9.8             | 0                         |
| CAPE School-Adult (5656)          | 1                        | n/a             | n/a                       |
| Pima Unified District (4220)      | 119                      | 1.7             | 1.7                       |
| Pima Junior High School (81056)   | 119                      | 1.7             | 1.7                       |
| Pinal County Special Edu (4436)   | 13                       | 0               | 0                         |
| Pinal County Special Ed (8009)    | 13                       | 0               | 0                         |
| Pine Forest Education As (4201)   | 39                       | 0               | 0                         |
| C Pine Forest School (4841)       | 39                       | 0               | 0                         |
| Pine Strawberry Elementa (4214)   | 34                       | 0               | 0                         |
| Pine Strawberry Element (4876)    | 34                       | 0               | 0                         |
| Pinnacle Education-DS, I (81007)  | 18                       | 5.6             | 5.6                       |
| C Pinnacle Education Inc. (79622) | 18                       | 5.6             | 5.6                       |
| Pinnacle Education-FA, I (81005)  | 24                       | 0               | 0                         |
| C Freedom Academy (80472)         | 24                       | 0               | 0                         |
| Pinon Unified District (4390)     | 256                      | 10.5            | 8.6                       |
| Pinon Middle School (5612)        | 256                      | 10.5            | 8.6                       |
| Pointe Educational Servi (79455)  | 158                      | 0.6             | 0.6                       |
| C North Pointe Preparator (79456) | 158                      | 0.6             | 0.6                       |
| Pomerene Elementary Dist (4188)   | 29                       | 0               | 0                         |
| Pomerene Elementary Sch (4798)    | 29                       | 0               | 0                         |
| Prescott Unified Distric (4466)   | 905                      | 0.1             | 0.1                       |
| Prescott Mile High Midd (8133)    | 461                      | 0.2             | 0.2                       |
| Granite Mountain Middle (8134)    | 443                      | 0               | 0                         |
| Prescott High School (8135)       | 1                        | n/a             | n/a                       |

| District    | School                          | Elementary<br>Enrollment | Dropout<br>Rate | Status<br>Unknown<br>Rate |
|-------------|---------------------------------|--------------------------|-----------------|---------------------------|
| Presidio So | chool (4425)                    | 35                       | 2.9             | 0                         |
| C           | Presidio High School (5865)     | 35                       | 2.9             | 0                         |
| Progressiv  | e Junior High (79963)           | 45                       | 2.2             | 2.2                       |
| C           | Progressive Junior High (79964) | 45                       | 2.2             | 2.2                       |
| Quartzsite  | Elementary Di (4511)            | 85                       | 2.4             | 2.4                       |
|             | Ehrenberg Elementary Sc (6198)  | 55                       | 1.8             | 1.8                       |
|             | Quartzsite Elementary S (6199)  | 30                       | 3.3             | 3.3                       |
| Queen Cre   | ek Unified Dist (4245)          | 517                      | 0.2             | 0.2                       |
|             | Queen Creek Middle Scho (5140)  | 517                      | 0.2             | 0.2                       |
| Ray Unifie  | d District (4438)               | 101                      | 3               | 2                         |
|             | Ray Elementary School (5898)    | 101                      | 3               | 2                         |
| Red Mesa    | Unified Distric (4159)          | 191                      | 2.6             | 2.6                       |
|             | Round Rock Elementary S (4739)  | 38                       | 0               | 0                         |
|             | Red Mesa Junior High Sc (4740)  | 157                      | 3.2             | 3.2                       |
| Red Rock    | Elementary Dist (4447)          | 20                       | 0               | 0                         |
|             | Red Rock Elementary Sch (5938)  | 20                       | 0               | 0                         |
| Redwood A   | Academy, LLC (81043)            | 13                       | 0               | 0                         |
| C           | Redwood Elementary Acad (79263) | 13                       | 0               | 0                         |
| Renaissand  | ce Educational (4166)           | 42                       | 16.7            | 16.7                      |
| C           | Renaissance Academy - M (10740) | 3                        | n/a             | n/a                       |
| C           | Renaissance Academy - S (4746)  | 8                        | n/a             | n/a                       |
| C           | Renaissance Academy - J (5981)  | 29                       | 20.7            | 20.7                      |
| C           | Renaissance Academy - H (78988) | 5                        | n/a             | n/a                       |
| Riverside l | Elementary Dis (4257)           | 156                      | 1.3             | 1.3                       |
|             | Riverside Elementary Sc (5210)  | 156                      | 1.3             | 1.3                       |
| Roosevelt 1 | Elementary Dis (4279)           | 2701                     | 0.6             | 0.6                       |
|             | Cesar E Chavez Communit (5363)  | 113                      | 0               | 0                         |
|             | Percy L Julian School (5364)    | 183                      | 1.1             | 1.1                       |
|             | Sunland Elementary Scho (5365)  | 120                      | 0               | 0                         |
|             | Sierra Vista Elementary (5366)  | 135                      | 0.7             | 0.7                       |
|             | Valley View School (5367)       | 170                      | 0.6             | 0.6                       |
|             | C J Jorgensen School (5368)     | 133                      | 0               | 0                         |
|             | Brooks Academy (5369)           | 106                      | 0               | 0                         |
|             | Rose Linda School (5370)        | 164                      | 0               | 0                         |
|             | T G Barr School (5372)          | 99                       | 1               | 1                         |
|             | V H Lassen Elementary S (5373)  | 110                      | 2.7             | 2.7                       |
|             | Amy L. Houston Academy (5375)   | 4                        | n/a             | n/a                       |
|             | C O Greenfield School (5376)    | 305                      | 0.3             | 0.3                       |
|             | Ignacio Conchos School (5377)   | 177                      | 0               | 0                         |
|             | John R Davis School (5378)      | 189                      | 0.5             | 0.5                       |
|             | Maxine O Bush Elementar (5379)  | 130                      | 0               | 0                         |
|             | Southwest Elementary Sc (5380)  | 172                      | 0.6             | 0.6                       |
|             | Homebound (6028)                | 40                       | 0               | 0                         |

| District   | School                          | Elementary<br>Enrollment | Dropout<br>Rate | Status<br>Unknown<br>Rate |
|------------|---------------------------------|--------------------------|-----------------|---------------------------|
|            | Roosevelt Elem (7205)           | 22                       | 9.1             | 9.1                       |
|            | Cloves C Campbell Sr El (79012) | 143                      | 0.7             | 0.7                       |
|            | Ed & Verma Pastor Eleme (79013) | 194                      | 0.5             | 0.5                       |
| Round Va   | alley Unified Dis (4155)        | 243                      | 0.8             | 0.8                       |
|            | Round Valley Middle Sch (4720)  | 243                      | 0.8             | 0.8                       |
| Sacaton E  | Elementary Distr (4449)         | 109                      | 5.5             | 4.6                       |
|            | Sacaton Middle School (5944)    | 109                      | 5.5             | 4.6                       |
| Saddle Mo  | ountain Unified (4254)          | 141                      | 2.1             | 0                         |
|            | Ruth Fisher Elementary (5192)   | 141                      | 2.1             | 0                         |
| Safford U  | nified District (4218)          | 421                      | 2.4             | 1.2                       |
|            | Safford Middle School (4883)    | 421                      | 2.4             | 1.2                       |
| Sahuarita  | Unified Distri (4411)           | 517                      | 0.6             | 0.6                       |
|            | Sahuarita Middle School (5842)  | 517                      | 0.6             | 0.6                       |
| Salome Co  | onsolidated Elem (4514)         | 29                       | 0               | 0                         |
|            | Salome Elementary Schoo (6202)  | 29                       | 0               | 0                         |
| Salt River | Pima-Maricopa (4320)            | 110                      | 10.9            | 10.9                      |
| C          | Salt River High School (5489)   | 110                      | 10.9            | 10.9                      |
| San Carlo  | s Unified Distr (4210)          | 262                      | 7.3             | 6.9                       |
|            | San Carlos Junior High (4863)   | 270                      | 7               | 6.7                       |
|            | San Carlos High School (4864)   | 1                        | n/a             | n/a                       |
| San Simon  | n Unified Distri (4172)         | 26                       | 3.8             | 3.8                       |
|            | San Simon School (4760)         | 26                       | 3.8             | 3.8                       |
| Sanders U  | Unified District (4156)         | 246                      | 4.9             | 4.9                       |
|            | Sanders Middle School (4723)    | 246                      | 4.9             | 4.9                       |
| Santa Cru  | ız County Distri (85848)        | 16                       | 6.3             | 6.3                       |
|            | Pimeria Alta (85849)            | 16                       | 6.3             | 6.3                       |
| Santa Cru  | ız Elementary Di (4459)         | 32                       | 0               | 0                         |
|            | Little Red Schoolhouse (5967)   | 32                       | 0               | 0                         |
| Santa Cru  | ız Valley Opport (79066)        | 19                       | 0               | 0                         |
| C          | Montessori De Santa Cru (79110) | 19                       | 0               | 0                         |
| Santa Cru  | ız Valley Unifie (4458)         | 562                      | 0.9             | 0.4                       |
|            | Calabasas Middle School (5965)  | 562                      | 0.9             | 0.4                       |
| Scottsdale | e Horizons Char (4350)          | 15                       | 0               | 0                         |
| C          | Scottsdale Horizons Cha (5524)  | 15                       | 0               | 0                         |
| Scottsdale | e Unified Distr (4240)          | 4374                     | 0.5             | 0.4                       |
|            | Arcadia Neighborhood Le (5046)  | 100                      | 0               | 0                         |
|            | Cheyenne Traditional El (5059)  | 142                      | 0               | 0                         |
|            | Supai Middle School (5060)      | 671                      | 0.7             | 0.7                       |
|            | Desert Canyon Middle Sc (5061)  | 497                      | 0.2             | 0.2                       |
|            | Ingleside Middle School (5062)  | 527                      | 0.9             | 0.9                       |
|            | Mountainside Middle Sch (5063)  | 693                      | 0               | 0                         |
|            | Mohave Middle School (5064)     | 622                      | 0.2             | 0                         |

| District     | School                          | Elementary<br>Enrollment | Dropout<br>Rate | Status<br>Unknown<br>Rate |
|--------------|---------------------------------|--------------------------|-----------------|---------------------------|
|              | Cocopah Middle School (5065)    | 736                      | 0.5             | 0.4                       |
|              | Copper Ridge Middle Sch (79230) | 362                      | 0               | 0                         |
|              | Sierra Vista Academy (79644)    | 28                       | 14.3            | 7.1                       |
| Sedona C     | narter School, I (4492)         | 44                       | 0               | 0                         |
| C            | Sedona Charter School (6132)    | 44                       | 0               | 0                         |
| Sedona-O     | ak Creek Joint U (4467)         | 254                      | 0               | 0                         |
|              | West Sedona Elementary (6083)   | 148                      | 0               | 0                         |
|              | Big Park Community Scho (6084)  | 106                      | 0               | 0                         |
| Seligman     | Unified Distric (4472)          | 24                       | 4.2             | 0                         |
|              | Seligman Elementary Sch (6104)  | 24                       | 4.2             | 0                         |
| Sentinel E   | lementary Dist (4250)           | 4                        | n/a             | n/a                       |
|              | Sentinel Elementary Sch (5188)  | 4                        | n/a             | n/a                       |
| Sequoia C    | harter School, (6446)           | 142                      | 1.4             | 1.4                       |
| $\mathbf{C}$ | Sequoia Charter School (10849)  | 142                      | 1.4             | 1.4                       |
| Sequoia C    | hoice Schools, (4329)           | 45                       | 46.7            | 44.4                      |
| C            | Sequoia Choice School A (5500)  | 45                       | 46.7            | 44.5                      |
| Sequoia R    | anch School, LL (81052)         | 11                       | 0               | 0                         |
| C            | Sequoia Ranch (80480)           | 3                        | n/a             | n/a                       |
| C            | Sequoia Family Learning (81107) | 8                        | n/a             | n/a                       |
| Sequoia S    | chool for the D (81050)         | 7                        | n/a             | n/a                       |
| $\mathbf{C}$ | Sequoia School for the (79219)  | 7                        | n/a             | n/a                       |
| Sequoia V    | illage School, (79211)          | 32                       | 0               | 0                         |
| C            | Sequoia Village School (10848)  | 32                       | 0               | 0                         |
| Shelby Sc    | hool The (79131)                | 27                       | 0               | 0                         |
| Ċ            | Shelby School, The (79132)      | 27                       | 0               | 0                         |
| Shonto Go    | overning Board o (78970)        | 122                      | 0               | 0                         |
| $\mathbf{C}$ | Shonto Preparatory Scho (10850) | 122                      | 0               | 0                         |
| Show Lov     | Unified Distric (4393)          | 394                      | 1.5             | 1.3                       |
|              | Show Low Junior High Sc (5631)  | 395                      | 1.5             | 1.3                       |
| Sierra Oa    | ks School, Inc (79887)          | 23                       | 0               | 0                         |
| C            | Sierra Oaks School (79902)      | 23                       | 0               | 0                         |
| Sierra Vis   | ta Charter Sch (79985)          | 68                       | 0               | 0                         |
| C            | Chancellor Charter Scho (79638) | 53                       | 0               | 0                         |
| C            | Chancellor Arizona Conn (81179) | 15                       | 0               | 0                         |
| Sierra Vis   | ta Unified Dis (4175)           | 1082                     | 1.1             | 0.2                       |
|              | Sierra Vista Middle Sch (4781)  | 591                      | 1               | 0.2                       |
|              | Apache Middle School (4782)     | 491                      | 1.2             | 0.2                       |
| Skyline To   | echnical High S (79084)         | 31                       | 3.2             | 3.2                       |
| C            | Skyline Junior High Sch (85806) | 31                       | 3.2             | 3.2                       |
|              | chool, Inc. (4496)              | 29                       | 0               | 0                         |
| C            | Skyview School (6141)           | 29                       | 0               | 0                         |
|              | Unified Distri (4391)           | 399                      | 1.3             | 0.8                       |
|              | Snowflake Junior High S (5616)  | 399                      | 1.3             | 0.8                       |
|              | ·                               |                          |                 |                           |

| District School                   | Elementary<br>Enrollment | Dropout<br>Rate | Status<br>Unknown<br>Rate |
|-----------------------------------|--------------------------|-----------------|---------------------------|
| Solomon Elementary Distr (4222)   | 37                       | 2.7             | 2.7                       |
| Solomon Elementary Scho (4894)    | 37                       | 2.7             | 2.7                       |
| Somerton Elementary Dist (4500)   | 592                      | 1               | 0.7                       |
| Somerton Middle School (6164)     | 592                      | 1               | 0.7                       |
| Sonoita Elementary Distr (4461)   | 31                       | 0               | 0                         |
| Elgin Elementary School (5970)    | 31                       | 0               | 0                         |
| Southgate Academy, Inc. (79085)   | 91                       | 0               | 0                         |
| C Southgate Academy (79091)       | 91                       | 0               | 0                         |
| St David Unified Distric (4173)   | 73                       | 0               | 0                         |
| St David Elementary Sch (4761)    | 73                       | 0               | 0                         |
| St Johns Unified Distric (4153)   | 167                      | 1.2             | 0                         |
| St Johns Middle School (4710)     | 167                      | 1.2             | 0                         |
| Stanfield Elementary Dis (4451)   | 181                      | 7.2             | 6.1                       |
| Stanfield Elementary Sc (5946)    | 181                      | 7.2             | 6.1                       |
| StarShine Academy (85807)         | 7                        | n/a             | n/a                       |
| C StarShine Academy (80475)       | 7                        | n/a             | n/a                       |
| Stepping Stones Academy (10966)   | 41                       | 0               | 0                         |
| C Stepping Stones Academy (78818) | 41                       | 0               | 0                         |
| Success School (79453)            | 71                       | 0               | 0                         |
| C Arizona Charter Academy (79454) | 33                       | 0               | 0                         |
| C Prescott Valley School (80004)  | 38                       | 0               | 0                         |
| Sun Valley Public Charte (78965)  | 31                       | 22.6            | 19.4                      |
| C Sun Valley Middle Schoo (79178) | 31                       | 22.6            | 19.4                      |
| Sunnyside Charter and Mo (79912)  | 21                       | 0               | 0                         |
| C Sunnyside Charter and M (79913) | 21                       | 0               | 0                         |
| Sunnyside Unified Distri (4407)   | 2685                     | 2.6             | 1.2                       |
| Apollo Middle School (5809)       | 654                      | 2               | 0.9                       |
| Chaparral Middle School (5811)    | 619                      | 4.2             | 2.4                       |
| Sierra Middle School (5823)       | 756                      | 1.3             | 0.9                       |
| Challenger Middle Schoo (5824)    | 666                      | 3               | 0.6                       |
| Superior Unified School (4440)    | 95                       | 1.1             | 1.1                       |
| Superior Junior High Sc (5906)    | 95                       | 1.1             | 1.1                       |
| TLC Charter Schools, Inc (79428)  | 19                       | 0               | 0                         |
| C Transformational Learni (79433) | 19                       | 0               | 0                         |
| Talented and Gifted Char (5179)   | 10                       | 0               | 0                         |
| C TAG Elementary (10818)          | 10                       | 0               | 0                         |
| Tanque Verde Unified Dis (4408)   | 335                      | 0               | 0                         |
| Emily Gray Junior High (5828)     | 335                      | 0               | 0                         |
| Telesis Center for Learn (79218)  | 56                       | 0               | 0                         |
| C Telesis Preparatory (80980)     | 56                       | 0               | 0                         |
| Tempe Preparatory Academ (4361)   | 119                      | 0               | 0                         |
| C Tempe Preparatory Acade (5549)  | 119                      | 0               | 0                         |

| Tempe School District (4258)         2656         1.2         0.6           Mckemy Middle School (5229)         607         1.6         0.5           Gillilland Middle School (5231)         648         0.6         0.6           Connolly Middle School (5231)         644         1.6         0.8           Fees Middle School (5232)         712         0.7         0.6           Getz School (5233)         2         n/a         n/a           Intervention Learning P (79316)         34         8.8         2.9           Terra Nova Academy (79051)         43         0         0           C Terra Nova Academy (81125)         1         n/a         n/a           C Terra Nova Academy (81125)         42         0         0           C Tertulia Pre-College Co (5533)         60         5         5           C Tertulia Pre-College Co (5533)         60         5         5           Thatcher Unified Distric (4219)         200         2.5         0           Thatcher Middle School (4888)         200         2.5         0           Tolkili Kool, Inc. (10788)         6         n/a         n/a           C Tolani Lake Elementary Distric (4264)         484         1.4         1  | District   | School                          | Elementary<br>Enrollment     | Dropout<br>Rate | Status<br>Unknown<br>Rate |   |
|--|--|---------------------------------|------------------------------|-----------------|---------------------------|---|
| Gililland Middle School (5230)   668   | Tempe Scl  | nool District (4258)            | 2656                         | 1.2             | 0.6                       |   |
| Connolly Middle School (5231)   644   1.6   0.8     Fees Middle School (5232)   712   0.7   0.6     Getz School (5232)   2   0.74   0.74     Intervention Learning P (79316)   34   8.8   2.9     Terra Nova Academy (79051)   43   0   0     C   Terra Nova Academy (79125)   1   1   1   1   1     C   Terra Nova Academy (79125)   1   1   1   1   1     C   Terra Nova Academy (79125)   42   0   0   0     Tertulia: A Learning Com (4353)   60   5   5     C   Tertulia Pre-College Co (5533)   60   5   5     Thatcher Unified Distric (4219)   200   2.5   0     Thatcher Unified School (4888)   200   2.5   0     Tolchi' Koob, Inc. (10788)   6   1   1   1     A rizona Desert Elementary (10854)   6   1   1   1     Tolleson Elementary Distri (4264)   484   1.4   1     A rizona Desert Elementary (1902)   246   0   0     Toltec Elementary Distri (4450)   206   1.5   0.5     Toltec Elementary Distri (4450)   206   1.5   0.5     Toltec Elementary Distri (4450)   206   1.5   0.5     Toltec Middle School (5945)   206   1.5   0.5     Tombstone Unified Distri (4168)   414   0,7   0     Tolte Sheementary Distri (4877)   19   0   0     Tonto Basin Elementary (7802)   41   0,7   0     Tomoto Basin Elementary (8807)   41   0,7   0     Tomoto Basin Elementary (8807)   43   7   7     Triumphant Learning Cent (425)   22   4.5   0     Tuimphant Learning Cent (425)   3   0   0     Tolte Middle School (79916)   4   0   0     Tolte Cellementary School (581)   4   0   0     Tolte Cellementary School (7901)   22   4.5   0     Tueson Country Day Schoo (79073)   25   0   0     Tueson Iterational Ac (79980)   11   0   0     Tueson Iterational Ac (79980)   11   0   0     Tueson Iterational Fig. (84297)   11   0   0     Tueson Iterational Fig. (84297)   11   0   0     Tueson Iterational Fig. (84297)   11   0   0     Tolte Cellementary Explosion (7503)   6   0 |  | Mckemy Middle School (5229)     | 607                          | 1.6             | 0.5                       |   |
| Fees Middle School (5232)  |  | Gililland Middle School (5230)  | 668                          | 0.6             | 0.6                       |   |
| Getz School (5233)   7/4   1/4   |  | Connolly Middle School (5231)   | 644                          | 1.6             | 0.8                       |   |
| Intervention Learning P (79316)  |  | Fees Middle School (5232)       | 712                          | 0.7             | 0.6                       |   |
| Terra Nova Academy (79051)         43         0           C         Terra Nova Academy (79125)         1         n/a         n/a           C         Terra Nova Academy (81125)         42         0         0           Tertulia: A Learning Com (4353)         60         5         5           C         Tertulia Pre-College Co (5533)         60         5         5           Thatcher Unified Distric (4219)         200         2.5         0           Tolchii' Ko-Inc. (10788)         6         n/a         n/a           C         Tolani Lake Elementary (10854)         6         n/a         n/a           Tolleson Elementary Dist (4264)         484         1.4         1           Arizona Desert Elementary (10869)         47         4.3         4.3           Porfirio H. Gonzales El (6240)         192         2.6         1.6           Sheely Farms Elementary (79402)         246         0         0           Toltee Middle School (5945)         206         1.5         0.5           Tombstore Unified Distri (4168)         144         0.7         0           Huachuca City School (4749)         104         1         0           Walter J Meyer School (4750)         41         0 <td></td> <td>Getz School (5233)</td> <td>2</td> <td>n/a</td> <td>n/a</td>   |  | Getz School (5233)              | 2                            | n/a             | n/a                       |   |
| C C Terra Nova Academy (79125)         1 n/a C Terra Nova Academy (81125)         1 n/a C Terra Nova Academy (81125)         1 n/a C Terra Nova Academy (81125)         2 0 0           Tertulia A Learning Com (4353)         60 5 5         5           C Tertulia Pre-College Co (5533)         60 0 5 5         5           Thatcher Unified Distric (4219)         200 20 2.5 0         0           Thatcher Middle School (4888)         200 2.5 0         0           Tolchii' Kool, Inc. (10788)         6 n/a n/a n/a         n/a           C Tolani Lake Elementary (10854)         6 n/a n/a         n/a           Tolleson Elementary Distr (4264)         484 1.4 1         1           Arizona Desert Elementar (10869)         47 4.3 4.3 4.3 4.3 4.3 4.3 4.3 4.3 4.3 4.3   |  | Intervention Learning P (79316) | 34                           | 8.8             | 2.9                       |   |
| C Terra Nova Academy (81125)         42         0         0           Tertulia: A Learning Com (4353)         60         5         5           C         Tertulia Pre-College Co (5533)         60         5         5           Thatcher Unified Distric (4219)         200         2.5         0           Thatcher Middle School (4888)         200         2.5         0           Tollchii' Kooh, Inc. (10788)         6         n/a         n/a           C         Tolani Lake Elementary (10854)         6         n/a         n/a           Tollesome Termentary Distri (4264)         484         1.4         1           Arizona Desert Elementa (10869)         47         4.3         4.3           Porfirio H. Gonzales El (6240)         192         2.6         1.6           Sheely Farms Elementary (79402)         246         0         0           Toltec Middle School (5945)         206         1.5         0.5           Toltec Middle School (4749)         104         1         0           Walter J Meyer School (4750)         41         0         0           Tolto Basin Elementary 0 (4  | Terra Nov  | a Academy (79051)               | 43                           | 0               | 0                         |   |
| Tertulia: A Learning Com (4353)         60         5         5           C         Tertulia Pre-College Co (5533)         60         5         5           Thatcher Unified Distric (4219)         200         2.5         0           Thatcher Middle School (4888)         200         2.5         0           Tolchii' Kooh, Inc. (10788)         6         n/a         n/a           C         Tolani Lake Elementary (10854)         6         n/a         n/a           Tolleson Elementary Distri (4264)         484         1.4         1           Arizona Desert Elementa (10869)         47         4.3         4,3           Porfirio H. Gonzales El (6240)         192         2.6         1.6           Sheely Farms Elementary (79402)         246         0         0           Toltec Middle School (5945)         206         1.5         0.5           Tombstore Unified Distri (4168)         144         0.7         0           Huachuca City School (4749)         104         1         0           Walter J Meyer School (4750)         41         0         0           Tonto Basin Elementary Distri (4376)         43         7         7           Topock Elementary Schoo (5581)         3   | $\mathbf{C}$   | Terra Nova Academy (79125)      | 1                            | n/a             | n/a                       |   |
| C         Tertulia Pre-College Co (5533)         60         5         5           Thatcher Unified Distric (4219)         200         2.5         0           Thatcher Middle School (4888)         200         2.5         0           Tolchiii Kvoh, Inc. (10788)         6         n/a         n/a           C         Tolani Lake Elementary (10854)         6         n/a         n/a           Tolleson Elementary Dist (4264)         484         1.4         1           Arizona Desert Elementa (10869)         47         4.3         4.3           Porfirio H. Gonzales El (6240)         192         2.6         1.6           Sheely Farms Elementary (79402)         206         1.5         0.5           Toltee Elementary Distri (4450)         206         1.5         0.5           Toltee Middle School (5945)         206         1.5         0.5           Tolue Middle Distri (4168)         144         0.7         0           Huachuca City School (4749)         104         0         0           Walter J Meyer School (4750)         41         0         0           Tonto Basin Elementary Distri (4376)         43         7         7           Topock Elementary Schoo (5581)         3         2 <td>C</td> <td>Terra Nova Academy (81125)</td> <td>42</td> <td>0</td> <td>0</td>  | C  | Terra Nova Academy (81125)      | 42                           | 0               | 0                         |   |
| Thatcher Unified Distric (4219)         200         2.5         0           Thatcher Middle School (4888)         200         2.5         0           Tolchii' Kool, Inc. (10788)         6         n/a         n/a           Colonii Lake Elementary (10854)         6         n/a         n/a           Tolleson Elementary Dist (4264)         484         1.1           Arizona Desert Elementary (19402)         246         0         0           Sheely Farms Elementary (79402)         246         0         0           Toltec Middle School (5945)         206         1.5         0.5           Toltec Middle School (5945)         206         1.5         0.5           Tolte Middle School (5945)         206         1.5         0.5           Tolte Middle School (5945)         104         0.7         0           Walter J Meyer School (4749)         104         1         0           Walter J Meyer School (4750)         41         0         0           Tonto Basin Elementary Q (4215)         19         0         0           Tolto Busin Elementary (4877)         19         0         0 </td <td>Tertulia: A</td> <td>A Learning Com (4353)</td> <td>60</td> <td>5</td> <td>5</td>  | Tertulia: A  | A Learning Com (4353)           | 60                           | 5               | 5                         |   |
| Thatcher Middle School (4888)   200   2.5   0  | C  | Tertulia Pre-College Co (5533)  | 60                           | 5               | 5                         |   |
| Tolchii' Kooh, Inc. (10788)         6         n/a         n/a           C         Tolani Lake Elementary (10854)         6         n/a         n/a           Tolleson Elementary Dist (4264)         484         1.4         1           Arizona Desert Elementa (10869)         47         4.3         4.3           Porfirio H. Gonzales El (6240)         192         2.6         1.6           Sheely Farms Elementary (79402)         206         1.5         0.5           Toltec Wentary Distri (4450)         206         1.5         0.5           Tolle Middle School (5945)         206         1.5         0.5           Tolle Middle School (4749)         104         1         0           Huachuca City School (4749)         104         1         0           Walter J Meyer School (4750)         41         0         0           Tonto Basin Elementary D (4215)         19         0         0           Topock Elementary Distri (4376)         43         7         7           Triumphant Learning Cent (4225)         22         4.5         0           C         Triumphant Learning Cen (4897)         365         2.2         2.2           Tuba City Junior High S (4837)         37         7  | Thatcher V   | Unified Distric (4219)          | 200                          | 2.5             | 0                         |   |
| C         Tolani Lake Elementary (10854)         6         n/a         n/a           Tolleson Elementary Dist (4264)         484         1.4         1           Arizona Desert Elementa (10869)         47         4.3         4.3           Porfirio H. Gonzales El (6240)         192         2.6         1.6           Sheely Farms Elementary (79402)         246         0         0           Toltec Middle School (5945)         206         1.5         0.5           Toltec Middle School (5945)         206         1.5         0.5           Tolle Middle School (4749)         104         1         0           Walter J Meyer School (4750)         41         0         0           Tonto Basin Elementary Q (4215)         19         0         0           Tonto Basin Elementary (4877)         19         0         0           Topock Elementary Schoo (5581)         43         7         7           Titumphart Learning Cent (4225)         22         4.5         0           C         Titumphart Learning Cent (4897)         365         2.2         2.2           Tuba City Junior High S (4837)         377         1.9         1.9  |  | Thatcher Middle School (4888)   | 200                          | 2.5             | 0                         |   |
| Tolleson Elementary Dist (4264)         484         1.4         1           Arizona Desert Elementa (10869)         47         4.3         4.3           Porfirio H. Gonzales El (6240)         192         2.6         1.6           Sheely Farms Elementary (79402)         246         0         0           Toltec Middle School (5945)         206         1.5         0.5           Tollec Middle School (5945)         206         1.5         0.5           Tollec Middle School (4749)         104         1         0           Walter J Meyer School (4750)         41         0         0           Tonto Basin Elementary (4877)         19         0         0           Tonto Basin Elementary (4877)         19         0         0           Topock Elementary Schoo (5581)         43         7         7           Triumphant Learning Cent (4225)         22         4.5         0           C         Triumphant Learning Cen (4897)         365         2.2         2.2           Tuba City Junior High S (4837)         377         1.9         1.9           Tuba City Junior High S (4837)         377         1.9  | Tolchii' K   | ooh, Inc. (10788)               | 6                            | n/a             | n/a                       |   |
| Arizona Desert Elementa (10869)  | C  | Tolani Lake Elementary (10854)  | 6                            | n/a             | n/a                       |   |
| Porfirio H. Gonzales El (6240)   192   2.6   1.6   Sheely Farms Elementary (79402)   246   0   0   0   0   0   0   0   0   0   | Tolleson E   | llementary Dist (4264)          | 484                          | 1.4             | 1                         |   |
| Sheely Farms Elementary (79402)   246   0   0   0   1.5   0.5   0.5   1.5   0.5  |  | Arizona Desert Elementa (10869) | 47                           | 4.3             | 4.3                       |   |
| Toltec Elementary Distri (4450)         206         1.5         0.5           Toltec Middle School (5945)         206         1.5         0.5           Tombstone Unified Distri (4168)         144         0.7         0           Huachuca City School (4749)         104         1         0           Walter J Meyer School (4750)         41         0         0           Tonto Basin Elementary D (4215)         19         0         0           Topock Elementary Distri (4376)         43         7         7           Topock Elementary Schoo (5581)         43         7         7           Triumphant Learning Cen (4225)         22         4.5         0           C         Triumphant Learning Cen (4897)         22         4.5         0           Tuba City Unified Distri (4197)         365         2.2         2.2           Tuba City Junior High S (4837)         377         1.9         1.9           Tucson City Alternative S (78916)         4         n/a         n/a           C         Tucson Country Day Schoo (79073)         25         0         0           C         Tucson International Aca (79979)         22         4.5         4.5           C         Tucson International  |  | Porfirio H. Gonzales El (6240)  | 192                          | 2.6             | 1.6                       |   |
| Toltec Middle School (5945)   206   1.5   0.5     Tombstone Unified Distri (4168)   144   0.7   0     Huachuca City School (4749)   104   1   0     Walter J Meyer School (4750)   41   0   0     Tonto Basin Elementary D (4215)   19   0   0     Tonto Basin Elementary (4877)   19   0   0     Topock Elementary Distri (4376)   43   7   7     Topock Elementary Schoo (5581)   43   7   7     Triumphant Learning Cent (4225)   22   4.5   0     C   Triumphant Learning Cen (4897)   22   4.5   0     Tuba City Unified Distri (4197)   365   2.2   2.2     Tuba City Junior High S (4837)   377   1.9   1.9     Tuba City Alternative S (78916)   4   n/a   n/a     Tucson Unity Day Schoo (79073)   25   0   0     Tucson International Aca (79979)   22   4.5   4.5     C   Tucson International Aca (79980)   11   9.1   9.1     C   Tucson International Aca (84297)   11   0   0     Tucson Unified District (4403)   5669   1.9   0.7     Direct Link I (5658)   16   0   0     Miles-Exploratory Learn (5703)   64   0   0   |  | Sheely Farms Elementary (79402) | 246                          | 0               | 0                         |   |
| Tombstone Unified Distri (4168)         144         0.7         0           Huachuca City School (4749)         104         1         0           Walter J Meyer School (4750)         41         0         0           Tonto Basin Elementary D (4215)         19         0         0           Topock Elementary Distri (4376)         43         7         7           Topock Elementary Schoo (5581)         43         7         7           Triumphant Learning Cent (4225)         22         4.5         0           C Triumphant Learning Cen (4897)         365         2.2         2.2           Tuba City Junior High S (4837)         377         1.9         1.9           Tuba City Junior High S (4837)         377         1.9         1.9           Tuba City Alternative S (78916)         4         n/a         n/a           Tucson Country Day Schoo (79073)         25         0         0           C Tucson Country Day Scho (79103)         25         0         0           Tucson International Aca (79980)         11         9.1         9.1           C Tucson International Ac (84297)         11         0  | Toltec Ele   | mentary Distri (4450)           | 206                          | 1.5             | 0.5                       |   |
| Huachuca City School (4749)  |  | Toltec Middle School (5945)     | 206                          | 1.5             | 0.5                       |   |
| Walter J Meyer School (4750)         41         0         0           Tonto Basin Elementary D (4215)         19         0         0           Tonto Basin Elementary (4877)         19         0         0           Topock Elementary Distri (4376)         43         7         7           Topock Elementary Schoo (5581)         43         7         7           Triumphant Learning Cent (4225)         22         4.5         0           C         Triumphant Learning Cen (4897)         26         4.5         0           Tuba City Unified Distri (4197)         365         2.2         2.2           Tuba City Junior High S (4837)         377         1.9         1.9           Tucson Country Day Schoo (79073)         25         0         0           C         Tucson Country Day Schoo (79103)         25         0         0           Tucson International Aca (79979)         22         4.5         4.5           C         Tucson International Ac (79980)         11         9.1         9.1           C         Tucson International Ac (84297)         11         0         0           Tucson Unified District (4403)         9569         1.9         0.7           Direct Link I (5658) </td <td>Tombston</td> <td>e Unified Distri (4168)</td> <td>144</td> <td>0.7</td> <td>0</td>   | Tombston   | e Unified Distri (4168)         | 144                          | 0.7             | 0                         |   |
| Tonto Basin Elementary D (4215)         19         0         0           Tonto Basin Elementary (4877)         19         0         0           Topock Elementary Distri (4376)         43         7         7           Topock Elementary Schoo (5581)         43         7         7           Triumphant Learning Cent (4225)         22         4.5         0           C Triumphant Learning Cen (4897)         22         4.5         0           Tuba City Unified Distri (4197)         365         2.2         2.2           Tuba City Junior High S (4837)         377         1.9         1.9           Tuba City Alternative S (78916)         4         n/a         n/a           Tucson Country Day Schoo (79073)         25         0         0           C Tucson Country Day Schoo (79103)         25         0         0           Tucson International Aca (79979)         22         4.5         4.5           C Tucson International Ac (84297)         11         0         0           Tucson International Ac (84297)         11         0         0           Tucson International Ac (84297)         16  |  | Huachuca City School (4749)     | 104                          | 1               | 0                         |   |
| Tonto Basin Elementary (4877)       19       0       0         Topock Elementary Distri (4376)       43       7       7         Topock Elementary Schoo (5581)       43       7       7         Triumphant Learning Cent (4225)       22       4.5       0         C Triumphant Learning Cen (4897)       22       4.5       0         Tuba City Junior High S (4837)       377       1.9       1.9         Tuba City Junior High S (4837)       377       1.9       1.9         Tuba City Alternative S (78916)       4       n/a       n/a         Tucson Country Day Schoo (79073)       25       0       0         Tucson International Aca (79979)       22       4.5       4.5         C       Tucson International Ac (79980)       11       9.1       9.1         C       Tucson International Ac (84297)       11       0       0         Tucson International Ac (84297)       11       0       0         Tucson International Ac (84297)       11       0       0         Tucson International Ac (84297)       16       0       0 <td colspan<="" td=""><td></td><td>Walter J Meyer School (4750)</td><td>41</td><td>0</td><td>0</td></td>   | <td></td> <td>Walter J Meyer School (4750)</td> <td>41</td> <td>0</td> <td>0</td>    |                                 | Walter J Meyer School (4750) | 41              | 0                         | 0 |
| Tonto Basin Elementary (4877)       19       0       0         Topock Elementary Distri (4376)       43       7       7         Topock Elementary Schoo (5581)       43       7       7         Triumphant Learning Cent (4225)       22       4.5       0         C Triumphant Learning Cen (4897)       22       4.5       0         Tuba City Junior High S (4837)       377       1.9       1.9         Tuba City Junior High S (4837)       377       1.9       1.9         Tuba City Alternative S (78916)       4       n/a       n/a         Tucson Country Day Schoo (79073)       25       0       0         Tucson International Aca (79979)       22       4.5       4.5         C       Tucson International Ac (79980)       11       9.1       9.1         C       Tucson International Ac (84297)       11       0       0         Tucson International Ac (84297)       11       0       0         Tucson International Ac (84297)       11       0       0         Tucson International Ac (84297)       16       0       0 <td colspan<="" td=""><td>Tonto Bas</td><td>in Elementary D (4215)</td><td>19</td><td>0</td><td>0</td></td>  | <td>Tonto Bas</td> <td>in Elementary D (4215)</td> <td>19</td> <td>0</td> <td>0</td> | Tonto Bas                       | in Elementary D (4215)       | 19              | 0                         | 0 |
| Topock Elementary Schoo (5581)   |  |                                 | 19                           | 0               | 0                         |   |
| Triumphant Learning Cent (4225)       22       4.5       0         C       Triumphant Learning Cen (4897)       22       4.5       0         Tuba City Unified Distri (4197)       365       2.2       2.2         Tuba City Junior High S (4837)       377       1.9       1.9         Tuba City Alternative S (78916)       4       n/a       n/a         Tucson Country Day Schoo (79073)       25       0       0         C       Tucson Country Day Schoo (79103)       25       0       0         Tucson International Aca (79979)       22       4.5       4.5         C       Tucson International Ac (79980)       11       9.1       9.1         C       Tucson International Ac (84297)       11       0       0         Tucson Unified District (4403)       9569       1.9       0.7         Direct Link I (5658)       16       0       0         Miles-Exploratory Learn (5703)       64       0       0  | Topock El  | ementary Distri (4376)          | 43                           | 7               | 7                         |   |
| C       Triumphant Learning Cen (4897)       22       4.5       0         Tuba City Unified Distri (4197)       365       2.2       2.2         Tuba City Junior High S (4837)       377       1.9       1.9         Tuba City Alternative S (78916)       4       n/a       n/a         Tucson Country Day Schoo (79073)       25       0       0         C       Tucson Country Day Scho (79103)       25       0       0         Tucson International Aca (79979)       22       4.5       4.5         C       Tucson International Ac (79980)       11       9.1       9.1         C       Tucson International Ac (84297)       11       0       0         Tucson Unified District (4403)       9569       1.9       0.7         Direct Link I (5658)       16       0       0         Miles-Exploratory Learn (5703)       64       0       0  |  |                                 | 43                           | 7               | 7                         |   |
| Tuba City Unified Distri (4197)       365       2.2       2.2         Tuba City Junior High S (4837)       377       1.9       1.9         Tuba City Alternative S (78916)       4       n/a       n/a         Tucson Country Day Schoo (79073)       25       0       0         C Tucson Country Day Scho (79103)       25       0       0         Tucson International Aca (79979)       22       4.5       4.5         C Tucson International Ac (79980)       11       9.1       9.1         C Tucson International Ac (84297)       11       0       0         Tucson Unified District (4403)       9569       1.9       0.7         Direct Link I (5658)       16       0       0         Miles-Exploratory Learn (5703)       64       0       0  | Triumpha   | nt Learning Cent (4225)         | 22                           | 4.5             | 0                         |   |
| Tuba City Junior High S (4837)       377       1.9       1.9         Tuba City Alternative S (78916)       4       n/a       n/a         Tucson Country Day Schoo (79073)       25       0       0         C Tucson Country Day Scho (79103)       25       0       0         Tucson International Aca (79979)       22       4.5       4.5         C Tucson International Ac (79980)       11       9.1       9.1         C Tucson International Ac (84297)       11       0       0         Tucson Unified District (4403)       9569       1.9       0.7         Direct Link I (5658)       16       0       0         Miles-Exploratory Learn (5703)       64       0       0  | C  | Triumphant Learning Cen (4897)  | 22                           | 4.5             | 0                         |   |
| Tuba City Alternative S (78916)       4       n/a       n/a         Tucson Country Day Schoo (79073)       25       0       0         C       Tucson Country Day Scho (79103)       25       0       0         Tucson International Aca (79979)       22       4.5       4.5         C       Tucson International Ac (79980)       11       9.1       9.1         C       Tucson International Ac (84297)       11       0       0         Tucson Unified District (4403)       9569       1.9       0.7         Direct Link I (5658)       16       0       0         Miles-Exploratory Learn (5703)       64       0       0   | <b>Tuba City</b>   | Unified Distri (4197)           | 365                          | 2.2             | 2.2                       |   |
| Tucson Country Day Schoo (79073)       25       0       0         C       Tucson Country Day Scho (79103)       25       0       0         Tucson International Aca (79979)       22       4.5       4.5         C       Tucson International Ac (79980)       11       9.1       9.1         C       Tucson International Ac (84297)       11       0       0         Tucson Unified District (4403)       9569       1.9       0.7         Direct Link I (5658)       16       0       0         Miles-Exploratory Learn (5703)       64       0       0   |  | Tuba City Junior High S (4837)  | 377                          | 1.9             | 1.9                       |   |
| C       Tucson Country Day Scho (79103)       25       0       0         Tucson International Aca (79979)       22       4.5       4.5         C       Tucson International Ac (79980)       11       9.1       9.1         C       Tucson International Ac (84297)       11       0       0         Tucson Unified District (4403)       9569       1.9       0.7         Direct Link I (5658)       16       0       0         Miles-Exploratory Learn (5703)       64       0       0   |  | Tuba City Alternative S (78916) | 4                            | n/a             | n/a                       |   |
| Tucson International Aca (79979)       22       4.5       4.5         C       Tucson International Ac (79980)       11       9.1       9.1         C       Tucson International Ac (84297)       11       0       0         Tucson Unified District (4403)       9569       1.9       0.7         Direct Link I (5658)       16       0       0         Miles-Exploratory Learn (5703)       64       0       0  | Tucson Co  | ountry Day Schoo (79073)        | 25                           | 0               | 0                         |   |
| C       Tucson International Ac (79980)       11       9.1       9.1         C       Tucson International Ac (84297)       11       0       0         Tucson Unified District (4403)       9569       1.9       0.7         Direct Link I (5658)       16       0       0         Miles-Exploratory Learn (5703)       64       0       0  | C  | Tucson Country Day Scho (79103) | 25                           | 0               | 0                         |   |
| C       Tucson International Ac (84297)       11       0       0         Tucson Unified District (4403)       9569       1.9       0.7         Direct Link I (5658)       16       0       0         Miles-Exploratory Learn (5703)       64       0       0   | Tucson In  | ternational Aca (79979)         | 22                           | 4.5             | 4.5                       |   |
| Tucson Unified District (4403)       9569       1.9       0.7         Direct Link I (5658)       16       0       0         Miles-Exploratory Learn (5703)       64       0       0  | $\mathbf{C}$   | Tucson International Ac (79980) | 11                           | 9.1             | 9.1                       |   |
| Direct Link I (5658)       16       0       0         Miles-Exploratory Learn (5703)       64       0       0  | $\mathbf{C}$   | Tucson International Ac (84297) | 11                           | 0               | 0                         |   |
| Direct Link I (5658)       16       0       0         Miles-Exploratory Learn (5703)       64       0       0  | Tucson Un  |                                 | 9569                         | 1.9             | 0.7                       |   |
|  |  | Direct Link I (5658)            | 16                           | 0               | 0                         |   |
|  |  |                                 | 64                           | 0               | 0                         |   |
|  |  |                                 | 34                           | 0               | 0                         |   |

| District   | School                          | Elementary<br>Enrollment | Dropout<br>Rate | Status<br>Unknown<br>Rate |
|------------|---------------------------------|--------------------------|-----------------|---------------------------|
|            | Ida Flood Dodge Traditi (5735)  | 263                      | 0.4             | 0                         |
|            | Carson Middle School (5736)     | 481                      | 1.7             | 0.2                       |
|            | Doolen Middle School (5737)     | 581                      | 2.9             | 0.5                       |
|            | Booth-Fickett Math/Scie (5738)  | 680                      | 1.2             | 0.1                       |
|            | Gridley Middle School (5739)    | 533                      | 0.4             | 0.2                       |
|            | Hohokam Middle School (5740)    | 512                      | 2.9             | 1.4                       |
|            | Magee Middle School (5741)      | 672                      | 1               | 0.4                       |
|            | Mansfeld Middle School (5742)   | 547                      | 3.5             | 1.5                       |
|            | Maxwell Middle School (5743)    | 391                      | 4.9             | 2                         |
|            | Naylor Middle School (5744)     | 469                      | 1.9             | 0                         |
|            | Pistor Middle School (5745)     | 737                      | 1.5             | 0.7                       |
|            | Safford Engineering/Tec (5746)  | 437                      | 0.9             | 0.2                       |
|            | Secrist Middle School (5747)    | 404                      | 2               | 0.2                       |
|            | Townsend Middle School (5748)   | 428                      | 0.5             | 0.5                       |
|            | Utterback Middle School (5749)  | 704                      | 1.3             | 0.7                       |
|            | Alice Vail Middle Schoo (5750)  | 497                      | 2.8             | 1                         |
|            | Valencia Middle School (5751)   | 541                      | 2.8             | 0.7                       |
|            | Wakefield Middle School (5752)  | 390                      | 2.8             | 1.8                       |
|            | Joyce Drake Alternative (5753)  | 19                       | 0               | 0                         |
|            | Southwest Alternative M (5754)  | 13                       | 7.7             | 7.7                       |
|            | Roskruge Bilingual Magn (5755)  | 165                      | 0               | 0                         |
|            | Mary Meredith K-12 Scho (6269)  | 21                       | 0               | 0                         |
|            | Teenage Parent Program (6272)   | 6                        | n/a             | n/a                       |
| Tucson U   | rban League, Inc (4434)         | 28                       | 17.9            | 7.1                       |
| C          | Tucson Urban League Aca (5889)  | 28                       | 17.9            | 7.1                       |
| Twenty F   | irst Century Cha (4310)         | 33                       | 3               | 3                         |
| C          | Bennett Academy (5475)          | 33                       | 3               | 3                         |
| Union Ele  | ementary Distric (4277)         | 105                      | 1               | 1                         |
|            | Union Elementary School (5359)  | 105                      | 1               | 1                         |
| Vail Unifi | ied District (4413)             | 1139                     | 0.7             | 0                         |
|            | Old Vail Middle School (5850)   | 583                      | 0.2             | 0                         |
| C          | Civano Charter School (78835)   | 3                        | n/a             | n/a                       |
|            | Mesquite Elementary Sch (79009) | 42                       | 4.8             | 0                         |
|            | Desert Sky Middle Schoo (79720) | 493                      | 0.4             | 0                         |
|            | Pantano Middle School (85864)   | 19                       | 15.8            | 0                         |
| Valentine  | Elementary Dis (4380)           | 9                        | n/a             | n/a                       |
|            | Valentine Elementary Sc (5591)  | 9                        | n/a             | n/a                       |
| Valley Ac  | rademy, Inc. (4306)             | 82                       | 0               | 0                         |
| C          | Valley Academy (5471)           | 82                       | 0               | 0                         |
| Valley of  | the Sun Waldor (79957)          | 21                       | 0               | 0                         |
| C          | Desert Marigold School (79958)  | 21                       | 0               | 0                         |
| Vechij Hi  | mdag Alternativ (4455)          | 37                       | 35.1            | 32.4                      |

| District Elementary Dropou<br>School Enrollment Rate | Status<br>ut Unknown<br>Rate |
|--|------------------------------|
| C Vechij Himdag Mashchama (5952) 37 35.1             | 32.4                         |
| Ventana Academic Charter (4301) 12 0                 | 0                            |
| C Ventana Academic School (5467) 12 0                | 0                            |
| Veritas Preparatory Acad (80992) 114 0               | 0                            |
| C Veritas Preparatory Aca (80994) 114 0              | 0                            |
| Vernon Elementary Distri (4162) 28 0                 | 0                            |
| Vernon Elementary Schoo (4744) 28 0                  | 0                            |
| Victory High School, Inc (4358) 4 n/a                | n/a                          |
| C Victory High School - C (78822) 4 n/a              | n/a                          |
| Villa Montessori Charter (4339) 87 1.1               | 1.1                          |
| C Villa Montessori - Phoe (5513) 87 1.1              | 1.1                          |
| Visions Unlimited Academ (79671) 10 0                | 0                            |
| C Visions Unlimited Acade (79672) 10 0               | 0                            |
| Washington Elementary Sc (4260) 5120 2.1             | 1.9                          |
| Cholla Middle School (5249) 840 3.1                  | 2.1                          |
| Desert Foothills Middle (5250) 813 0.4               | 0.4                          |
| Mountain Sky Middle Sch (5259) 858 0.2               | 0.2                          |
| Palo Verde Middle Schoo (5263) 1224 3                | 3                            |
| Royal Palm Middle Schoo (5266) 1187 3.2              | 3.2                          |
| Sweetwater School (5270) 106 0                       | 0                            |
| Abraham Lincoln Traditi (5274) 101 0                 | 0                            |
| Wellton Elementary Distr (4504) 101 0                | 0                            |
| Wellton Elementary Scho (6182) 101 0                 | 0                            |
| Wenden Elementary Distri (4512) 15 0                 | 0                            |
| Wenden Elementary Schoo (6200) 15 0                  | 0                            |
| West Gilbert Charter Mid (79990) 50 0                | 0                            |
| C West Gilbert Charter Mi (79991) 50 0               | 0                            |
| Westwind Middle School A (79483) 94 5.3              | 4.3                          |
| C Westwind Middle School (79484) 94 5.3              | 4.3                          |
| Whiteriver Unified Distr (4394) 441 11.6             | 6.3                          |
| Canyon Day Junior High (5635) 491 10.4               | 5.7                          |
| Wickenburg Unified Distr (4236) 199 1.5              | 1                            |
| Vulture Peak School (4986) 199 1.5                   | 1                            |
| Wide Ruins Community Sch (78870) 12 0                | 0                            |
| C Wide Ruins Junior High (78871) 12 0                | 0                            |
| Willcox Unified District (4170) 236 1.3              | 1.3                          |
| Willcox Middle School (4756) 236 1.3                 | 1.3                          |
| Williams Unified Distric (4193) 126 2.4              | 2.4                          |
| Williams Elementary/Mid (4822) 126 2.4               | 2.4                          |
| Wilson Elementary Distri (4261) 284 2.8              | 2.8                          |
| Wilson Elementary Schoo (5276) 284 2.8               | 2.8                          |
| Window Rock Unified Dist (4154) 544 3.7              | 3.7                          |
| Tse Ho Tso Middle Schoo (4716) 544 3.7               | 3.7                          |

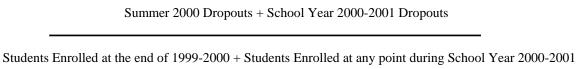
| District                        | t<br>School                    | Elementary<br>Enrollment | Dropout<br>Rate | Status<br>Unknown<br>Rate |
|---------------------------------|--------------------------------|--------------------------|-----------------|---------------------------|
| Winslow                         | Unified District (4387)        | 434                      | 1.4             | 0.9                       |
|                                 | Winslow Junior High Sch (5603) | 434                      | 1.4             | 0.9                       |
| YCFA Ac                         | chieve Academy dba (79955)     | 93                       | 1.1             | 1.1                       |
| C                               | YCFA Achieve Academy (79956)   | 93                       | 1.1             | 1.1                       |
| Yarnell E                       | Clementary Distr (4485)        | 7                        | n/a             | n/a                       |
|                                 | Yarnell Elementary Scho (6121) | 7                        | n/a             | n/a                       |
| Young El                        | ementary Distric (4213)        | 8                        | n/a             | n/a                       |
|                                 | Young Elementary School (4874) | 8                        | n/a             | n/a                       |
| Young Scholars Academy C (4385) |                                | 49                       | 0               | 0                         |
| C                               | Young Scholars Academy (5599)  | 49                       | 0               | 0                         |
| Yucca El                        | ementary Distric (4377)        | 9                        | n/a             | n/a                       |
|                                 | Yucca Elementary School (5582) | 9                        | n/a             | n/a                       |
| Yuma Ele                        | ementary District (4499)       | 2390                     | 1.8             | 1.7                       |
|                                 | Fourth Avenue Junior Hi (6160) | 542                      | 3.1             | 3.1                       |
|                                 | Gila Vista Jr High Scho (6161) | 520                      | 3.1             | 3.1                       |
|                                 | R Pete Woodard Jr High (6162)  | 589                      | 0.3             | 0.2                       |
|                                 | Castle Dome Middle Scho (6163) | 743                      | 0.9             | 0.9                       |
|                                 |                                |                          |                 |                           |

# APPENDIX A: WHY ARE ARIZONA DROPOUT RATES NOT COMPARABLE TO THOSE FROM OTHER STATES?

Questions such as "How does Arizona's dropout rate compare to other states?" or "How does Arizona's dropout rate rank nationally?" are often asked. While it may seem that the answer would be easy to obtain, it is not. This paper attempts to shed light on the different methods in which a dropout rate may be calculated and who uses which method.

## **Arizona Dropout Rate Definition**

The Arizona dropout rate includes all students who drop out of school, either during the school year or during the preceding summer (see Appendix D). The count of dropouts is assessed by comparing it to the total number of students who were enrolled at the end of the previous school year or at any point during the academic year in question. The ratio is described below, for a school's 2000-2001 dropout rate:



Conceptually, the same ratio is applied at each level of analysis, including dropout rates for school, district, county, and state levels. The actual formula that is applied varies slightly depending on the level of analysis to prevent redundancy at higher levels.

## **NCES Dropout Rate Definitions**

The National Center for Education Statistics (NCES) is a division of the United States Department of Education and focuses on collection and analysis of data pertaining to education in the United States. Each year, NCES publishes statistics describing dropouts (Kaufman, et al., 2000). The two types of dropout statistics reported by NCES are described below, including the data source for each.

## **Status Dropout Rates: Current Population Survey**

Each month, the U.S. Bureau of the Census gathers sample data about the United States population through the Current Population Survey (CPS). Information gathered through this instrument includes demographics and workforce participation for each region. In October of each year, an education supplement is attached to the CPS. Information gathered through this supplement allows NCES to assess, among other educational issues, the proportion of the population age 16 through 24 who have not completed a high school program, regardless of when, or where, they dropped out. This proportion, the *status dropout rate*, can be used to describe the cumulative nature of our nation's dropout problem, as well as the demand for education and training specific to the needs of these dropouts. Through sampling, data collected each year are useful in describing status dropout rates by region. NCES also uses three-year averages to describe status dropout rates for each state. However, state-level status dropout rates are less useful as school accountability measures. While status dropout rates effectively estimate the number of dropouts in a state, because they do not take into account *where* respondents dropped out, they do not directly assess the

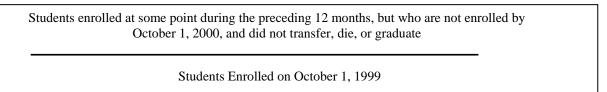
**performance of schools in that state** -- especially in states such as Arizona where the population is rapidly growing. It seems reasonable to assume that many of those individuals contributing to population growth in Arizona did not attend school in Arizona.

## **Event Dropout Rates: Current Population Survey**

Also collected on the CPS education supplement is information about whether respondents dropped out in the previous twelve months. Specifically, a ratio is formed: the numerator consists of individuals age 15 through 24 who were reported as enrolled in Grades 10, 11, or 12 in October of the previous year (in a public *or* private school), but have since left school. The denominator consists of *all* individuals who were reported as enrolled in Grades 10, 11, or 12 in October of the previous year. Because these event dropout rates share the CPS as a data source with status dropout rates, they also share some limitations: regional rates may be computed for each year, while state-level rates may be computed as a three-year average (and, district-and school-level rates may not be computed at all). Event dropout rates estimated using CPS data more closely reflect how effective educators in a state are at preventing students from dropping out. However, the CPS event dropout rate does not separate those who dropped out in Arizona and remained in the state from those who dropped out elsewhere and have lived in Arizona for less than twelve months. So, for state-level event dropout rates, rather than relying exclusively on three-year averages of sample data, it may be considered more appropriate to look to counts of event dropout rates, reported by states to NCES via the Common Core of Data, described next.

# **Event Dropout Rates: Common Core of Data**

**Definition.** The Common Core of Data (CCD) is an annual survey administered by NCES to state education agencies. In addition to other information requested on the CCD, states report event dropout rates based on counts of students who have dropped out of public school. NCES defines the CCD event dropout rate as described below, for a 1999-2000 dropout rate:



As a part of this definition, those students not accounted for on October 1 are regarded as dropouts. For 1999-2000 school year event dropout rates, the numerator includes those individuals who were enrolled on October 1, 1999 and/or at any point during the following 12 months, but who dropped out and failed to re-enroll before October 1, 2000. Also considered dropouts would be those who dropped out over the summer of 2000.

Deviations from the CCD definition. Researchers have examined states' practices in the reporting of event dropout rates (Winglee, et al., 2000). Forty-six states' event dropout rates were examined for years 1993, 1994, and 1995. Researchers identified three main ways states' reporting of event dropout rates deviated from the definition established by NCES (and therefore, the definitions of other states). First, states varied by the reporting calendar employed; while NCES defines a reporting period that began October of each year (i.e. the first day of school), in 1995, sixteen states'

(including Arizona's) reporting periods begin in June of each year (i.e. the last day of school). Next, states varied by their treatment of students who dropped out of school over the summer; these students were enrolled at the end of the previous school year, but failed to re-enroll for school in the fall, and were not transfer students, deceased, or graduates. The NCES event dropout rate definition regards **summer dropouts** as having dropped out from the grade and year for which they failed to return (as does Arizona). In 1995, five states reported summer dropouts as having dropped out of the grade and year for which they were most recently enrolled (i.e. when the school year ended). Lastly, states varied by their treatment of GED program students. NCES regards students who leave school for the purpose of receiving their GED as dropouts (as does Arizona); In 1995, six states deviated from the NCES definition and excluded GED students from their dropout rates.

Effects of deviation from the CCD definition. In addition to identifying how states deviate in the reporting of event dropout rates, NCES has examined the impact of different reporting practices on the magnitude of rates (Winglee, et al., 2000). When compared to the NCES definition, using a reporting cycle that begins in June (such as that required in Arizona statute) has been shown to result in a statistically reliable over-reporting of dropouts. Similarly, the exclusion of GED students from a state's dropout numerator has been shown to result in consistently lower event dropout rates. NCES proposes a methodology for comparing state-reported event dropout rates. However, when research on the effects of different reporting practices are examined, it is clear that differences in reporting practices seriously impact direct, state-level event dropout rate comparisons.

### **Conclusion**

If dropout rates are to be used to make informed policy and programmatic decisions to address the needs of dropouts and potential dropouts, an accurate number, fully reflecting the problem, is vital. It is also important to understand the meaning behind the number. The difference between a status rate and an event rate is critical to making policy decisions. A status rate that represents the proportion of residents who do not have a high school diploma is very different from an event rate that represents the proportion of high school students who leave school. An education system is in a position to address the latter, but not necessarily the former.

Given a percentage, those who responsibly report dropout rates to the public must be careful to consider the data source, as well as precisely what is represented in the ratio. Failure to consider this (often overlooked) information likely leads to a confused public. In Arizona, deviations from Federally defined dropout rates make comparisons impossible. Variations in methodology may lead to an inflated dropout rate for Arizona and the perception that Arizona has a bigger dropout problem than that of other states. However, the method for calculating dropouts in Arizona does not artificially underestimate the dropout problem in the state; the inclusion of status unknown students and GED recipients may, in fact, overstate it.

## References

National Center for Education Statistics (2000). Education statistics quarterly. (NCES 2001-602). Washington, DC: Kaufman, P., et al.

National Center for Education Statistics (2000). A recommended approach to providing high school dropout and completion rates at the state level. (NCES 2000-305). Washington, DC:.Winglee, M., et al.

## APPENDIX B: HIGH SCHOOL CROSS-REFERENCE

Having trouble locating a dropout rate for high school grades? Table 10 is arranged by district/charter holder (in alphabetical order). On the following pages, you can search for a school and determine under which district or charter holder it is listed (schools listed in alphabetical order).

For schools not listed here, no data was submitted.

## HIGH SCHOOL CROSS-REFERENCE

To find the HIGH SCHOOL dropout rate for a school named \_\_\_\_\_, look under the district/charter holder named \_\_\_\_\_.

| School                          | District                         |
|---------------------------------|----------------------------------|
| A. C. E. (5768)                 | Marana Unified District (4404)   |
| AA&E Chandler Gilbert C (79924) | Arizona Agribusiness & E (4331)  |
| AAEC - SMCC Campus (5503)       | Arizona Agribusiness & E (85816) |
| AAEC Mesa Community Col (79923) | Arizona Agribusiness & E (85816) |
| AAEC Paradise Valley (6344)     | Arizona Agribusiness & E (4331)  |
| ADJC-Adobe Mountain (8327)      | AZ Dept of Juvenile Corr (8326)  |
| ADJC-Black Canyon Schoo (8329)  | AZ Dept of Juvenile Corr (8326)  |
| ADJC-Catalina Mountain (8331)   | AZ Dept of Juvenile Corr (8326)  |
| ADJC-Southwest Regional (10897) | AZ Dept of Juvenile Corr (8326)  |
| Academic & Personal Exc (81184) | Academic and Personal Ex (81183) |
| Academy of Building Ind (85541) | Academy of Building Indu (85540) |
| Academy of Hope (79101)         | Academy of Hope, The (79075)     |
| Academy of Math and Sci (79094) | Academy of Math and Scie (79961) |
| Academy of Tucson High (78898)  | Academy of Tucson, Inc. (78897)  |
| Academy with Community (10795)  | Academy with Community P (79213) |
| Accelerated Learning Ce (5462)  | Accelerated Learning Cen (4297)  |
| Accelerated Learning La (5891)  | Accelerated Learning Lab (6364)  |
| Agua Fria High School (5454)    | Agua Fria Union High Sch (4289)  |
| Aha Macav High School (10796)   | Higley Unified District (4248)   |
| Ajo High School (6292)          | Ajo Unified District (4409)      |
| Alchesay High School (5637)     | Whiteriver Unified Distr (4394)  |
| Alchesay High School (81201)    | NAVIT (78786)                    |
| Alhambra High School (5436)     | Phoenix Union High Schoo (4286)  |
| Allsports Academy (79681)       | Allsport Enterprises, In (81031) |
| Alta Vista Charter High (80996) | Alta Vista Public Charte (80995) |
| Alternative Campus (6033)       | Glendale Union High Scho (4285)  |
| Alternative Computerize (5861)  | Tucson Youth Development (4422)  |
| AmeriSchools College Pr (10733) | Ideabanc, Inc. (6355)            |
| American Heritage Acade (6366)  | American Heritage Academ (6365)  |
| Amphitheater High Schoo (6055)  | Amphitheater Unified Dis (4406)  |
| Antelope Union High Sch (6188)  | Antelope Union High Scho (4506)  |

| Apache Junction High Sc (5925)  | Apache Junction Unified (4443)   |
|---------------------------------|----------------------------------|
| Apache Trail High Schoo (6346)  | Apache Trail Public Char (79883) |
| Apollo High School (5431)       | Glendale Union High Scho (4285)  |
| Arcadia High School (5066)      | Scottsdale Unified Distr (4240)  |
| Arizona Academy of Scie (10755) | Arizona Academy of Scien (6378)  |
| Arizona Call-a-Teen Cen (5520)  | Arizona Call-a-Teen Yout (4346)  |
| Arizona Charter Academy (79454) | Success School (79453)           |
| Arizona Conservatory fo (79982) | Choice Education and Dev (79981) |
| Arizona School For The (5519)   | Arizona School For The A (4345)  |
| Art Works Academy (79314)       | Tucson Unified District (4403)   |
| Ash Fork High School (6103)     | Ash Fork Joint Unified D (4471)  |
| Az-Tec High School (6192)       | Az-Tec High School (4508)        |
| Aztec Middle College - (79015)  | Tucson Unified District (4403)   |
| Aztec Middle College No (81196) | Tucson Unified District (4403)   |
| Aztec Middle College (6274)     | Tucson Unified District (4403)   |
| Aztlan Academy (79587)          | Aztlan Academy, Inc. (79586)     |
| BASIS Tucson (6065)             | BASIS School, Inc. (6361)        |
| Baboquivari High School (5847)  | Indian Oasis-Baboquivari (4412)  |
| Bagdad High School (6089)       | Bagdad Unified District (4468)   |
| Barry Goldwater High Sc (5162)  | Deer Valley Unified Dist (4246)  |
| Basha High School (79633)       | Chandler Unified Distric (4242)  |
| Beaver Dam High School (85821)  | Littlefield Unified Dist (4374)  |
| Belle Affeld Beloved Hu (81019) | Humanistic Education Aut (81018) |
| Benson High School (4799)       | Benson Unified School Di (79226) |
| Benson High School (79680)      | Cochise Technology Distr (79403) |
| Bisbee High School (4754)       | Bisbee Unified District (4169)   |
| Blue Ridge High School (5648)   | Blue Ridge Unified Distr (4397)  |
| Blue Ridge High School (78956)  | NAVIT (78786)                    |
| Bostrom Alternative Cen (6249)  | Phoenix Union High Schoo (4286)  |
| Boulder Canyon Learning (78933) | Mesa Unified District (4235)     |
| Boulder Creek High Scho (85850) | Deer Valley Unified Dist (4246)  |
| Bowie High School (4759)        | Bowie Unified District (4171)    |
| Bowie High School (79684)       | Cochise Technology Distr (79403) |
| Bradshaw Mountain High (6097)   | Humboldt Unified Distric (4469)  |
| Bright Angel High Schoo (78716) | Coconino County Regional (10386) |
| Brimhall Junior High Sc (4978)  | Mesa Unified District (4235)     |
| Buckeye Union High Scho (5424)  | Buckeye Union High Schoo (4284)  |
| Buena High School (4783)        | Sierra Vista Unified Dis (4175)  |
| CAPE School-Adult (5656)        | Pima Accommodation Distr (4401)  |
| CAPE School-Juvenile (5654)     | Pima Accommodation Distr (4401)  |
| CAVIAT- Fredonia High S (79785) | CAVIAT Coconino Assoc fo (79381) |
| CAVIAT- Williams High S (79786) | CAVIAT Coconino Assoc fo (79381) |
| CAVIAT-Grand Canyon Hig (79382) | CAVIAT Coconino Assoc fo (79381) |
| CAVIAT-Page High School (79784) | CAVIAT Coconino Assoc fo (79381) |

| Cactus High School (5014)       | Peoria Unified School Di (4237)  |
|---------------------------------|----------------------------------|
| Cactus Shadows High Sch (5137)  | Cave Creek Unified Distr (4244)  |
| Calli Ollin Academy (5862)      | Calli Ollin Academy (4423)       |
| Camelback High School (5438)    | Phoenix Union High Schoo (4286)  |
| Camp Verde Alternative (84659)  | Camp Verde Unified Distr (4470)  |
| Camp Verde High School (6100)   | Camp Verde Unified Distr (4470)  |
| Camp Verde Unified Scho (79625) | Valley Academy for Caree (79397) |
| Canyon Del Oro High Sch (5808)  | Amphitheater Unified Dis (4406)  |
| Canyon Pointe Preparato (85460) | Pointe Educational Servi (79455) |
| Canyon Rose Academy (81030)     | Canyon Rose Academy, Inc (81029) |
| Career Success - Glenda (80430) | Career Success Schools (79047)   |
| Career Success High Sch (79129) | Career Success Schools (79047)   |
| Career Success High Sch (80025) | Career Success Schools (79047)   |
| Career Success High Sch (81126) | Career Success Schools (79047)   |
| Career Success School - (80050) | Career Success Schools (79047)   |
| Carl Hayden High School (5440)  | Phoenix Union High Schoo (4286)  |
| Carmel Community Arts a (5505)  | Carmel Community, Inc. (4333)    |
| Carpe Diem Academy (80002)      | Carpe Diem Collegiate Hi (80001) |
| Carson Junior High Scho (4969)  | Mesa Unified District (4235)     |
| Casa Grande Union High (5948)   | Casa Grande Union High S (4453)  |
| Casa Grande Union High (79806)  | Central Arizona Valley I (79385) |
| Casa Verde High School (79658)  | Casa Grande Union High S (4453)  |
| Catalina Foothills High (5839)  | Catalina Foothills Unifi (4410)  |
| Catalina High Magnet Sc (5756)  | Tucson Unified District (4403)   |
| Centennial High School (5016)   | Peoria Unified School Di (4237)  |
| Center for Academic Suc (4801)  | Cochise Private Industry (4191)  |
| Center for Academic Suc (4802)  | Cochise Private Industry (4191)  |
| Central Arizona Valley (79386)  | Central Arizona Valley I (79385) |
| Central High School (5439)      | Phoenix Union High Schoo (4286)  |
| Cesar Chavez High Schoo (78847) | Phoenix Union High Schoo (4286)  |
| Chandler High School (5127)     | Chandler Unified Distric (4242)  |
| Chaparral High School (5069)    | Scottsdale Unified Distr (4240)  |
| Chinle High School (4737)       | Chinle Unified District (4158)   |
| Chinle High School (81117)      | Northeast Arizona Techno (81114) |
| Chinle Kindergarten Cen (4736)  | Chinle Unified District (4158)   |
| Chino Valley High Schoo (6110)  | Chino Valley Unified Dis (4474)  |
| Cholla High Magnet Scho (5757)  | Tucson Unified District (4403)   |
| Cibola High School (6191)       | Yuma Union High School D (4507)  |
| Cienega High School (79721)     | Vail Unified District (4413)     |
| City High School (85451)        | Tucson Small School Proj (85448) |
| Classics and Four Arts (79972)  | CAFA, Inc., dba Classics (79971) |
| Clifton High School (4905)      | Clifton Unified District (4229)  |
| Coconino High School (4820)     | Flagstaff Unified Distri (4192)  |
| Colorado City High Scho (5569)  | Colorado City Unified Di (4370)  |

| Compadre High School (5450)     | Tempe Union High School (4287)    |
|---------------------------------|-----------------------------------|
| Compass High School (79468)     | Compass High School, Inc (79467)  |
| Coolidge High School Su (10802) | Coolidge Unified Distric (4442)   |
| Coolidge High School (5916)     | Coolidge Unified Distric (4442)   |
| Coolidge High School (79805)    | Central Arizona Valley I (79385)  |
| Copper Canyon High Scho (85810) | Tolleson Union High Scho (4288)   |
| Cornerstone Charter Sch (79099) | Cornerstone Charter Scho (79077)  |
| Corona Del Sol High Sch (5447)  | Tempe Union High School (4287)    |
| Coronado High School (5067)     | Scottsdale Unified Distr (4240)   |
| Cortez High School (5429)       | Glendale Union High Scho (4285)   |
| Country Gardens Charter (79102) | Higley Unified District (4248)    |
| County Jail Education P (79010) | Coconino County Regional (10386)  |
| Crittenton Youth Academ (5466)  | Florence Crittenton Serv (4300)   |
| DINE Southwest High Sch (79270) | Developing Innovations i (79269)  |
| Dan Hinton Accommodatio (4879)  | Graham County Special Se (4217)   |
| Deer Valley Charter Hig (79506) | Deer Valley Charter Scho (79496)  |
| Deer Valley High School (5161)  | Deer Valley Unified Dist (4246)   |
| Desert Edge High School (79799) | Agua Fria Union High Sch (4289)   |
| Desert Hills High Schoo (78901) | Desert Hills Public Char (79872)  |
| Desert Mosaic School (79118)    | MultiDimensional Literac (79058)  |
| Desert Mountain High Sc (5070)  | Scottsdale Unified Distr (4240)   |
| Desert Pointe Academy (10799)   | General Health Corp. dba (6375)   |
| Desert Ridge High (79823)       | Gilbert Unified District (4239)   |
| Desert Rose Academy Cha (79442) | Desert Rose Academy, Inc. (79441) |
| Desert Technology High (10806)  | Desert Technology School (5172)   |
| Desert View High School (5826)  | Sunnyside Unified Distri (4407)   |
| Desert Vista High Schoo (5449)  | Tempe Union High School (4287)    |
| Desert Winds High Schoo (5950)  | Casa Grande Union High S (4453)   |
| Desiderata (6250)               | Phoenix Union High Schoo (4286)   |
| Direct Link II (80037)          | Tucson Unified District (4403)    |
| Dobson High Satellite P (85935) | East Valley Institute of (4516)   |
| Dobson High School (4983)       | Mesa Unified District (4235)      |
| Douglas East Campus (4774)      | Douglas Unified District (4174)   |
| Douglas High School (4773)      | Douglas Unified District (4174)   |
| Douglas High School (85830)     | Cochise Technology Distr (79403)  |
| Dove Academy College Pr (85911) | Dove Learning, Inc. (80034)       |
| Downtown Alternative Hi (6275)  | Tucson Unified District (4403)    |
| Dragonfleye Charter Sch (5478)  | Dragonfleye Science, Inc (4312)   |
| Duncan High School Sate (84306) | Gila Institute for Techn (79387)  |
| Duncan High School (4903)       | Duncan Unified District (4228)    |
| Durango Detention (6823)        | Maricopa County Regional (4234)   |
| Dysart High School (5133)       | Dysart Unified District (4243)    |
| E-Institute at Acoma (81143)    | E-Institute Charter Scho (79059)  |
| E-Institute at Union Hi (79117) | E-Institute Charter Scho (79059)  |

| E-cademie (85515)               | E-cademie, A Charter Sch (85514) |
|---------------------------------|----------------------------------|
| E.A.G.L.E. Academy (10808)      | E.A.G.L.E. Academy, Inc. (5173)  |
| EDGE Charter School - N (80928) | EDGE School Inc. The (4421)      |
| EVIT ARCADIA HIGH SCHOO (87051) | East Valley Institute of (4516)  |
| EVIT Basha High (80662)         | East Valley Institute of (4516)  |
| EVIT CHAPARRAL HIGH SCH (87054) | East Valley Institute of (4516)  |
| EVIT CORONA DEL SOL HIG (86001) | East Valley Institute of (4516)  |
| EVIT CORONADO HIGH SCHO (87052) | East Valley Institute of (4516)  |
| EVIT DESERT MOUNTAIN HI (87055) | East Valley Institute of (4516)  |
| EVIT DESERT VISTA HIGH (86003)  | East Valley Institute of (4516)  |
| EVIT Hamilton (80963)           | East Valley Institute of (4516)  |
| EVIT MARCOS DE NIZA HIG (86000) | East Valley Institute of (4516)  |
| EVIT MCCLINTOCK HIGH SC (85999) | East Valley Institute of (4516)  |
| EVIT MOUNTAIN POINTE HI (86002) | East Valley Institute of (4516)  |
| EVIT SAGUARO HIGH SCHOO (87053) | East Valley Institute of (4516)  |
| EVIT TEMPE HIGH SCHOOL (85998)  | East Valley Institute of (4516)  |
| Eagleridge Enrichment P (4967)  | Mesa Unified District (4235)     |
| Eagles Aerie School (5522)      | Eagles Aerie Schools (4348)      |
| East Valley Academy (78932)     | Mesa Unified District (4235)     |
| East Valley Institute o (7282)  | East Valley Institute of (4516)  |
| Eastpointe High School (78836)  | Eastpointe High School, (78833)  |
| Ecotech Agricultural Ch (5553)  | Ecotech Academy of Scien (4364)  |
| Edge Charter School - C (6059)  | EDGE School Inc. The (4421)      |
| Edge Charter School - H (5860)  | EDGE School Inc. The (4421)      |
| Edge Charter School - P (6060)  | EDGE School Inc. The (4421)      |
| Edge Charter School - S (6058)  | EDGE School Inc. The (4421)      |
| Educational Opportunity (6193)  | Yuma Private Industry Co (4509)  |
| Edwards Hall Charter Sc (79097) | Peach Springs Unified Di (4369)  |
| El Dorado High School (78899)   | El Dorado Public Charter (4342)  |
| Emily Gray Junior High (5828)   | Tanque Verde Unified Dis (4408)  |
| Estrella Foothills High (79376) | Buckeye Union High Schoo (4284)  |
| Estrella High School (78900)    | Estrella Public Charter (79873)  |
| Evit Chandler High (7284)       | East Valley Institute of (4516)  |
| Evit Fountain Hills Voc (7288)  | East Valley Institute of (4516)  |
| Evit Gilbert (7287)             | East Valley Institute of (4516)  |
| Evit-Apache Junction (7286)     | East Valley Institute of (4516)  |
| Excalibur Charter Schoo (10339) | Excalibur Charter School (79214) |
| Excel Education Centers (6134)  | Excel Education Centers (81063)  |
| Excel Education Centers (6135)  | Excel Education Centers (81061)  |
| Excel Education Centers (6137)  | Excel Education Centers (81065)  |
| Excel Education Centers (6138)  | Excel Education Centers (81072)  |
| Excel Education Centers (6139)  | Excel Education Centers (81074)  |
| Excel Education Centers (78971) | Excel Education Centers (81059)  |
| Excel Education Centers (79566) | Excel Education Centers (81070)  |

| Excel Education Centers (81165) | Excel Education Centers (81074)  |
|---------------------------------|----------------------------------|
| Flagstaff Arts And Lead (4842)  | Flagstaff Arts And Leade (4202)  |
| Flagstaff High School (4819)    | Flagstaff Unified Distri (4192)  |
| Florence High School (5897)     | Florence Unified School (4437)   |
| Florence Unified (79804)        | Central Arizona Valley I (79385) |
| Flowing Wells High Scho (5791)  | Flowing Wells Unified Di (4405)  |
| Foothills Academy (5474)        | Foothills Academy (4309)         |
| Fort Thomas High School (4893)  | Ft Thomas Unified Distri (4221)  |
| Fountain Hills High Sch (5167)  | Fountain Hills Unified D (4247)  |
| Franklin Arts Academy - (79165) | Life School College Prep (5177)  |
| Fredonia High School (4828)     | Fredonia-Moccasin Unifie (4195)  |
| Fremont Junior High Sch (4971)  | Mesa Unified District (4235)     |
| Ft. Thomas High School (79650)  | Gila Institute for Techn (79387) |
| Ganado High School (4728)       | Ganado Unified School Di (4157)  |
| Ganado High School (81118)      | Northeast Arizona Techno (81114) |
| Gateway Early College H (5480)  | Maricopa County Communit (4314)  |
| Genesis Academy (5504)          | Genesis Academy (4332)           |
| George Smith (79489)            | Mesa Unified District (4235)     |
| Gila Bend High School (5019)    | Gila Bend Unified Distri (4238)  |
| Gila Institute for Tech (79388) | Gila Institute for Techn (79387) |
| Gila Preparatory Academ (79993) | Gila Educational Group d (79992) |
| Gilbert High School (5039)      | Gilbert Unified District (4239)  |
| Gilbert Learning Center (5041)  | Gilbert Unified District (4239)  |
| Glendale High School (5426)     | Glendale Union High Scho (4285)  |
| Globe High School (4855)        | Globe Unified District (4208)    |
| Grand Canyon College Pr (5494)  | Global Renaissance Acade (4324)  |
| Grand Canyon High Schoo (4825)  | Grand Canyon Unified Dis (4194)  |
| Greenway High School (5433)     | Glendale Union High Scho (4285)  |
| Guadalupe Regional High (5997)  | Maricopa County Regional (4234)  |
| Ha:san Preparatory & Le (5872)  | Ha:san Educational Servi (6369)  |
| Hamilton High School (6015)     | Chandler Unified Distric (4242)  |
| Harvest Preparatory Aca (79513) | Harvest Power Community (79501)  |
| Hayden High School (4873)       | Hayden-Winkelman Unified (4212)  |
| Hayden-Winkelman School (79790) | Cobre Valley Institute o (79391) |
| Hendrix Junior High Sch (4976)  | Mesa Unified District (4235)     |
| Heritage Academy (5509)         | Heritage Academy, Inc. (4336)    |
| Highland High School (5040)     | Gilbert Unified District (4239)  |
| Higley High School (79374)      | Higley Unified District (4248)   |
| Higley Satellite (79796)        | East Valley Institute of (4516)  |
| Holbrook High School (S (80060) | NAVIT (78786)                    |
| Holbrook High School (5610)     | Holbrook Unified Distric (4389)  |
| Homebound/Other Health (5425)   | Glendale Union High Scho (4285)  |
| Homebound (5998)                | Mesa Unified District (4235)     |
| Homebound (6245)                | Phoenix Union High Schoo (4286)  |
| Tromodulia (0273)               | 1 Hoema Omon High Schoo (7200)   |

| Hopi Jr/Sr High School (5649)                                  | Hopi Jr/Sr High School (4399)      |
|--|------------------------------------|
| Horizon Community Learn (78809)                                | Horizon Community Learni (79264)   |
| Horizon High School (5106)                                     | Paradise Valley Unified (4241)     |
| Howenstine High School (5767)                                  | Tucson Unified District (4403)     |
| Humanities & Sciences I (5506)                                 | International Commerce S (4334)    |
| Humanities and Sciences (81181)                                | Humanities and Sciences (4337)     |
| Humanities and Science (79623)                                 | Humanities and Sciences (4337)     |
| Independence High Schoo (5434)                                 | Glendale Union High Scho (4285)    |
| Integrity Education Cen (10811)                                | Integrity Education Corp (5174)    |
| Intelli-School - Metro (5530)                                  | PAS Charter, Inc., dba I (79953)   |
| Intelli-School - Paradi (10746)                                | Intelli-School, Inc. (4352)        |
| Intelli-School Charter (10745)                                 | RSD Charter School, Inc. (81033)   |
| Intelli-School (79952)   | SC Jensen Corporation, I (79951)   |
| International Commerce (5511)                                  | Humanities and Sciences (4337)     |
| International Commerce (78963)                                 | Humanities and Sciences (4337)     |
| International Commerce (79042)                                 | Humanities and Sciences (4337)     |
| International Studies A (5485)                                 | International Studies Ac (4318)    |
| Ira H. Hayes Memorial A (79114)                                | Ira H. Hayes Memorial Ap (79062)   |
| Ironwood High School (5015)                                    | Peoria Unified School Di (4237)    |
| Ironwood Ridge High Sch (79378)                                | Amphitheater Unified Dis (4406)    |
| Itzcalli Academy (79162)                                       | Calli Ollin_Academy (4465)         |
| JWJ Academy - Avondale (78975)                                 | East Valley Youth and Fa (6380)    |
| JWJ Academy - Main (5557)                                      | East Valley Youth and Fa (6380)    |
| James Madison Preparato (79113)                                | James Madison Preparator (79063)   |
| James Sandoval Preparat (79476)                                | James Sandoval Preparato (79475)   |
| Jefferson Academy of Ad (79974)                                | Founding Fathers Academi (79973)   |
| John Glenn Academy (79568)                                     | Air Academy Charter High (79567)   |
| Joseph City High School (80061)                                | NAVIT (78786)                      |
| Joseph City Jr/Sr High (5606)                                  | Joseph City Unified Dist (4388)    |
| Juvenile Detention Educ (78915)                                | Coconino County Regional (10386)   |
| Kestrel High School (79111)                                    | Kestrel Schools, Inc. (79065)      |
| Kids at Hope Academy (81042)                                   | Blueprint Education (81041)        |
| Kids at Hope Online Aca (81182)                                | Blueprint Education (81041)        |
| Kingman Academy of Lear (79373)                                | Kingman Academy Of Learn (4383)    |
| Kingman High School - N (5595)                                 | Kingman Unified School D (79598)   |
| Kingman High School - S (5594)                                 | Kingman Unified School D (79598)   |
| Kino Academy (79621)   | Pinnacle Education-Kino, (81009)   |
| Kino Junior High School (4970)                                 | Mesa Unified District (4235)       |
| Kofa High School (6190)  | Yuma Union High School D (4507)    |
| La Joya Community High (80051)                                 | Tolleson Union High Scho (4288)    |
| La Puerta High School (80982)                                  | OMEGA SCHOOLS d.b.a. Ome (4295)    |
| _  | OWIEGA SCHOOLS d.b.a. Offic (4293) |
| Lake Havasu Charter Sch (5598)                                 | Lake Havasu Charter Scho (4384)    |
| Lake Havasu Charter Sch (5598)  Lake Havasu High School (5565) |                                    |

| Learning Crossroads Bas (78962) | Learning Crossroads Basi (79216) |
|---------------------------------|----------------------------------|
| Learning Foundation Per (81102) | CAFA, Inc., dba Classics (79971) |
| Learning Institute, The (10814) | Phoenix School of Academ (6379)  |
| Legacy Elementary Schoo (79661) | Legacy Schools (79660)           |
| Liberty Academy (80005)         | Life School College Prep (5177)  |
| Liberty High School (4878)      | Liberty High School (4216)       |
| Life Skills Center of A (80300) | Life Skills Center of Ar (80299) |
| Lone Cactus Regional Hi (10448) | Maricopa County Regional (4234)  |
| Luz Academy of Tucson (5868)    | Luz Academy of Tucson, I (4427)  |
| Marana Distance Learnin (87083) | Marana Unified District (4404)   |
| Marana High School (5781)       | Marana Unified District (4404)   |
| Marcos De Niza High Sch (5446)  | Tempe Union High School (4287)   |
| Maricopa High School (5910)     | Maricopa Unified School (4441)   |
| Maricopa Unified (79803)        | Central Arizona Valley I (79385) |
| Mary Meredith High Scho (79329) | Tucson Unified District (4403)   |
| Maryvale High School (5441)     | Phoenix Union High Schoo (4286)  |
| Masada Charter School (79511)   | Masada Charter School, I (79499) |
| Maya High School (10748)        | Maya Public Charter High (79882) |
| Mayer Junior/Senior Hig (6106)  | Mayer Unified School Dis (4473)  |
| Mcclintock High School (5445)   | Tempe Union High School (4287)   |
| Mesa Detention (6822)           | Maricopa County Regional (4234)  |
| Mesa Distance Learning (78930)  | Mesa Unified District (4235)     |
| Mesa High Satellite Pro (85932) | East Valley Institute of (4516)  |
| Mesa High School (4980)         | Mesa Unified District (4235)     |
| Mesa Junior High School (4968)  | Mesa Unified District (4235)     |
| Mesa Vista High School (4966)   | Mesa Unified District (4235)     |
| Mesquite High School (6007)     | Gilbert Unified District (4239)  |
| Meta Academy High Schoo (85453) | Meta Academy, Inc. (85452)       |
| Metro Tech High School (6248)   | Phoenix Union High Schoo (4286)  |
| Metrocenter Academy (5435)      | Glendale Union High Scho (4285)  |
| Metropolitan Arts Insti (10847) | Metropolitan Arts Instit (5181)  |
| Mexicayotl Charter Scho (5972)  | Mexicayotl Academy, Inc. (4463)  |
| Miami High School (4869)        | Miami Unified District (4211)    |
| Miami School (79789)            | Cobre Valley Institute o (79391) |
| Midtown High School (80385)     | Vista Charter School (79907)     |
| Millennium High School (78926)  | Agua Fria Union High Sch (4289)  |
| Mingus Mountain Academy (6129)  | Mingus Mountain Estate R (4490)  |
| Mingus Union High Schoo (6127)  | Mingus Union High School (4488)  |
| Mingus Union High Schoo (79398) | Valley Academy for Caree (79397) |
| Mogollon HS (Heber-Over (78960) | NAVIT (78786)                    |
| Mogollon High School (5625)     | Heber-Overgaard Unified (4392)   |
| Mohave Accelerated Lear (79510) | Mohave Accelerated Learn (79498) |
| Mohave High School (5592)       | Colorado River Union Hig (4381)  |
| Montessori Education Ce (79707) | Montessori Education Cen (4363)  |

| Monument Valley High Sc (5644)  | Kayenta Unified District (4396)  |
|---------------------------------|----------------------------------|
| Monument Valley High Sc (81115) | Northeast Arizona Techno (81114) |
| Moon Valley High School (5430)  | Glendale Union High Scho (4285)  |
| Morenci Junior/Senior H (4906)  | Morenci Unified District (4230)  |
| Morningstar Academy (81199)     | Educational Administrati (81037) |
| Mountain Pointe High Sc (5448)  | Tempe Union High School (4287)   |
| Mountain Ridge High Sch (5163)  | Deer Valley Unified Dist (4246)  |
| Mountain Rose Academy (10885)   | Mountain Rose Academy, I (10879) |
| Mountain Shadows Educat (80091) | Apache Junction Unified (4443)   |
| Mountain View High Sate (85934) | East Valley Institute of (4516)  |
| Mountain View High Scho (4982)  | Mesa Unified District (4235)     |
| Mountain View High Scho (5782)  | Marana Unified District (4404)   |
| Mountainaire Academy (79187)    | Mountainaire Academy, LL (81048) |
| Mt Graham High School (4885)    | Safford Unified District (4218)  |
| Mt Tipton Elementary Sc (5580)  | Kingman Unified School D (79598) |
| Mt. Graham High School (80535)  | Gila Institute for Techn (79387) |
| Music Mountain Jr./Sr. (79287)  | Peach Springs Unified Di (4369)  |
| NAVIT Courses (79319)           | NAVIT (78786)                    |
| NFL YET College Prep Ac (5507)  | Espiritu Community Devel (4335)  |
| New Samaritan High Scho (81104) | New Samaritan High Schoo (81103) |
| New School For The Arts (5482)  | New School For The Arts (4316)   |
| New Visions Academy - S (79597) | New Visions Academy, Inc (79234) |
| New Visions Academy (10856)     | New Visions Academy, Inc (79234) |
| New West School (78972)         | New West Charter School, (6358)  |
| New World Educational C (78883) | New World Educational Ce (78882) |
| Nogales High School (5962)      | Nogales Unified District (4457)  |
| North Canyon High Schoo (5107)  | Paradise Valley Unified (4241)   |
| North High School (5442)        | Phoenix Union High Schoo (4286)  |
| North Pointe Preparator (79456) | Pointe Educational Servi (79455) |
| North Star Charter Scho (79702) | North Star Charter Schoo (79701) |
| Northern AZ Academy for (5650)  | Northern Arizona Academy (4400)  |
| Northern AZ Academy for (5652)  | Northern Arizona Academy (4400)  |
| Northland Preparatory A (4845)  | Northland Preparatory Ac (4204)  |
| Nosotros Academy (79899)        | Nosotros, Inc (79881)            |
| Oasis High School (78955)       | OMEGA SCHOOLS d.b.a. Ome (4295)  |
| Ocotillo High School (78813)    | Ocotillo Public Charter (79874)  |
| Ombudsman Learning Cent (10737) | Ombudsman Educational Se (4323)  |
| Ombudsman Learning Cent (5493)  | Ombudsman Educational Se (4323)  |
| Ombudsman Learning Cent (78814) | Ombudsman Educational Se (4323)  |
| Ombudsman Learning Cent (79174) | Ombudsman Educational Se (4323)  |
| Ombudsman Learning Cent (80026) | Ombudsman Educational Se (4323)  |
| Omega Alpha Academy Sch (79504) | Omega Alpha Academy (79503)      |
| Omega Alpha Academy Sch (79505) | Omega Alpha Academy (79503)      |
| Omega University High S (80438) | OMEGA SCHOOLS d.b.a. Ome (4295)  |
|                                 | ` '                              |

| PACE Alternative (5765)         | Tucson Unified District (4403)   |
|---------------------------------|----------------------------------|
| PACE Preparatory Academ (79108) | PACE Preparatory Academy (79068) |
| PACE Preparatory Academ (80437) | PACE Preparatory Academy (79068) |
| PPEP TEC - 'Lito' Pena (5874)   | PPEP & Affiliates (4431)         |
| PPEP TEC - Alice S. Pau (5876)  | PPEP & Affiliates (4431)         |
| PPEP TEC - Celestino Fe (5873)  | PPEP & Affiliates (4431)         |
| PPEP TEC - Cesar Chavez (5878)  | PPEP & Affiliates (4431)         |
| PPEP TEC - Colin L. Pow (5880)  | PPEP & Affiliates (4431)         |
| PPEP TEC - Coy Payne Le (5875)  | PPEP & Affiliates (4431)         |
| PPEP TEC - Eugene Lopez (5885)  | PPEP & Affiliates (4431)         |
| PPEP TEC - John David A (5884)  | PPEP & Affiliates (4431)         |
| PPEP TEC - Jose Yepez L (5879)  | PPEP & Affiliates (4431)         |
| PPEP TEC - Manuel Borjo (5883)  | PPEP & Affiliates (4431)         |
| PPEP TEC - Raul H. Cast (5877)  | PPEP & Affiliates (4431)         |
| PPEP TEC - Victor Solte (5882)  | PPEP & Affiliates (4431)         |
| Page High School (4832)         | Page Unified District (4196)     |
| Palo Verde High Magnet (5758)   | Tucson Unified District (4403)   |
| Pantano High School (84665)     | Vail Unified District (4413)     |
| Paradise Valley High Sc (5105)  | Paradise Valley Unified (4241)   |
| Parker Alternative Scho (80408) | Parker Unified School Di (4510)  |
| Parker High School (6197)       | Parker Unified School Di (4510)  |
| Pass Alternative High S (6271)  | Tucson Unified District (4403)   |
| Patagonia Union High Sc (5971)  | Patagonia Union High Sch (4462)  |
| Pathfinder Academy (10753)      | Pathfinder Academy, LLC (81045)  |
| Pathways Charter High S (78891) | Pathways Charter Schools (78890) |
| Pathways Learning Cente (10866) | Chandler Unified Distric (4242)  |
| Payson Center for Succe (10822) | Payson Unified District (4209)   |
| Payson High School - Sa (81202) | NAVIT (78786)                    |
| Payson High School (4860)       | Payson Unified District (4209)   |
| Peoria Accelerated High (78817) | Peoria Accelerated Publi (79875) |
| Peoria High School (5013)       | Peoria Unified School Di (4237)  |
| Peoria eCampus (81207)          | Peoria Unified School Di (4237)  |
| Phoenix Regional High S (4911)  | Maricopa County Regional (4234)  |
| Phoenix School Of Acade (6046)  | Phoenix School of Academ (6379)  |
| Phoenix Thomas J. Pappa (79708) | Maricopa County Regional (4234)  |
| Pima High School Satell (79649) | Gila Institute for Techn (79387) |
| Pima High School (4891)         | Pima Unified District (4220)     |
| Pima Partnership School (79960) | Pima Prevention Partners (79959) |
| Pima Vocational High Sc (6057)  | Pima County Board of Sup (4420)  |
| Pimeria Alta (85849)            | Santa Cruz County Distri (85848) |
| Pinal County Special Ed (8009)  | Pinal County Special Edu (4436)  |
| Pinnacle Charter High S (79619) | Pinnacle Education-WMCB, (79439) |
| Pinnacle High School - (10750)  | Pinnacle Education-Casa (81011)  |
| Pinnacle High School - (5463)   | Pinnacle Education-Tempe (81001) |

| Pinnacle High School - (5464)   | Pinnacle Education-Mesa, (80999) |
|---------------------------------|----------------------------------|
| Pinnacle High School (79268)    | Paradise Valley Unified (4241)   |
| Pinnacle Virtual High S (81180) | Pinnacle Education-Tempe (81001) |
| Pinon High School (5613)        | Pinon Unified District (4390)    |
| Pinon High School (81116)       | Northeast Arizona Techno (81114) |
| Polaris High School (5109)      | Paradise Valley Unified (4241)   |
| Ponderosa High School (85842)   | Coconino County Regional (10386) |
| Poston Junior High Scho (4973)  | Mesa Unified District (4235)     |
| Powell Junior High Scho (4972)  | Mesa Unified District (4235)     |
| Precision Academy Syste (10823) | Precision Academy System (79217) |
| Precision Academy (80006)       | Avondale Learning dba Pr (79929) |
| Premier Charter High Sc (79570) | Premier Charter High Sch (79569) |
| Prescott High School (8135)     | Prescott Unified Distric (4466)  |
| Prescott Valley School (80004)  | Success School (79453)           |
| Presidio High School (5865)     | Presidio School (4425)           |
| Primavera - Online (81178)      | Primavera Technical Lear (79461) |
| Primavera Technical Lea (79463) | Primavera Technical Lear (79461) |
| Project More High Schoo (6264)  | Tucson Unified District (4403)   |
| Project New Start (4803)        | Flagstaff Unified Distri (4192)  |
| Pueblo High Magnet Scho (5759)  | Tucson Unified District (4403)   |
| Queen Creek High School (5141)  | Queen Creek Unified Dist (4245)  |
| Queen Creek Satellite (80514)   | East Valley Institute of (4516)  |
| RCB High School - Mesa (79436)  | AIBT Non-Profit Charter (79435)  |
| RCB High School - Phoen (79123) | AIBT Non-Profit Charter (79053)  |
| Rainbow Accommodation S (7654)  | Rainbow Accommodation Sc (4386)  |
| Ray High School (5900)          | Ray Unified District (4438)      |
| Raymond S. Kellis (85835)       | Peoria Unified School Di (4237)  |
| Red Mesa High School (4741)     | Red Mesa Unified Distric (4159)  |
| Red Mesa High School (81119)    | Northeast Arizona Techno (81114) |
| Red Mountain High Satel (85936) | East Valley Institute of (4516)  |
| Red Mountain High Schoo (4984)  | Mesa Unified District (4235)     |
| Renaissance Academy - A (10741) | Renaissance Educational (4166)   |
| Renaissance Academy - H (78988) | Renaissance Educational (4166)   |
| Renaissance Academy - M (10740) | Renaissance Educational (4166)   |
| Renaissance Academy - S (10739) | Renaissance Educational (4166)   |
| Rhodes Junior High Scho (4974)  | Mesa Unified District (4235)     |
| Rillito Center (5803)           | Amphitheater Unified Dis (4406)  |
| Rincon High School (5760)       | Tucson Unified District (4403)   |
| Rio Rico High School (5966)     | Santa Cruz Valley Unifie (4458)  |
| River Valley High Schoo (5593)  | Colorado River Union Hig (4381)  |
| Roadrunner High School (79725)  | Paradise Valley Unified (4241)   |
| Round Valley High Schoo (4721)  | Round Valley Unified Dis (4155)  |
| Round Valley High Schoo (78957) | NAVIT (78786)                    |
| S H A R P (4965)                | Mesa Unified District (4235)     |

| S.T.A.R. Academic Cente (6288)  | Sunnyside Unified Distri (4407)  |
|---------------------------------|----------------------------------|
| SABIS International (5515)      | Phoenix Education Manage (4340)  |
| SEES Charter School (78851)     | Scottsdale Educational E (79233) |
| STARS Prep Academy - Sc (85231) | Peach Springs Unified Di (4369)  |
| Sabino High School (5761)       | Tucson Unified District (4403)   |
| Safford High School Sat (79647) | Gila Institute for Techn (79387) |
| Safford High School (4884)      | Safford Unified District (4218)  |
| Saguaro High School (5068)      | Scottsdale Unified Distr (4240)  |
| Sahuarita High School (5843)    | Sahuarita Unified Distri (4411)  |
| Sahuaro High School (5762)      | Tucson Unified District (4403)   |
| Salome High School (6203)       | Bicentennial Union High (4515)   |
| Salt River High School (5489)   | Salt River Pima-Maricopa (4320)  |
| San Carlos High School (4864)   | San Carlos Unified Distr (4210)  |
| San Luis High School (80409)    | Yuma Union High School D (4507)  |
| San Manuel High School (5904)   | Mammoth-San Manuel Unifi (4439)  |
| San Pedro Valley High S (85879) | Benson Unified School Di (79226) |
| San Simon High School (79678)   | Cochise Technology Distr (79403) |
| San Simon School (4760)         | San Simon Unified Distri (4172)  |
| Sanders Valley High Sch (81121) | Northeast Arizona Techno (81114) |
| Sandra Day O'Connor Hig (80317) | Deer Valley Unified Dist (4246)  |
| Santa Cruz Alternative (5961)   | Nogales Unified District (4457)  |
| Santa Cruz Valley Union (5951)  | Santa Cruz Valley Union (4454)   |
| Santa Rita High School (5763)   | Tucson Unified District (4403)   |
| Scholars Academy, The (6204)    | E.Q. Scholars, Inc. (6360)       |
| School for Integrated A (79450) | Arizona School for Integ (79449) |
| School for Integrated A (79726) | Arizona School for Integ (79449) |
| Sedona Red Rock High Sc (6085)  | Sedona-Oak Creek Joint U (4467)  |
| Sedona-Oak Creek Joint (79626)  | Valley Academy for Caree (79397) |
| Seligman High School (6105)     | Seligman Unified Distric (4472)  |
| Sentinel Peak High Scho (6054)  | Flowing Wells Unified Di (4405)  |
| Sequoia Charter School (10849)  | Sequoia Charter School, (6446)   |
| Sequoia Choice School A (5500)  | Sequoia Choice Schools, (4329)   |
| Sequoia Ranch (80480)           | Sequoia Ranch School, LL (81052) |
| Sequoia School for the (79219)  | Sequoia School for the D (81050) |
| Shadow Mountain High Sc (5108)  | Paradise Valley Unified (4241)   |
| Shelby School, The (79132)      | Shelby School The (79131)        |
| Shepherd Junior High Sc (4977)  | Mesa Unified District (4235)     |
| Shonto Preparatory Tech (5653)  | Shonto Governing Board o (6353)  |
| Show Low High School - (78959)  | NAVIT (78786)                    |
| Show Low High School (5632)     | Show Low Unified Distric (4393)  |
| Sierra Summit Academy (79648)   | Sierra Summit Academy (79643)    |
| Sierra Vista Academy (79644)    | Scottsdale Unified Distr (4240)  |
| Sinagua High School (4821)      | Flagstaff Unified Distri (4192)  |
| Skyline High Satellite (85937)  | East Valley Institute of (4516)  |

| Skyline High School (78917)     | Mesa Unified District (4235)     |
|---------------------------------|----------------------------------|
| Skyline Technical High (79092)  | Skyline Technical High S (79084) |
| Skyline West High Schoo (79612) | Skyline Technical High S (79084) |
| Snowflake High School - (78958) | NAVIT (78786)                    |
| Snowflake High School (5618)    | Snowflake Unified Distri (4391)  |
| Sonoran Desert School (78869)   | Sonoran Desert School (78868)    |
| Sonoran Science Academy (79127) | Daisy Education Corporat (79049) |
| South Mountain High Sch (5443)  | Phoenix Union High Schoo (4286)  |
| South Pointe High Schoo (80990) | South Pointe Public Char (80989) |
| Southern Arizona Commun (79028) | Southern Arizona Communi (79000) |
| Southgate Academy (79091)       | Southgate Academy, Inc. (79085)  |
| Southwest Alternative H (6277)  | Tucson Unified District (4403)   |
| Spectrum Regional Acade (80962) | Maricopa County Regional (4234)  |
| St David Elementary Sch (4761)  | St David Unified Distric (4173)  |
| St David High School (4762)     | St David Unified Distric (4173)  |
| St Johns High Schools (4711)    | St Johns Unified Distric (4153)  |
| St Lukes Hospital (10453)       | Maricopa County Regional (4234)  |
| St. David High School (79677)   | Cochise Technology Distr (79403) |
| St. Johns High School (79688)   | NAVIT (78786)                    |
| Stapley Junior High Sch (4979)  | Mesa Unified District (4235)     |
| Star Valley School (80391)      | New Visions Academy, Inc (79234) |
| StarShine Academy (80475)       | StarShine Academy (85807)        |
| Student Choice High Sch (79022) | GAR, LLC dba Student Cho (78997) |
| Summit High School (10749)      | Summit Public Charter Hi (79876) |
| Sun Valley High School (6347)   | Sun Valley Public Charte (79877) |
| Sundown High School (6842)      | Mesa Unified District (4235)     |
| Sundown High School (80053)     | Dysart Unified District (4243)   |
| Sunnyside Charter and M (79913) | Sunnyside Charter and Mo (79912) |
| Sunnyside High School (5827)    | Sunnyside Unified Distri (4407)  |
| Sunnyslope High School (5427)   | Glendale Union High Scho (4285)  |
| Sunrise Mountain High S (5017)  | Peoria Unified School Di (4237)  |
| Suns-Diamondback Educat (79617) | Phoenix Union High Schoo (4286)  |
| Superior School (79452)         | Superior School (79451)          |
| Superior School (79791)         | Cobre Valley Institute o (79391) |
| Superior Senior High Sc (5907)  | Superior Unified School (4440)   |
| TAPP (6841)                     | Mesa Unified District (4235)     |
| TUSD - Distance Learnin (85924) | Tucson Unified District (4403)   |
| Taylor Junior High Scho (4975)  | Mesa Unified District (4235)     |
| Teacher Preparation Cha (81175) | Maricopa Community Colle (81174) |
| Technology and Leadersh (81146) | Gilbert Unified District (4239)  |
| Teenage Parent Program (6272)   | Tucson Unified District (4403)   |
| Telesis Preparatory Aca (78857) | Telesis Center for Learn (79218) |
| Tempe Accelerated High (6349)   | Tempe Accelerated Public (79878) |
| Tempe High School (5444)        | Tempe Union High School (4287)   |

| Tempe Preparatory Acade (5549)  | Tempe Preparatory Academ (4361)  |
|---------------------------------|----------------------------------|
| Thatcher High School Sa (79689) | Gila Institute for Techn (79387) |
| Thatcher High School (4889)     | Thatcher Unified Distric (4219)  |
| The Berean Schools (81028)      | Cochise Community Develo (81027) |
| The Buckeye Academy (80665)     | Buckeye Union High Schoo (4284)  |
| The RAC Center (8330)           | AZ Dept of Juvenile Corr (8326)  |
| The Vail High School (10855)    | Vail Unified District (4413)     |
| Thomas Jefferson High S (79978) | Air Academy Charter High (79977) |
| Thunderbird High School (5432)  | Glendale Union High Scho (4285)  |
| Tolleson Union High Sch (5452)  | Tolleson Union High Scho (4288)  |
| Toltecali Academy (80033)       | Calli Ollin Academy dba (80032)  |
| Tombstone High School (4751)    | Tombstone Unified Distri (4168)  |
| Tombstone High School (79679)   | Cochise Technology Distr (79403) |
| Transformational Learni (79433) | TLC Charter Schools, Inc (79428) |
| Trevor Browne High Scho (5437)  | Phoenix Union High Schoo (4286)  |
| Tri-City Prep High Scho (78821) | Mary Ellen Halvorson Edu (10965) |
| Tri-City Vo/Tech High S (79486) | Tri-City Vo/Tech High Sc (79485) |
| Tse'yaato' High School (81127)  | Coconino County Regional (10386) |
| Tuba City Alternative S (78916) | Tuba City Unified Distri (4197)  |
| Tuba City High School (4838)    | Tuba City Unified Distri (4197)  |
| Tucson Accelerated High (6350)  | Tucson Accelerated Publi (79880) |
| Tucson Magnet High Scho (5764)  | Tucson Unified District (4403)   |
| Tucson Preparatory Scho (5892)  | Tucson Preparatory Schoo (6374)  |
| Tucson Urban League Aca (5889)  | Tucson Urban League, Inc (4434)  |
| Tumbleweed Regional Lea (80410) | Maricopa County Regional (4234)  |
| Turquoise Dawn Alternat (5980)  | Chinle Unified District (4158)   |
| Unity Regional High Sch (5996)  | Maricopa County Regional (4234)  |
| University High School (5766)   | Tucson Unified District (4403)   |
| Valley High School (4724)       | Sanders Unified District (4156)  |
| Valley Union High Schoo (4800)  | Valley Union High School (4190)  |
| Valley Union High Schoo (79676) | Cochise Technology Distr (79403) |
| Vechij Himdag Mashchama (5952)  | Vechij Himdag Alternativ (4455)  |
| Veritas Preparatory Aca (80994) | Veritas Preparatory Acad (80992) |
| Victory High School - C (78822) | Victory High School, Inc (4358)  |
| Villa Oasis Interschola (6067)  | Mary C O'Brien Accommoda (4435)  |
| Virtual Learning Academ (85820) | Saddle Mountain Unified (4254)   |
| Vision Charter School (5871)    | Vision Charter Schools, (4430)   |
| Vista Alternative Schoo (6302)  | Yuma Union High School D (4507)  |
| Washington High School (5428)   | Glendale Union High Scho (4285)  |
| West Phoenix High Schoo (6348)  | West Phoenix Public Char (79879) |
| West-MEC - Agua Fria Hi (81157) | West-MEC - Western Maric (80923) |
| West-MEC - Buckeye Unio (81158) | West-MEC - Western Maric (80923) |
| West-MEC - Cactus High (81150)  | West-MEC - Western Maric (80923) |
| West-MEC - Centennial H (81148) | West-MEC - Western Maric (80923) |

# To find the HIGH SCHOOL dropout rate for a school named $\_\_\_$ ,

# look under the district/charter holder named $\_\_\_$ .

| West-MEC - Desert Edge (81156)  | West-MEC - Western Maric (80923) |
|---------------------------------|----------------------------------|
| West-MEC - Dysart High (81153)  | West-MEC - Western Maric (80923) |
| West-MEC - Estrella Foo (81159) | West-MEC - Western Maric (80923) |
| West-MEC - Ironwood Hig (81149) | West-MEC - Western Maric (80923) |
| West-MEC - Millennium H (81155) | West-MEC - Western Maric (80923) |
| West-MEC - Peoria High (81151)  | West-MEC - Western Maric (80923) |
| West-MEC - Raymond S. K (85867) | West-MEC - Western Maric (80923) |
| West-MEC - Sunrise Moun (81152) | West-MEC - Western Maric (80923) |
| West-MEC - Virtual Lear (86309) | West-MEC - Western Maric (80923) |
| West-MEC - Willow Canyo (81154) | West-MEC - Western Maric (80923) |
| WestMark High School (79440)    | Pinnacle Education-WMAA, (81003) |
| Westland School (10801)         | Cholla Academy (5186)            |
| Westview High School (5453)     | Tolleson Union High Scho (4288)  |
| Westwind Preparatory Ac (5556)  | Westwind Children's Serv (6363)  |
| Westwood High Satellite (85933) | East Valley Institute of (4516)  |
| Westwood High School (4981)     | Mesa Unified District (4235)     |
| White Mountain Institut (79646) | Show Low Unified Distric (4393)  |
| Wickenburg Alternative (4988)   | Wickenburg Unified Distr (4236)  |
| Wickenburg High School (4987)   | Wickenburg Unified Distr (4236)  |
| Willcox High School (4757)      | Willcox Unified District (4170)  |
| Willcox High School (79675)     | Cochise Technology Distr (79403) |
| Williams High School (4823)     | Williams Unified Distric (4193)  |
| Willow Canyon High Scho (81113) | Dysart Unified District (4243)   |
| Wilson Charter High Sch (6371)  | Wilson Charter High Scho (6370)  |
| Window Rock High School (4717)  | Window Rock Unified Dist (4154)  |
| Window Rock High School (81120) | Northeast Arizona Techno (81114) |
| Winslow High School (5604)      | Winslow Unified District (4387)  |
| Winslow High School (80062)     | NAVIT (78786)                    |
| YCFA Achieve Academy (79956)    | YCFA Achieve Academy dba (79955) |
| Yavapai County High Sch (79380) | Yavapai Accommodation Sc (79379) |
| Young Teaching High Sch (4875)  | Young Elementary Distric (4213)  |
| Yuma High School (6189)         | Yuma Union High School D (4507)  |

# APPENDIX C: ELEMENTARY SCHOOL CROSS-REFERENCE

Having trouble locating a dropout rate for elementary grades? Table 11 is arranged by district/charter holder (in alphabetical order). On the following pages, you can search for a school and determine under which district or charter holder it is listed (schools listed in alphabetical order).

For schools not listed here, no data was submitted.

# **ELEMENTARY CROSS-REFERENCE**

To find the ELEMENTARY dropout rate for a look under the district/charter holder named \_\_\_\_\_. school named \_\_\_\_\_,

| School                          | District                         |
|---------------------------------|----------------------------------|
| 4-Winds Academy (79999)         | 4-Winds Academy, Incorpo (79998) |
| A. C. E. (5768)                 | Marana Unified District (4404)   |
| ACCLAIM Charter School (5496)   | Acclaim Charter School (4325)    |
| ACE Middle (84661)              | Phoenix Elementary Distr (4256)  |
| Abraham Lincoln Traditi (5274)  | Washington Elementary Sc (4260)  |
| Academy Of Excellence (5461)    | Academy Of Excellence, I (4296)  |
| Academy of Arizona - Ma (79124) | Academy of Arizona (79052)       |
| Academy of Arizona - No (84309) | Academy of Arizona (79052)       |
| Academy of Excellence - (85863) | Academy Of Excellence, I (4296)  |
| Academy of Hope (79101)         | Academy of Hope, The (79075)     |
| Academy of Math and Sci (79094) | Academy of Math and Scie (79961) |
| Academy of Tucson Middl (79986) | Academy of Tucson, Inc. (78897)  |
| Accelerated Learning Ch (78832) | Accelerated Learning Cha (78830) |
| Accelerated Learning La (5891)  | Accelerated Learning Lab (6364)  |
| Adalberto M. Guerrero S (79641) | El Centro for the Study (79640)  |
| Aguila Elementary Schoo (5187)  | Aguila Elementary Distri (4249)  |
| Ajo Middle School (85841)       | Ajo Unified District (4409)      |
| Alfred F Garcia School (5293)   | Murphy Elementary Distri (4265)  |
| Alhambra Traditional Sc (5381)  | Alhambra Elementary Dist (4280)  |
| Alice Vail Middle Schoo (5750)  | Tucson Unified District (4403)   |
| Allsports Academy (79681)       | Allsport Enterprises, In (81031) |
| Alpine Elementary Schoo (4743)  | Alpine Elementary Distri (4161)  |
| Alta E Butler School (5236)     | Isaac Elementary Distric (4259)  |
| Alta Loma School (4994)         | Peoria Unified School Di (4237)  |
| Altar Valley Middle Sch (5859)  | Altar Valley Elementary (4418)   |
| AmeriSchools Academy - (6063)   | Ideabanc, Inc. (6355)            |
| AmeriSchools Academy - (78904)  | Ideabanc, Inc. (6355)            |
| AmeriSchools Academy - (79296)  | Ideabanc, Inc. (6355)            |
| American Heritage Acade (6366)  | American Heritage Academ (6365)  |
| Amphitheater Middle Sch (5805)  | Amphitheater Unified Dis (4406)  |
| Amy L. Houston Academy (5375)   | Roosevelt Elementary Dis (4279)  |
| Andalucia Middle School (5382)  | Alhambra Elementary Dist (4280)  |

| Anthem School (78922)           | Deer Valley Unified Dist (4246)  |
|---------------------------------|----------------------------------|
| Apache Elementary Schoo (4786)  | Apache Elementary Distri (4178)  |
| Apache Elementary Schoo (5006)  | Peoria Unified School Di (4237)  |
| Apache Middle School (4782)     | Sierra Vista Unified Dis (4175)  |
| Apex Academy (79177)            | Apex Public Charter Acad (79871) |
| Apollo Middle School (5809)     | Sunnyside Unified Distri (4407)  |
| Arcadia Neighborhood Le (5046)  | Scottsdale Unified Distr (4240)  |
| Arizona Academy of Scie (10755) | Arizona Academy of Scien (6378)  |
| Arizona Charter Academy (79454) | Success School (79453)           |
| Arizona Conservatory fo (79982) | Choice Education and Dev (79981) |
| Arizona Desert Elementa (10869) | Tolleson Elementary Dist (4264)  |
| Arizona School For The (5519)   | Arizona School For The A (4345)  |
| Arizona Upgrade Academy (85457) | Arizona Up Grade Academy (85456) |
| Arizona Virtual Academy (79705) | PPEP & Affiliates (4431)         |
| Arlington Elementary Sc (5354)  | Arlington Elementary Dis (4274)  |
| Arthur M Hamilton Schoo (5290)  | Murphy Elementary Distri (4265)  |
| Arts Academy at South M (10851) | P.L.C. Charter Schools (6235)    |
| Ascending Roots Scholas (79949) | Ascending Roots Scholast (79948) |
| Ash Creek Elementary (4797)     | Ash Creek Elementary Dis (4187)  |
| Ash Fork Middle School (6102)   | Ash Fork Joint Unified D (4471)  |
| Ashton Ranch Elementary (81111) | Dysart Unified District (4243)   |
| Atkinson Middle School (78980)  | Cartwright Elementary Di (4282)  |
| Avalon Elementary at Sa (81173) | Excalibur Charter School (79214) |
| Avondale Middle School (5350)   | Avondale Elementary Dist (4272)  |
| BASIS Tucson (6065)             | BASIS School, Inc. (6361)        |
| Baboquivari Middle Scho (5846)  | Indian Oasis-Baboquivari (4412)  |
| Bagdad High School (6089)       | Bagdad Unified District (4468)   |
| Bales Elementary School (81110) | Buckeye Elementary Distr (4269)  |
| Balsz School (5319)             | Balsz Elementary Distric (4268)  |
| Barcelona Middle School (5384)  | Alhambra Elementary Dist (4280)  |
| Basis Scottsdale (81079)        | Basis School, Inc Sco (81078)    |
| Beaver Creek School (6116)      | Beaver Creek Elementary (4481)   |
| Beaver Dam Elementary (5579)    | Littlefield Unified Dist (4374)  |
| Belle Affeld Beloved Hu (81019) | Humanistic Education Aut (81018) |
| Benjamin Franklin Chart (5537)  | Benjamin Franklin Charte (4355)  |
| Bennett Academy (5475)          | Twenty First Century Cha (4310)  |
| Benson Middle School (4794)     | Benson Unified School Di (79226) |
| Bicentennial North Scho (5340)  | Glendale Elementary Dist (4271)  |
| Big Park Community Scho (6084)  | Sedona-Oak Creek Joint U (4467)  |
| Black Mountain Elementa (5577)  | Kingman Unified School D (79598) |
| Blue Ridge Jr High Scho (5647)  | Blue Ridge Unified Distr (4397)  |
| Bogle Junior High Schoo (5125)  | Chandler Unified Distric (4242)  |
| Bonita Elementary Schoo (4896)  | Bonita Elementary Distri (4224)  |
| Booth-Fickett Math/Scie (5738)  | Tucson Unified District (4403)   |
|                                 |                                  |

| Bouse Elementary School (6201)  | Bouse Elementary Distric (4513)  |
|---------------------------------|----------------------------------|
| Bowie High School (4759)        | Bowie Unified District (4171)    |
| Bradshaw Mountain Middl (6091)  | Humboldt Unified Distric (4469)  |
| Bright Ideas Charter Sc (78855) | Peach Springs Unified Di (4369)  |
| Brimhall Junior High Sc (4978)  | Mesa Unified District (4235)     |
| Brooks Academy (5369)           | Roosevelt Elementary Dis (4279)  |
| Buckeye Elementary Scho (5323)  | Buckeye Elementary Distr (4269)  |
| Bullhead City Jr High S (5587)  | Bullhead City Elementary (4378)  |
| Burke Basic School (78788)      | American Basic Schools L (79215) |
| C J Jorgensen School (5368)     | Roosevelt Elementary Dis (4279)  |
| C O Greenfield School (5376)    | Roosevelt Elementary Dis (4279)  |
| C. Doby Middle School (80983)   | OMEGA SCHOOLS d.b.a. Ome (4295)  |
| CAPE School-Adult (5656)        | Pima Accommodation Distr (4401)  |
| CAPE School-Juvenile (5654)     | Pima Accommodation Distr (4401)  |
| Cactus Middle School (79692)    | Casa Grande Elementary D (4446)  |
| Calabasas Middle School (5965)  | Santa Cruz Valley Unifie (4458)  |
| Camp Verde Middle Schoo (6099)  | Camp Verde Unified Distr (4470)  |
| Canon School (6119)             | Canon Elementary Distric (4484)  |
| Canyon Breeze Elementar (79265) | Pendergast Elementary Di (4283)  |
| Canyon Day Junior High (5635)   | Whiteriver Unified Distr (4394)  |
| Canyon Elementary Schoo (5007)  | Peoria Unified School Di (4237)  |
| Carden Traditional Scho (80463) | Carden Elementary School (79055) |
| Carden of Tucson (78859)        | Carden of Tucson, Inc. (78858)   |
| Career Success School - (80050) | Career Success Schools (79047)   |
| Carl T. Smith Middle Sc (79819) | Isaac Elementary Distric (4259)  |
| Carmel Community Arts a (5505)  | Carmel Community, Inc. (4333)    |
| Carpe Diem Academy (80002)      | Carpe Diem Collegiate Hi (80001) |
| Carson Junior High Scho (4969)  | Mesa Unified District (4235)     |
| Carson Middle School (5736)     | Tucson Unified District (4403)   |
| Casa Grande Middle Scho (5934)  | Casa Grande Elementary D (4446)  |
| Castle Dome Middle Scho (6163)  | Yuma Elementary District (4499)  |
| Catalina Ventura School (5385)  | Alhambra Elementary Dist (4280)  |
| Cedar Hills School (5570)       | Hackberry School Distric (4371)  |
| Centennial Middle Schoo (78935) | Crane Elementary Distric (4501)  |
| Center for Academic Suc (85876) | Cochise Private Industry (4191)  |
| Center for Educational (5521)   | Allen-Cochran Enterprise (4347)  |
| Cesar Chavez Middle Sch (78885) | Cesar Chavez Middle Scho (78884) |
| Cesar E Chavez Communit (5363)  | Roosevelt Elementary Dis (4279)  |
| Challenger Middle Schoo (5342)  | Glendale Elementary Dist (4271)  |
| Challenger Middle Schoo (5824)  | Sunnyside Unified Distri (4407)  |
| Chancellor Arizona Conn (81179) | Sierra Vista Charter Sch (79985) |
| Chancellor Charter Scho (79638) | Sierra Vista Charter Sch (79985) |
| Chaparral Middle School (5811)  |                                  |
| Chapartar Widdle Belloof (5011) | Sunnyside Unified Distri (4407)  |

| Cheyenne Traditional El (5059)  | Scottsdale Unified Distr (4240)  |
|---------------------------------|----------------------------------|
| Chinle Junior High Scho (4731)  | Chinle Unified District (4158)   |
| Cholla Middle School (5249)     | Washington Elementary Sc (4260)  |
| Cimarron Springs Elemen (81112) | Dysart Unified District (4243)   |
| Civano Charter School (78835)   | Vail Unified District (4413)     |
| Clarkdale-Jerome Elemen (6122)  | Clarkdale-Jerome Element (4486)  |
| Classics and Four Arts (79972)  | CAFA, Inc., dba Classics (79971) |
| Cloves C Campbell Sr El (79012) | Roosevelt Elementary Dis (4279)  |
| Cochise Elementary Scho (4785)  | Cochise Elementary Distr (4177)  |
| Cocopah Middle School (5065)    | Scottsdale Unified Distr (4240)  |
| Collier Elementary (79618)      | Littleton Elementary Dis (4278)  |
| Colonel Smith Middle Sc (4748)  | Fort Huachuca Accommodat (4167)  |
| Colorado City Jr High S (5568)  | Colorado City Unified Di (4370)  |
| Concho Elementary Schoo (4742)  | Concho Elementary Distri (4160)  |
| Congress Elementary Sch (6114)  | Congress Elementary Dist (4479)  |
| Connolly Middle School (5231)   | Tempe School District (4258)     |
| Continental Elementary (5855)   | Continental Elementary D (4416)  |
| Copper King Elementary (5423)   | Pendergast Elementary Di (4283)  |
| Copper Ridge Middle Sch (79230) | Scottsdale Unified Distr (4240)  |
| Copperwood School (4997)        | Peoria Unified School Di (4237)  |
| Cordova Middle School (5386)    | Alhambra Elementary Dist (4280)  |
| Coronado Elementary Sch (4789)  | Palominas Elementary Dis (4180)  |
| Coronado Elementary Sch (79227) | Higley Unified District (4248)   |
| Coronado K-8 School (5799)      | Amphitheater Unified Dis (4406)  |
| Cortez Park Charter Mid (79989) | Cortez Park Charter Midd (79988) |
| Cotton Boll School (4999)       | Peoria Unified School Di (4237)  |
| Cottonwood Middle Schoo (6124)  | Cottonwood-Oak Creek Ele (4487)  |
| Country Gardens Charter (79102) | Higley Unified District (4248)   |
| Country Meadows Element (79223) | Peoria Unified School Di (4237)  |
| Countryside Elementary (80052)  | Dysart Unified District (4243)   |
| Coyote Hills Elementary (79222) | Peoria Unified School Di (4237)  |
| Coyote Ridge (79782)            | Glendale Elementary Dist (4271)  |
| Crane Middle School (6172)      | Crane Elementary Distric (4501)  |
| Creighton Elementary Sc (5283)  | Creighton Elementary Dis (4263)  |
| Crittenton Youth Academ (5466)  | Florence Crittenton Serv (4300)  |
| Crown King Elementary S (6118)  | Crown King Elementary Di (4483)  |
| D.W. Higgins Institute (5497)   | D.W. Higgins Institute (4326)    |
| Dan Hinton Accommodatio (4879)  | Graham County Special Se (4217)  |
| Dateland Elementary Sch (6180)  | Hyder Elementary Distric (4502)  |
| David Crockett School (5320)    | Balsz Elementary Distric (4268)  |
| Davis Education Center (6368)   | Davis Education Center (6367)    |
| Daytona Middle School (6047)    | Lake Havasu Unified Dist (4368)  |
| Deer Valley Middle Scho (5142)  | Deer Valley Unified Dist (4246)  |
| Desert Arroyo Middle Sc (5135)  | Cave Creek Unified Distr (4244)  |

| Desert Canyon Middle Sc (5061)  | Scottsdale Unified Distr (4240)  |
|---------------------------------|----------------------------------|
| Desert Foothills Middle (5250)  | Washington Elementary Sc (4260)  |
| Desert Garden Elementar (5345)  | Glendale Elementary Dist (4271)  |
| Desert Harbor Elementar (5011)  | Peoria Unified School Di (4237)  |
| Desert Heights Charter (78950)  | Partnership with Parents (81099) |
| Desert Horizon Elementa (5418)  | Pendergast Elementary Di (4283)  |
| Desert Marigold School (79958)  | Valley of the Sun Waldor (79957) |
| Desert Mirage Elementar (5422)  | Pendergast Elementary Di (4283)  |
| Desert Mosaic School (79118)    | MultiDimensional Literac (79058) |
| Desert Mountain Middle (5159)   | Deer Valley Unified Dist (4246)  |
| Desert Palms Elementary (4995)  | Peoria Unified School Di (4237)  |
| Desert Pointe Academy (10799)   | General Health Corp. dba (6375)  |
| Desert Ridge Jr. High (79629)   | Gilbert Unified District (4239)  |
| Desert Sands Middle Sch (5406)  | Cartwright Elementary Di (4282)  |
| Desert Shadows Middle S (5099)  | Paradise Valley Unified (4241)   |
| Desert Shadows Middle S (5923)  | Apache Junction Unified (4443)   |
| Desert Shadows Middle S (5954)  | Nogales Unified District (4457)  |
| Desert Sky Middle Schoo (5150)  | Deer Valley Unified Dist (4246)  |
| Desert Sky Middle Schoo (79720) | Vail Unified District (4413)     |
| Desert Spirit (79815)           | Glendale Elementary Dist (4271)  |
| Desert Springs Academy (78805)  | Desert Springs Academy (10969)   |
| Desert Star (79670)             | Avondale Elementary Dist (4272)  |
| Desert Thunder (79792)          | Avondale Elementary Dist (4272)  |
| Desert Valley Elementar (5001)  | Peoria Unified School Di (4237)  |
| Destiny Community Schoo (5499)  | DCS Partner, Inc. dba De (4328)  |
| Destiny School (10807)          | Destiny School, Inc. (6258)      |
| Diamond Canyon Elementa (85851) | Deer Valley Unified Dist (4246)  |
| Direct Link I (5658)            | Tucson Unified District (4403)   |
| Discovery School (5344)         | Glendale Elementary Dist (4271)  |
| Dobson Academy, The - A (10729) | Ball Charter Schools (Do (79204) |
| Don Mensendick School (5337)    | Glendale Elementary Dist (4271)  |
| Doolen Middle School (5737)     | Tucson Unified District (4403)   |
| Dove Academy College Pr (85911) | Dove Learning, Inc. (80034)      |
| Downtown Arts Academy (6062)    | Global Education Foundat (6354)  |
| Dragonfleye Charter Sch (5478)  | Dragonfleye Science, Inc (4312)  |
| Duncan Elementary Schoo (4902)  | Duncan Unified District (4228)   |
| Durango Detention (6823)        | Maricopa County Regional (4234)  |
| Dysart Elementary Schoo (5128)  | Dysart Unified District (4243)   |
| E.A.G.L.E. Academy (10808)      | E.A.G.L.E. Academy, Inc. (5173)  |
| Eagleridge Enrichment P (4967)  | Mesa Unified District (4235)     |
| Eagles Aerie School (5522)      | Eagles Aerie Schools (4348)      |
| Ecotech Agricultural Ch (5553)  | Ecotech Academy of Scien (4364)  |
| Ed & Verma Pastor Eleme (79013) | Roosevelt Elementary Dis (4279)  |
| Edu-Prize (5479)                | Edu-Prize, Inc. (4313)           |

| EduPreneurship Student (10752) EduPreneurship, Inc. (4341) EduPreneurship Student (6337) EduPreneurship, Inc. (4341) Ehrenberg Elementary Sc (6198) Quartzsite Elementary Di (4511) El Mirage School (5129) Dysart Unified District (4243) Elfrida Elementary School (5970) Elfrida Elementary Distr (4185) Elgin Elementary School (5970) Sonoita Elementary Distr (4461) Eloy Intermediate Schoo (5941) Eloy Elementary District (4448) Eloy Junior High School (5942) Eloy Elementary District (4448) Emily Gray Junior High (5828) Enterprise Academy (5468) Enterprise Academy (4302) Esperero Canyon Middle (5837) Catalina Foothills Unifi (4410) Estrella Middle School (5411) Cartwright Elementary Distr (4266) Excalibur Charter Schoo (80000) Excalibur Charter School (79214) Excel Education Centers (81063)                         |
|--|
| Ehrenberg Elementary Sc (6198)  El Mirage School (5129)  Dysart Unified District (4243)  Elfrida Elementary Scho (4795)  Elfrida Elementary Distr (4185)  Elgin Elementary School (5970)  Sonoita Elementary Distr (4461)  Eloy Intermediate Schoo (5941)  Eloy Elementary District (4448)  Eloy Junior High School (5942)  Eloy Elementary District (4448)  Emily Gray Junior High (5828)  Tanque Verde Unified Dis (4408)  Enterprise Academy (5468)  Enterprise Academy (4302)  Esperero Canyon Middle (5837)  Estrella Middle School (5411)  Cartwright Elementary Distr (4266)  Excalibur Charter Schoo (80000)  Excalibur Charter School (79214)  Excel Education Centers (6134)  Excel Education Centers (81063)  |
| El Mirage School (5129)  Elfrida Elementary Scho (4795)  Elfrida Elementary Distr (4185)  Elgin Elementary School (5970)  Sonoita Elementary Distr (4461)  Eloy Intermediate Schoo (5941)  Eloy Elementary District (4448)  Eloy Junior High School (5942)  Eloy Elementary District (4448)  Emily Gray Junior High (5828)  Tanque Verde Unified Dis (4408)  Enterprise Academy (5468)  Enterprise Academy (4302)  Esperero Canyon Middle (5837)  Catalina Foothills Unifi (4410)  Estrella Middle School (5411)  Estrella Mountain Eleme (5295)  Liberty Elementary Distr (4266)  Excalibur Charter School (79214)  Excel Education Centers (6134)  Excel Education Centers (81063)   |
| Elfrida Elementary Scho (4795)  Elgin Elementary School (5970)  Sonoita Elementary Distr (4461)  Eloy Intermediate Schoo (5941)  Eloy Elementary District (4448)  Eloy Junior High School (5942)  Emily Gray Junior High (5828)  Enterprise Academy (5468)  Enterprise Academy (5468)  Esperero Canyon Middle (5837)  Estrella Middle School (5411)  Estrella Mountain Eleme (5295)  Excalibur Charter Schoo (80000)  Excalibur Charter School (79214)  Excel Education Centers (6134)  Elfrida Elementary Distr (4485)  Sonoita Elementary Distr (4448)  Eloy Elementary District (4448)  Eloy Elementary District (4448)  Eloy Elementary District (4448)  Enterprise Academy (4302)  Enterprise Academy (4302)  Extella Middle School (5411)  Cartwright Elementary Di (4282)  Excalibur Charter School (79214)  Excel Education Centers (6134) |
| Elgin Elementary School (5970)  Sonoita Elementary Distr (4461)  Eloy Intermediate Schoo (5941)  Eloy Elementary District (4448)  Eloy Junior High School (5942)  Emily Gray Junior High (5828)  Enterprise Academy (5468)  Enterprise Academy (5468)  Enterprise Academy (4302)  Esperero Canyon Middle (5837)  Catalina Foothills Unifi (4410)  Estrella Middle School (5411)  Cartwright Elementary Di (4282)  Estrella Mountain Eleme (5295)  Liberty Elementary Distr (4266)  Excalibur Charter Schoo (80000)  Excalibur Charter School (79214)  Excel Education Centers (6134)  Excel Education Centers (81063)  |
| Eloy Intermediate Schoo (5941) Eloy Elementary District (4448) Eloy Junior High School (5942) Emily Gray Junior High (5828) Enterprise Academy (5468) Enterprise Academy (5468) Esperero Canyon Middle (5837) Estrella Middle School (5411) Estrella Mountain Eleme (5295) Excalibur Charter Schoo (80000) Excalibur Charter School (79214) Excel Education Centers (6134) Eloy Elementary District (4448) Eloy Elementary District (4448) Eloy Elementary Dis (4408) Eloy Elementary Dis (4408) Enterprise Academy (4302) Catalina Foothills Unifi (4410) Extrella Mountain Eleme (5295) Excalibur Charter School (79214) Excel Education Centers (81063)   |
| Eloy Junior High School (5942)  Emily Gray Junior High (5828)  Enterprise Academy (5468)  Enterprise Academy (5468)  Esperero Canyon Middle (5837)  Estrella Middle School (5411)  Estrella Mountain Eleme (5295)  Excalibur Charter Schoo (80000)  Excalibur Charter School (79214)  Excel Education Centers (6134)  Eloy Elementary District (4448)  Enterprise Academy (4302)  Enterprise Academy (4302)  Catalina Foothills Unifi (4410)  Cartwright Elementary Di (4282)  Eiberty Elementary District (4266)  Excalibur Charter School (79214)  Excel Education Centers (81063)   |
| Emily Gray Junior High (5828)  Enterprise Academy (5468)  Esperero Canyon Middle (5837)  Estrella Middle School (5411)  Estrella Mountain Eleme (5295)  Excalibur Charter Schoo (80000)  Excal Education Centers (6134)  Tanque Verde Unified Dis (4408)  Enterprise Academy (4302)  Catalina Foothills Unifi (4410)  Cartwright Elementary Di (4282)  Liberty Elementary Distr (4266)  Excalibur Charter School (79214)  Excel Education Centers (81063)  |
| Enterprise Academy (5468)  Esperero Canyon Middle (5837)  Catalina Foothills Unifi (4410)  Estrella Middle School (5411)  Cartwright Elementary Di (4282)  Estrella Mountain Eleme (5295)  Liberty Elementary Distr (4266)  Excalibur Charter Schoo (80000)  Excalibur Charter School (79214)  Excel Education Centers (6134)  Excel Education Centers (81063)   |
| Esperero Canyon Middle (5837)  Estrella Middle School (5411)  Estrella Mountain Eleme (5295)  Excalibur Charter Schoo (80000)  Excalibur Charter School (79214)  Excel Education Centers (6134)  Catalina Foothills Unifi (4410)  Cartwright Elementary Di (4282)  Liberty Elementary Distr (4266)  Excalibur Charter School (79214)  Excel Education Centers (81063)  |
| Estrella Middle School (5411)  Estrella Mountain Eleme (5295)  Excalibur Charter Schoo (80000)  Excalibur Charter School (79214)  Excel Education Centers (6134)  Excel Education Centers (81063)  |
| Estrella Mountain Eleme (5295)  Excalibur Charter Schoo (80000)  Excalibur Charter School (79214)  Excel Education Centers (6134)  Excel Education Centers (81063)   |
| Excalibur Charter Schoo (80000) Excalibur Charter School (79214)  Excel Education Centers (6134) Excel Education Centers (81063)   |
| Excel Education Centers (6134) Excel Education Centers (81063)   |
|  |
| Excel Education Centers (6137) Excel Education Centers (81065)   |
| Excel Education Centers (6138) Excel Education Centers (81072)   |
| Excel Education Centers (78971) Excel Education Centers (81059)  |
| Excelencia School (79285)  Creighton Elementary Dis (4263)   |
| Explorer Middle School (5102) Paradise Valley Unified (4241)   |
| Faith North (79616)  Phoenix Elementary Distr (4256)   |
| Fees Middle School (5232)  Tempe School District (4258)  |
| Flagstaff Junior Academ (4851) Flagstaff Junior Academy (4207)   |
| Flagstaff Middle School (4816) Flagstaff Unified Distri (4192)   |
| Flor Del Sol (5416) Cartwright Elementary Di (4282)  |
| Florence K-8 (5895) Florence Unified School (4437)   |
| Flowing Wells Junior Hi (5790) Flowing Wells Unified Di (4405)   |
| Foothills Academy (5474) Foothills Academy (4309)  |
| Foothills Elementary Sc (4996) Peoria Unified School Di (4237)   |
| Fort Thomas High School (4893) Ft Thomas Unified Distri (4221)   |
| Fountain Hills Charter (5539) Fountain Hills Charter S (4356)  |
| Fountain Hills Middle S (5166) Fountain Hills Unified D (4247)   |
| Fourth Avenue Junior Hi (6160) Yuma Elementary District (4499)   |
| Fox Creek Jr High Schoo (6048)  Bullhead City Elementary (4378)  |
| Frank Borman Middle Sch (5407) Cartwright Elementary Di (4282)   |
| Franklin Arts Academy - (79165) Life School College Prep (5177)  |
| Franklin Phonetic Prima (6140) Franklin Phonetic Primar (4495)   |
| Fredonia Elementary Sch (4826) Fredonia-Moccasin Unifie (4195)   |
| Freedom Academy (80472) Pinnacle Education-FA, I (81005)   |
| Fremont Junior High Sch (4971) Mesa Unified District (4235)  |
| Friendly House Academia (6036) Friendly House, Inc. (4303)   |
| Frontier Elementary (6005) Peoria Unified School Di (4237)   |
| GPS Jr. High Learning C (85884) Gilbert Unified District (4239)  |
| Gan Yeladeem: The Looki (5492) Gan Yeladeem: The Lookin (4322)   |

| Ganado Intermediate Sch (4726)  | Ganado Unified School Di (4157)  |
|---------------------------------|----------------------------------|
| Ganado Middle School (4727)     | Ganado Unified School Di (4157)  |
| Garden Lakes Elementary (5421)  | Pendergast Elementary Di (4283)  |
| Gateway School (6023)           | Creighton Elementary Dis (4263)  |
| Gavilan Peak Elementary (80318) | Deer Valley Unified Dist (4246)  |
| George Smith (79489)            | Mesa Unified District (4235)     |
| Getz School (5233)              | Tempe School District (4258)     |
| Gila Bend Elementary (5018)     | Gila Bend Unified Distri (4238)  |
| Gila Preparatory Academ (80027) | Gila Educational Group d (79992) |
| Gila Vista Jr High Scho (6161)  | Yuma Elementary District (4499)  |
| Gilbert Junior High Sch (5020)  | Gilbert Unified District (4239)  |
| Gililland Middle School (5230)  | Tempe School District (4258)     |
| Glassford Hill Middle S (6092)  | Humboldt Unified Distric (4469)  |
| Glendale American Schoo (5339)  | Glendale Elementary Dist (4271)  |
| Glendale Landmark Middl (5332)  | Glendale Elementary Dist (4271)  |
| Granada East School (5387)      | Alhambra Elementary Dist (4280)  |
| Grand Canyon College Pr (5494)  | Global Renaissance Acade (4324)  |
| Grand Canyon Elementary (4824)  | Grand Canyon Unified Dis (4194)  |
| Granite Mountain Middle (8134)  | Prescott Unified Distric (4466)  |
| Great Expectations Acad (78808) | Great Expectations Acade (10974) |
| Greenfield Junior High (5022)   | Gilbert Unified District (4239)  |
| Greenway Middle School (5101)   | Paradise Valley Unified (4241)   |
| Gridley Middle School (5739)    | Tucson Unified District (4403)   |
| Griffith Elementary Sch (5321)  | Balsz Elementary Distric (4268)  |
| Guadalupe Regional Midd (85832) | Maricopa County Regional (4234)  |
| Harvest Preparatory Aca (79513) | Harvest Power Community (79501)  |
| Hearn Academy, The - A (10730)  | Ball Charter School (Hea (4294)  |
| Hendrix Junior High Sch (4976)  | Mesa Unified District (4235)     |
| Heritage Academy (5509)         | Heritage Academy, Inc. (4336)    |
| Heritage Middle School (6109)   | Chino Valley Unified Dis (4474)  |
| Heritage School (4992)          | Peoria Unified School Di (4237)  |
| Hermosa Montessori Char (5866)  | Hermosa Montessori Chart (4426)  |
| High Desert Middle Scho (85831) | Globe Unified District (4208)    |
| Highland Jr High School (6006)  | Gilbert Unified District (4239)  |
| Highland Lakes School (78921)   | Deer Valley Unified Dist (4246)  |
| Higley Elementary Schoo (5168)  | Higley Unified District (4248)   |
| Hillcrest Middle School (5155)  | Deer Valley Unified Dist (4246)  |
| Hillside Elementary Sch (6117)  | Hillside Elementary Dist (4482)  |
| HoHoKam Middle School (5915)    | Coolidge Unified Distric (4442)  |
| Hohokam Middle School (5740)    | Tucson Unified District (4403)   |
| Holbrook Junior High Sc (5609)  | Holbrook Unified Distric (4389)  |
| Homebound (5331)                | Glendale Elementary Dist (4271)  |
| Homebound (5998)                | Mesa Unified District (4235)     |
| Homebound (6028)                | Roosevelt Elementary Dis (4279)  |

| Homebound (79834)               | Cartwright Elementary Di (4282)  |
|---------------------------------|----------------------------------|
| Horizon Community Learn (78809) | Horizon Community Learni (79264) |
| Horizon School (5341)           | Glendale Elementary Dist (4271)  |
| Horizons Back-to-Basics (81023) | Back-to-Basics School (81022)    |
| Huachuca City School (4749)     | Tombstone Unified Distri (4168)  |
| Ida Flood Dodge Traditi (5735)  | Tucson Unified District (4403)   |
| Ignacio Conchos School (5377)   | Roosevelt Elementary Dis (4279)  |
| Ingleside Middle School (5062)  | Scottsdale Unified Distr (4240)  |
| Integrity Education Cen (10811) | Integrity Education Corp (5174)  |
| International Studies A (5485)  | International Studies Ac (4318)  |
| Intervention Learning P (79316) | Tempe School District (4258)     |
| Ira A Murphy School (4990)      | Peoria Unified School Di (4237)  |
| Isaac E Imes School (5333)      | Glendale Elementary Dist (4271)  |
| Isaac Middle School (5234)      | Isaac Elementary Distric (4259)  |
| J. O. Combs Middle Scho (5928)  | J O Combs Elementary Dis (4445)  |
| JWJ Academy - Avondale (78975)  | East Valley Youth and Fa (6380)  |
| JWJ Academy - Main (5557)       | East Valley Youth and Fa (6380)  |
| Jack L Kuban Elementary (5291)  | Murphy Elementary Distri (4265)  |
| James Madison Preparato (79113) | James Madison Preparator (79063) |
| Jeddito School (5638)           | Cedar Unified District (4395)    |
| Jefferson Academy of Ad (79974) | Founding Fathers Academi (79973) |
| John M Andersen Jr High (5123)  | Chandler Unified Distric (4242)  |
| John R Davis School (5378)      | Roosevelt Elementary Dis (4279)  |
| Joseph City Elementary (5605)   | Joseph City Unified Dist (4388)  |
| Joyce Drake Alternative (5753)  | Tucson Unified District (4403)   |
| Juvenile Detention Educ (78915) | Coconino County Regional (10386) |
| Kachina School (4991)           | Peoria Unified School Di (4237)  |
| Kayenta Middle School (5641)    | Kayenta Unified District (4396)  |
| Kenilworth Elementary S (5205)  | Phoenix Elementary Distr (4256)  |
| Keystone Montessori Cha (10884) | Keystone Montessori Char (10878) |
| Khalsa Montessori Eleme (5547)  | Khalsa Montessori Elemen (4360)  |
| Khalsa School (79431)           | Khalsa Family Services (79420)   |
| Kin Dah Lichii Olta' Ch (78841) | Peach Springs Unified Di (4369)  |
| Kingman Academy of Lear (6051)  | Kingman Academy Of Learn (4383)  |
| Kingman Academy of Lear (79373) | Kingman Academy Of Learn (4383)  |
| Kingman Junior High Sch (5575)  | Kingman Unified School D (79598) |
| Kingswood Elementary Sc (5132)  | Dysart Unified District (4243)   |
| Kino Junior High School (4970)  | Mesa Unified District (4235)     |
| Kiser Elementary School (5193)  | Paloma Elementary Distri (4255)  |
| Kyrene Akimel A-Al Midd (5298)  | Kyrene Elementary Distri (4267)  |
| Kyrene Altadena Middle (5297)   | Kyrene Elementary Distri (4267)  |
| Kyrene Aprende Middle S (5296)  | Kyrene Elementary Distri (4267)  |
| Kyrene Centennial Middl (5299)  | Kyrene Elementary Distri (4267)  |
| Kyrene Middle School (5301)     | Kyrene Elementary Distri (4267)  |

| Kyrene del Pueblo Middl (5300)  | Kyrene Elementary Distri (4267)  |
|---------------------------------|----------------------------------|
| La Cima Middle School (5804)    | Amphitheater Unified Dis (4406)  |
| La Paloma Academy (Lake (81187) | Arizona Community Develo (79947) |
| La Paloma Academy (79950)       | Arizona Community Develo (79947) |
| Lake Havasu Charter Sch (5598)  | Lake Havasu Charter Scho (4384)  |
| Larry C Kennedy School (5284)   | Creighton Elementary Dis (4263)  |
| Laugharn Elementary Sch (4904)  | Clifton Unified District (4229)  |
| Lawrence W Cross Middle (5806)  | Amphitheater Unified Dis (4406)  |
| Le Pera Elementary Scho (6196)  | Parker Unified School Di (4510)  |
| Leading Edge Academy (79968)    | LEAD Charter Schools (79967)     |
| Learning Crossroads Bas (78962) | Learning Crossroads Basi (79216) |
| Learning Foundation Per (81102) | CAFA, Inc., dba Classics (79971) |
| Learning Institute, The (10814) | Phoenix School of Academ (6379)  |
| Lee Kornegay Middle Sch (4868)  | Miami Unified District (4211)    |
| Legacy Elementary Schoo (79661) | Legacy Schools (79660)           |
| Leonor Hambly Middle Sc (4872)  | Hayden-Winkelman Unified (4212)  |
| Leupp Public School (4814)      | Flagstaff Unified Distri (4192)  |
| Liberty Academy (80005)         | Life School College Prep (5177)  |
| Liberty Elementary Scho (5294)  | Liberty Elementary Distr (4266)  |
| Liberty Traditional Cha (78811) | Liberty Traditional Char (10968) |
| Liberty Traditional Her (81077) | Heritage Elementary Scho (81076) |
| Liberty Traditional Sch (6096)  | Humboldt Unified Distric (4469)  |
| Little Red Schoolhouse (5967)   | Santa Cruz Elementary Di (4459)  |
| Little Singer Community (10816) | Little Singer Community (5178)   |
| Loma Linda Elementary S (5285)  | Creighton Elementary Dis (4263)  |
| Lowell School (4753)            | Bisbee Unified District (4169)   |
| Lowell School (5206)            | Phoenix Elementary Distr (4256)  |
| Luke School (5130)              | Dysart Unified District (4243)   |
| Madison #1 Elementary S (5324)  | Madison Elementary Distr (4270)  |
| Madison Meadows School (5329)   | Madison Elementary Distr (4270)  |
| Madison Park School (5328)      | Madison Elementary Distr (4270)  |
| Magee Middle School (5741)      | Tucson Unified District (4403)   |
| Magnet Traditional Scho (5201)  | Phoenix Elementary Distr (4256)  |
| Mansfeld Middle School (5742)   | Tucson Unified District (4403)   |
| Many Farms Elementary S (4734)  | Chinle Unified District (4158)   |
| Marana Middle School (5779)     | Marana Unified District (4404)   |
| Maricopa Middle School (5909)   | Maricopa Unified School (4441)   |
| Marley Park Elementary (84683)  | Dysart Unified District (4243)   |
| Marshall Ranch Elementa (5008)  | Peoria Unified School Di (4237)  |
| Mary Meredith K-12 Scho (6269)  | Tucson Unified District (4403)   |
| Masada Charter School (79511)   | Masada Charter School, I (79499) |
| Maxine O Bush Elementar (5379)  | Roosevelt Elementary Dis (4279)  |
| Maxwell Middle School (5743)    | Tucson Unified District (4403)   |
| Mayer Junior/Senior Hig (6106)  | Mayer Unified School Dis (4473)  |

| McCray Elementary (5914)        | Coolidge Unified Distric (4442)          |
|---------------------------------|--|
| McKellips Learning Cent (5999)  | Mesa Unified District (4235)             |
| Mckemy Middle School (5229)     | Tempe School District (4258)             |
| Mcnary Elementary Schoo (4745)  | Mcnary Elementary Distri (4163)          |
| Mcneal Elementary Schoo (4790)  | McNeal Elementary Distri (4181)          |
| Melvin E Sine School (5335)     | Glendale Elementary Dist (4271)          |
| Mesa Arts Academy (5470)        | Mesa Arts Academy (4305)                 |
| Mesa Detention (6822)           | Maricopa County Regional (4234)          |
| Mesa Distance Learning (78930)  | Mesa Unified District (4235)             |
| Mesa Junior High School (4968)  | Mesa Unified District (4235)             |
| Mesquite Elementary Sch (79009) | Vail Unified District (4413)             |
| Mesquite Jr High School (5021)  | Gilbert Unified District (4239)          |
| Mexicayotl Charter Scho (5972)  | Mexicayotl Academy, Inc. (4463)          |
| Miles-Exploratory Learn (5703)  | Tucson Unified District (4403)           |
| Milestones Charter Scho (78843) | Milestones Charter Schoo (79207)         |
| Mingus Mountain Academy (6129)  | Mingus Mountain Estate R (4490)          |
| Mingus Springs Charter (6133)   | Mingus Springs Charter S (4493)          |
| Mission Charter School (78846)  | Mission Charter School, (78845)          |
| Mobile Elementary Schoo (5191)  | Mobile Elementary Distri (4253)          |
| Mogollon Jr High School (5624)  | Heber-Overgaard Unified (4392)           |
| Mohave Accelerated Lear (79510) | Mohave Accelerated Learn (79498)         |
| Mohave Middle School (5064)     | Scottsdale Unified Distr (4240)          |
| Mohave Valley Junior Hi (5589)  | Mohave Valley Elementary (4379)          |
| Mohawk Valley School (6181)     | Mohawk Valley Elementary (4503)          |
| Montebello School (5389)        | Alhambra Elementary Dist (4280)          |
| Montessori Academy (80012)      | Montessori Academy, Inc. (80011)         |
| Montessori Charter Scho (4849)  | Montessori Charter Schoo (4205)          |
| Montessori Day Public S (5544)  | Montessori Day Public Sc (4359)          |
| Montessori De Santa Cru (79110) | Santa Cruz Valley Opport (79066)         |
| Montessori Education Ce (5552)  | Montessori Education Cen (4363)          |
| Montessori Education Ce (79707) | Montessori Education Cen (4363)          |
| Montezuma Middle School (80014) | Montezuma Public Charter (80987)         |
| Morenci Junior/Senior H (4906)  | Morenci Unified District (4230)          |
| Morningstar Academy (81199)     | Educational Administrati (81037)         |
| Morris K. Udall Escuela (78934) | Isaac Elementary Distric (4259)          |
| Morristown Elementary S (5189)  | Morristown Elementary Di (4251)          |
| Mount Elden Middle Scho (4817)  | Flagstaff Unified Distri (4192)          |
| Mountain English Spanis (79997) | Flagstaff Unified School (79996)         |
| Mountain Oak Charter Sc (78874) | Mountain Oak Charter Sch (78873)         |
| Mountain Shadows Educat (80091) | Apache Junction Unified (4443)           |
| Mountain Sky Middle Sch (5259)  | Washington Elementary Sc (4260)          |
| Mountain Trail Middle S (79729) | Paradise Valley Unified (4241)           |
| Mountain Vista School (5927)    | Oracle Elementary Distri (4444)          |
| Mountainaire Academy (79187)    | Mountainaire Academy, LL (81048)         |
| • • • •                         | ** |

| Mountainside Middle Sch (5063)  | Scottsdale Unified Distr (4240)  |
|---------------------------------|----------------------------------|
| Mt Tipton Elementary Sc (5580)  | Kingman Unified School D (79598) |
| Music Mountain Jr./Sr. (79287)  | Peach Springs Unified Di (4369)  |
| NFL YET College Prep Ac (5507)  | Espiritu Community Devel (4335)  |
| Naco Elementary School (4784)   | Naco Elementary District (4176)  |
| Nadaburg Elementary Sch (5190)  | Nadaburg Elementary Dist (4252)  |
| Naylor Middle School (5744)     | Tucson Unified District (4403)   |
| Nazlini Charter School (78849)  | Peach Springs Unified Di (4369)  |
| New School for the Arts (80986) | New School for the Arts (80985)  |
| New Visions Academy (10856)     | New Visions Academy, Inc (79234) |
| New West Schools (6359)         | New West Charter School, (6358)  |
| New World Educational C (78883) | New World Educational Ce (78882) |
| North Pointe Preparator (79456) | Pointe Educational Servi (79455) |
| Northland Preparatory A (4845)  | Northland Preparatory Ac (4204)  |
| Nosotros Academy (79899)        | Nosotros, Inc (79881)            |
| Oak Creek School (6125)         | Cottonwood-Oak Creek Ele (4487)  |
| Oakwood Elementary Scho (5000)  | Peoria Unified School Di (4237)  |
| Oasis Elementary School (5003)  | Peoria Unified School Di (4237)  |
| Old Pueblo Children's A (79514) | Old Pueblo Children's Ac (79502) |
| Old Vail Middle School (5850)   | Vail Unified District (4413)     |
| Ombudsman Learning Cent (10737) | Ombudsman Educational Se (4323)  |
| Ombudsman Learning Cent (5493)  | Ombudsman Educational Se (4323)  |
| Ombudsman Learning Cent (78814) | Ombudsman Educational Se (4323)  |
| Ombudsman Learning Cent (79174) | Ombudsman Educational Se (4323)  |
| Ombudsman Learning Cent (80026) | Ombudsman Educational Se (4323)  |
| Omega Alpha Academy Sch (79505) | Omega Alpha Academy (79503)      |
| Orange Grove Middle Sch (5834)  | Catalina Foothills Unifi (4410)  |
| Orangedale Elementary S (5322)  | Balsz Elementary Distric (4268)  |
| Osborn Middle School (5280)     | Osborn Elementary Distri (4262)  |
| Owens Elementary School (5578)  | Owens-Whitney Elementary (4373)  |
| Page Middle School (4831)       | Page Unified District (4196)     |
| Palo Christi Elementary (5574)  | Kingman Unified School D (79598) |
| Palo Verde Elementary S (5355)  | Palo Verde Elementary Di (4275)  |
| Palo Verde Middle Schoo (5263)  | Washington Elementary Sc (4260)  |
| Palominas Elementary Sc (4788)  | Palominas Elementary Dis (4180)  |
| Pantano Middle School (85864)   | Vail Unified District (4413)     |
| Papago School (5288)            | Creighton Elementary Dis (4263)  |
| Paradise Education Cent (10820) | Paragon Management, Inc. (5180)  |
| Paramount Academy (78977)       | Paramount Education Stud (79205) |
| Park View Middle School (78816) | Park View School, Inc. (10970)   |
| Parkridge Elementary (81144)    | Peoria Unified School Di (4237)  |
| Paseo Hills Elementary (6016)   | Deer Valley Unified Dist (4246)  |
| Paseo Verde Elementary (5010)   | Peoria Unified School Di (4237)  |
| Patagonia Middle School (5969)  | Patagonia Elementary Dis (4460)  |

| Patagonia Montessori Sc (79107) | Patagonia Community Mont (79069) |
|---------------------------------|----------------------------------|
| Pathfinder Academy (10753)      | Pathfinder Academy, LLC (81045)  |
| Pathways Learning Cente (10866) | Chandler Unified Distric (4242)  |
| Pathways Preparatory Ac (79167) | Pathways Charter Schools (78890) |
| Patriot Academy Mesa (85888)    | Patriot Academy, Inc. (81024)    |
| Patriot Academy (81025)         | Patriot Academy, Inc. (81024)    |
| Paul H Huber Jr High Sc (4771)  | Douglas Unified District (4174)  |
| Pearce Elementary Schoo (4796)  | Pearce Elementary Distri (4186)  |
| Pendergast Elementary S (5417)  | Pendergast Elementary Di (4283)  |
| Peoria Elementary Schoo (4989)  | Peoria Unified School Di (4237)  |
| Percy L Julian School (5364)    | Roosevelt Elementary Dis (4279)  |
| Phoenix Advantage Chart (5512)  | Phoenix Advantage Charte (4338)  |
| Phoenix Prep Academy (5202)     | Phoenix Elementary Distr (4256)  |
| Phoenix School Of Acade (6046)  | Phoenix School of Academ (6379)  |
| Phoenix Thomas J. Pappa (79708) | Maricopa County Regional (4234)  |
| Picacho School (5947)           | Picacho Elementary Distr (4452)  |
| Pima Junior High School (81056) | Pima Unified District (4220)     |
| Pimeria Alta (85849)            | Santa Cruz County Distri (85848) |
| Pinal County Special Ed (8009)  | Pinal County Special Edu (4436)  |
| Pine Forest School (4841)       | Pine Forest Education As (4201)  |
| Pine Strawberry Element (4876)  | Pine Strawberry Elementa (4214)  |
| Pinnacle Education Inc. (79622) | Pinnacle Education-DS, I (81007) |
| Pinon Middle School (5612)      | Pinon Unified District (4390)    |
| Pioneer School (4993)           | Peoria Unified School Di (4237)  |
| Pistor Middle School (5745)     | Tucson Unified District (4403)   |
| Pomerene Elementary Sch (4798)  | Pomerene Elementary Dist (4188)  |
| Porfirio H. Gonzales El (6240)  | Tolleson Elementary Dist (4264)  |
| Poston Junior High Scho (4973)  | Mesa Unified District (4235)     |
| Powell Junior High Scho (4972)  | Mesa Unified District (4235)     |
| Power Learning Center (4964)    | Mesa Unified District (4235)     |
| Power Ranch Elementary (80316)  | Higley Unified District (4248)   |
| Prescott High School (8135)     | Prescott Unified Distric (4466)  |
| Prescott Mile High Midd (8133)  | Prescott Unified Distric (4466)  |
| Prescott Valley School (80004)  | Success School (79453)           |
| Presidio High School (5865)     | Presidio School (4425)           |
| Progressive Junior High (79964) | Progressive Junior High (79963)  |
| Project New Start (4803)        | Flagstaff Unified Distri (4192)  |
| Prospect School (6233)          | Paradise Valley Unified (4241)   |
| Pueblo Del Sol Middle S (5243)  | Isaac Elementary Distric (4259)  |
| Quartzsite Elementary S (6199)  | Quartzsite Elementary Di (4511)  |
| Queen Creek Middle Scho (5140)  | Queen Creek Unified Dist (4245)  |
| R E Simpson School (5391)       | Alhambra Elementary Dist (4280)  |
| R Pete Woodard Jr High (6162)   | Yuma Elementary District (4499)  |
| Rainbow Valley Elementa (79652) | Liberty Elementary Distr (4266)  |

| Ray Borane Middle Schoo (4770)                              | Douglas Unified District (4174)                                  |
|---|--|
| Ray Elementary School (5898)                                | Ray Unified District (4438)                                      |
| Red Mesa Junior High Sc (4740)                              | Red Mesa Unified Distric (4159)                                  |
| Red Rock Elementary Sch (5938)                              | Red Rock Elementary Dist (4447)                                  |
| Redwood Elementary Acad (79263)                             | Redwood Academy, LLC (81043)                                     |
| Renaissance Academy - H (78988)                             | Renaissance Educational (4166)                                   |
| Renaissance Academy - J (5981)                              | Renaissance Educational (4166)                                   |
| Renaissance Academy - M (10740)                             | Renaissance Educational (4166)                                   |
| Renaissance Academy - S (4746)                              | Renaissance Educational (4166)                                   |
| Renaissance Magnet Midd (4818)                              | Flagstaff Unified Distri (4192)                                  |
| Rhodes Junior High Scho (4974)                              | Mesa Unified District (4235)                                     |
| Richard B Wilson Jr Sch (5807)                              | Amphitheater Unified Dis (4406)                                  |
| Richey Elementary Schoo (5710)                              | Tucson Unified District (4403)                                   |
| Rillito Center (5803)                                       | Amphitheater Unified Dis (4406)                                  |
| Rim Country Middle Scho (4856)                              | Payson Unified District (4209)                                   |
| Rio Vista Elementary (79800)                                | Pendergast Elementary Di (4283)                                  |
| Riverside Elementary Sc (5210)                              | Riverside Elementary Dis (4257)                                  |
| Roadrunner Middle Schoo (79783)                             | Paradise Valley Unified (4241)                                   |
| Roosevelt Elem (7205)                                       | Roosevelt Elementary Dis (4279)                                  |
| Rose Linda School (5370)                                    | Roosevelt Elementary Dis (4279)                                  |
| Roskruge Bilingual Magn (5755)                              | Tucson Unified District (4403)                                   |
| Round Rock Elementary S (4739)                              | Red Mesa Unified Distric (4159)                                  |
| Round Valley Middle Sch (4720)                              | Round Valley Unified Dis (4155)                                  |
| Royal Palm Middle Schoo (5266)                              | Washington Elementary Sc (4260)                                  |
| Ruth Fisher Elementary (5192)                               | Saddle Mountain Unified (4254)                                   |
| S H A R P (4965)  | Mesa Unified District (4235)                                     |
| S. Sturgeon Middle Scho (80981)                             | OMEGA SCHOOLS d.b.a. Ome (4295)                                  |
| SABIS International (5515)                                  | Phoenix Education Manage (4340)                                  |
| STAR Charter School (79090)                                 | Painted Desert Demonstra (79086)                                 |
| STAR Charter School (79090) STARS Prep Academy - Sc (85231) | Peach Springs Unified Di (4369)                                  |
| Sacaton Middle School (5944)                                | Sacaton Elementary Distr (4449)                                  |
| Safford Engineering/Tec (5746)                              | Tucson Unified District (4403)                                   |
| Safford Middle School (4883)                                | Safford Unified District (4218)                                  |
| Sahuarita Middle School (5842)                              | Sahuarita Unified Distrit (4411)                                 |
| Sahuari Ranch School (5002)                                 | Peoria Unified School Di (4237)                                  |
| Salome Elementary Schoo (6202)                              | Salome Consolidated Elem (4514)                                  |
|   | Salt River Pima-Maricopa (4320)                                  |
| Salt River High School (5489)                               |  |
| San Carlos High School (4864) San Carlos Junior High (4863) | San Carlos Unified Distr (4210)                                  |
|   | San Carlos Unified Distr (4210)                                  |
| San Luis Middle School (6185)                               | Gadsden Elementary Distr (4505)  Mammoth San Manual Unifi (4430) |
| San Manual Jr. High Sch (5903)                              | Mammoth-San Manuel Unifi (4439) San Simon Unified Dietri (4172)  |
| San Simon School (4760)                                     | San Simon Unified District (4172)                                |
| San Tan Elementary (79375)                                  | Higley Unified District (4248)                                   |
| San Tan Heights Element (80440)                             | Coolidge Unified Distric (4442)                                  |

| Sanders Middle School (4723)                                   | Sanders Unified District (4156)                                    |
|--|--|
| Santa Fe Elementary Sch (5009)                                 | Peoria Unified School Di (4237)                                    |
| Santa Maria Middle Scho (5353)                                 | Fowler Elementary Distri (4273)                                    |
| Santan K-8 (79634)   | Chandler Unified Distric (4242)                                    |
| Scottsdale Horizons Cha (5524)                                 | Scottsdale Horizons Char (4350)                                    |
| Secrist Middle School (5747)                                   | Tucson Unified District (4403)                                     |
| Sedona Charter School (6132)                                   | Sedona Charter School, I (4492)                                    |
| Seligman Elementary Sch (6104)                                 | Seligman Unified Distric (4472)                                    |
| Sentinel Elementary Sch (5188)                                 | Sentinel Elementary Dist (4250)                                    |
| Sequoia Charter School (10849)                                 | Sequoia Charter School, (6446)                                     |
| Sequoia Choice School A (5500)                                 | Sequoia Choice Schools, (4329)                                     |
| Sequoia Family Learning (81107)                                | Sequoia Ranch School, LL (81052)                                   |
| Sequoia Ranch (80480)  | Sequoia Ranch School, LL (81052)                                   |
| Sequoia School for the (79219)                                 | Sequoia School for the D (81050)                                   |
| Sequoia Village School (10848)                                 | Sequoia Village School, (79211)                                    |
| Sevilla West School (79203)                                    | Alhambra Elementary Dist (4280)                                    |
| Shea Middle School (5104)                                      | Paradise Valley Unified (4241)                                     |
| Sheely Farms Elementary (79402)                                | Tolleson Elementary Dist (4264)                                    |
| Shelby School, The (79132)                                     | Shelby School The (79131)  |
| Shepherd Junior High Sc (4977)                                 | Mesa Unified District (4235)                                       |
| Shonto Preparatory Scho (10850)                                | Shonto Governing Board o (78970)                                   |
| Show Low Junior High Sc (5631)                                 | Show Low Unified Distric (4393)                                    |
| Sierra Middle School (5823)                                    | Sunnyside Unified Distri (4407)                                    |
| Sierra Oaks School (79902)                                     | Sierra Oaks School, Inc (79887)                                    |
| Sierra Verde Elementary (79574)                                | Deer Valley Unified Dist (4246)                                    |
| Sierra Vista Academy (79644)                                   | Scottsdale Unified Distr (4240)                                    |
| Sierra Vista Academy (75044) Sierra Vista Elementary (5366)    | Roosevelt Elementary Dis (4279)                                    |
| Sierra Vista Middle Sch (4781)                                 | Sierra Vista Unified Dis (4277)                                    |
| Silvestre S Herrera Sch (5204)                                 | Phoenix Elementary Distr (4256)                                    |
| Sky View Elementary Sch (5005)                                 | Peoria Unified School Di (4237)                                    |
| Skyline Junior High Sch (85806)                                | Skyline Technical High S (79084)                                   |
| Skyview School (6141)  | Skyview School, Inc. (4496)  |
| Snowflake Junior High S (5616)                                 | Snowflake Unified Distri (4391)                                    |
| Solomon Elementary Scho (4894)                                 | Solomon Elementary Distr (4222)                                    |
| Solon Senior Academy Ch (79553)                                | Advanced Education Servi (79550)                                   |
| • • • •  | Somerton Elementary Dist (4500)                                    |
| Somerton Middle School (6164)                                  | • • • •  |
| Sonoran Science Academy (79127)                                | Daisy Education Corporat (79049)  Daisy Education Corporat (79049) |
| Sonoran Science Academy (80974) Sonoran Sky Elementary (79642) |  |
| •                        | Pendergast Elementary Di (4283)                                    |
| Sonoran Trails Middle S (78911)                                | Cave Creek Unified District (4244)                                 |
| South Valley Jr. High (85847)                                  | Gilbert Unified District (4239)  Southgate Academy, Inc. (70085)   |
| Southgate Academy (79091)                                      | Southgate Academy, Inc. (79085)                                    |
| Southside Community Sch (79432)                                | Aprender Tucson (79426)  |
| Southwest Alternative M (5754)                                 | Tucson Unified District (4403)                                     |

| Southwest Elementary Sc (5380)  | Roosevelt Elementary Dis (4279)  |
|---------------------------------|----------------------------------|
| Southwest Jr. High Scho (81105) | Gadsden Elementary Distr (4505)  |
| Spectrum Regional Acade (80962) | Maricopa County Regional (4234)  |
| Squaw Peak Elementary S (5289)  | Creighton Elementary Dis (4263)  |
| St David Elementary Sch (4761)  | St David Unified Distric (4173)  |
| St Johns Middle School (4710)   | St Johns Unified Distric (4153)  |
| St Lukes Hospital (10453)       | Maricopa County Regional (4234)  |
| Stanfield Elementary Sc (5946)  | Stanfield Elementary Dis (4451)  |
| Stapley Junior High Sch (4979)  | Mesa Unified District (4235)     |
| StarShine Academy (80475)       | StarShine Academy (85807)        |
| Stepping Stones Academy (78818) | Stepping Stones Academy (10966)  |
| Stetson Hills Elementar (79573) | Deer Valley Unified Dist (4246)  |
| Sun Valley Middle Schoo (79178) | Sun Valley Public Charte (78965) |
| Sun Valley School (5004)        | Peoria Unified School Di (4237)  |
| Sundance Elementary Sch (4998)  | Peoria Unified School Di (4237)  |
| Sunland Elementary Scho (5365)  | Roosevelt Elementary Dis (4279)  |
| Sunnyside Charter and M (79913) | Sunnyside Charter and Mo (79912) |
| Sunrise Middle School (5103)    | Paradise Valley Unified (4241)   |
| Sunset Ridge Elementary (81017) | Deer Valley Unified Dist (4246)  |
| Sunset Ridge (80418)            | Pendergast Elementary Di (4283)  |
| Supai Middle School (5060)      | Scottsdale Unified Distr (4240)  |
| Superior Junior High Sc (5906)  | Superior Unified School (4440)   |
| Surprise Elementary Sch (5131)  | Dysart Unified District (4243)   |
| Sweetwater School (5270)        | Washington Elementary Sc (4260)  |
| T G Barr School (5372)          | Roosevelt Elementary Dis (4279)  |
| TAG Elementary (10818)          | Talented and Gifted Char (5179)  |
| TAPP (6841)                     | Mesa Unified District (4235)     |
| Taylor Junior High Scho (4975)  | Mesa Unified District (4235)     |
| Teenage Parent Program (6272)   | Tucson Unified District (4403)   |
| Telesis Preparatory (80980)     | Telesis Center for Learn (79218) |
| Tempe Preparatory Acade (5549)  | Tempe Preparatory Academ (4361)  |
| Terra Nova Academy (79125)      | Terra Nova Academy (79051)       |
| Terra Nova Academy (81125)      | Terra Nova Academy (79051)       |
| Terramar Elementary (81016)     | Deer Valley Unified Dist (4246)  |
| Tertulia Pre-College Co (5533)  | Tertulia: A Learning Com (4353)  |
| Thatcher Middle School (4888)   | Thatcher Unified Distric (4219)  |
| The Berean Schools (81028)      | Cochise Community Develo (81027) |
| Thompson Ranch Elementa (84684) | Dysart Unified District (4243)   |
| Thunder Mountain Middle (5924)  | Apache Junction Unified (4443)   |
| Thunderbolt Middle Scho (5560)  | Lake Havasu Unified Dist (4368)  |
| Tolani Lake Elementary (10854)  | Tolchii' Kooh, Inc. (10788)      |
| Toltec Middle School (5945)     | Toltec Elementary Distri (4450)  |
| Tonto Basin Elementary (4877)   | Tonto Basin Elementary D (4215)  |
| Topock Elementary Schoo (5581)  | Topock Elementary Distri (4376)  |
|                                 |                                  |

| Tortolita Middle School (5780)                                    | Marana Unified District (4404)   |
|---|----------------------------------|
| Townsend Middle School (5748)                                     | Tucson Unified District (4403)   |
| Transformational Learni (79433)                                   | TLC Charter Schools, Inc (79428) |
| Triumphant Learning Cen (4897)                                    | Triumphant Learning Cent (4225)  |
| Tsaile Elementary Schoo (4735)                                    | Chinle Unified District (4158)   |
| Tse Ho Tso Middle Schoo (4716)                                    | Window Rock Unified Dist (4154)  |
| Tuba City Alternative S (78916)                                   | Tuba City Unified Distri (4197)  |
| Tuba City Junior High S (4837)                                    | Tuba City Unified Distri (4197)  |
| Tucson Country Day Scho (79103)                                   | Tucson Country Day Schoo (79073) |
| Tucson International Ac (79980)                                   | Tucson International Aca (79979) |
| Tucson International Ac (84297)                                   | Tucson International Aca (79979) |
| Tucson Urban League Aca (5889)                                    | Tucson Urban League, Inc (4434)  |
| Underdown Junior High S (5361)                                    | Littleton Elementary Dis (4278)  |
| Union Elementary School (5359)                                    | Union Elementary Distric (4277)  |
| Utterback Middle School (5749)                                    | Tucson Unified District (4403)   |
| V H Lassen Elementary S (5373)                                    | Roosevelt Elementary Dis (4279)  |
| Vah-Ki Middle School (5953)                                       | Casa Blanca Middle Schoo (4456)  |
| Valencia Middle School (5751)                                     | Tucson Unified District (4403)   |
| Valentine Elementary Sc (5591)                                    | Valentine Elementary Dis (4380)  |
| Valley Academy (5471)   | Valley Academy, Inc. (4306)      |
| Valley View Elementary (78914)                                    | Palominas Elementary Dis (4180)  |
| Valley View School (5367)   | Roosevelt Elementary Dis (4279)  |
| Vechij Himdag Mashchama (5952)                                    | Vechij Himdag Alternativ (4455)  |
| Vectnj Tillidag Masichania (3932)  Ventana Academic School (5467) | Ventana Academic Charter (4301)  |
| Veritas Preparatory Aca (80994)                                   | Veritas Preparatory Acad (80992) |
| Vernas Freparatory Aca (60994)  Vernan Elementary Schoo (4744)    | Vernon Elementary Distri (4162)  |
| Verrado Middle School (85844)                                     | Litchfield Elementary Di (4281)  |
| Victory High School - C (78822)                                   | Victory High School, Inc (4358)  |
| Victory Fight School - C (78822)  Villa De Paz Elementary (5420)  | Pendergast Elementary Di (4283)  |
| • • •   | Villa Montessori Charter (4339)  |
| Villa Montessori - Phoe (5513)                                    |                                  |
| Visions Unlimited Acade (79672)                                   | Visions Unlimited Academ (79671) |
| Vista Del Sur Middle Sc (5358)                                    | Laveen Elementary Distri (4276)  |
| Vista Verde Middle Scho (5100)                                    | Paradise Valley Unified (4241)   |
| Vulture Peak School (4986)  | Wickenburg Unified Distr (4236)  |
| Wade Carpenter Middle S (5956)                                    | Nogales Unified District (4457)  |
| Wakefield Middle School (5752)                                    | Tucson Unified District (4403)   |
| Walker Butte K-8 (79415)  | Florence Unified School (4437)   |
| Waltar I Mayor Sahaal (4750)                                      | Parker Unified School Di (4510)  |
| Walter J Meyer School (4750)                                      | Tombstone Unified Distri (4168)  |
| Wellton Elementary Scho (6182)                                    | Wellton Elementary Distr (4504)  |
| Wenden Elementary Schoo (6200)                                    | Wenden Elementary Distri (4512)  |
| West Gilbert Charter Mi (79991)                                   | West Gilbert Charter Mid (79990) |
| West Point Elementary (79632)                                     | Dysart Unified District (4243)   |
| West Sedona Elementary (6083)                                     | Sedona-Oak Creek Joint U (4467)  |

# To find the ELEMENTARY dropout rate for a school named $\_\_\_$ ,

# look under the district/charter holder named $\_\_\_$ .

| Westar Elementary Schoo (79846) | Liberty Elementary Distr (4266)  |
|---------------------------------|----------------------------------|
| Western Sky Middle Scho (5395)  | Litchfield Elementary Di (4281)  |
| Western Valley Middle S (80916) | Fowler Elementary Distri (4273)  |
| Westland School (10801)         | Cholla Academy (5186)            |
| Westwind Intermediate S (5419)  | Pendergast Elementary Di (4283)  |
| Westwind Middle School (79484)  | Westwind Middle School A (79483) |
| White Tanks Learning Ce (79220) | Litchfield Elementary Di (4281)  |
| Wide Ruins Junior High (78871)  | Wide Ruins Community Sch (78870) |
| Wigwam Creek Middle Sch (79221) | Litchfield Elementary Di (4281)  |
| Wildflower School (78924)       | Avondale Elementary Dist (4272)  |
| Willcox Middle School (4756)    | Willcox Unified District (4170)  |
| William R Sullivan Elem (5292)  | Murphy Elementary Distri (4265)  |
| William T Machan Elemen (5286)  | Creighton Elementary Dis (4263)  |
| Williams Elementary/Mid (4822)  | Williams Unified Distric (4193)  |
| Willis Junior High Scho (5110)  | Chandler Unified Distric (4242)  |
| Willow Creek Charter Sc (78815) | Painted Pony Ranch Chart (10967) |
| Wilson Elementary Schoo (5276)  | Wilson Elementary Distri (4261)  |
| Winslow Junior High Sch (5603)  | Winslow Unified District (4387)  |
| YCFA Achieve Academy (79956)    | YCFA Achieve Academy dba (79955) |
| Yarnell Elementary Scho (6121)  | Yarnell Elementary Distr (4485)  |
| Young Elementary School (4874)  | Young Elementary Distric (4213)  |
| Young Scholars Academy (5599)   | Young Scholars Academy C (4385)  |
| Youngtown Public Charte (79488) | New Joy Charter School (79487)   |
| Yucca Elementary School (5582)  | Yucca Elementary Distric (4377)  |
| Zuni Hills Elementary S (79645) | Peoria Unified School Di (4237)  |

### APPENDIX D: DROPOUT AND STATUS UNKNOWN RATE FORMULAE

# **Drop Out Rate Formula (School Level):**9

W2+W3+W4+W5+W11+W12 - R2 - R3 - R4 - R5 - R11 - R12+S2+S3+S4+S5+S11+S12 E1+E2+E3+E4+E5+E6+E7+E8+E9+E10+E11+E12+E13+E14+E15+E16+S1+S2+S3+S4+S5+S9+S10+S11+S12+S99

# **Drop Out Rate Formula (District Level):** 10

W2+W3+W4+W5+W11+W12 - R2 - R3 - R4 - R5 - R11 - R12+S2+S3+S4+S5+S11+S12

 $E1+E2+E3+E4+E6+E7+E8+E10+E11+E12+E13+E14+E15+E16+S1+S2+S3+S4+S5+S9+S10+S11+S12+S99^{\circ}$ 

# **Drop Out Rate Formula (County and State Level):**9

W2+W3+W4+W5+W11+W12 - R2 - R3 - R4 - R5 - R11 - R12+S2+S3+S4+S5+S11+S12

E1+E2+E3+E6+E7+E8+E11+E12+E13+E14+E15+S1+S2+S3+S4+S5+S9+S10+S11+S12+S99

## **Status Unknown Rate Formulae:**

In order to calculate the status unknown rate, the numerator is replaced with codes associated with status unknown students: W4, R4 and S4. The denominators remain the same as those shown above for the associated levels of analysis. For example, the district level status unknown rate formula excludes codes E5 and E9 and is calculated according to the following:

W4 - R4 + S4

E1+E2+E3+E4+E6+E7+E8+E10+E11+E12+E13+E14+E15+E16+S1+S2+S3+S4+S5+S9+S10+S11+S12+S99

<sup>&</sup>lt;sup>9</sup> In all formulae, the denominator represents an unduplicated enrollment count. Thus, certain codes are excluded from differing levels of analysis

<sup>&</sup>lt;sup>10</sup> E5 and E9 are excluded from district level analyses to prevent redundancy

<sup>&</sup>lt;sup>11</sup> E4, E5, E9, E10 and E16 are excluded from county and state rates to prevent redundancy

#### APEENDIX E: YEAR END ENROLLMENT CODE DESCRIPTIONS

### ORIGINAL ENTRY CODES

E1 Student entering Arizona public school for the first time this school year; last school attended was this school. E2 Student entering Arizona public school for the first time this school year, last school attended was another school within this district. Student entering Arizona public school for the first time this school year; last school attended was outside this E3 district, but within the state of Arizona. (includes other options such as not enrolled in any school the prior year or enrolled in a private school the prior year) E4 Student entering this school who was previously enrolled this school year in another Arizona public school outside the district. E5 Student entering this school who was previously enrolled this school year in another Arizona public school within the district. E6 Student entering Arizona public school for the first time this school year; last school attended was outside the state of Arizona. E7 Student entering Arizona public school for the first time this school year, who was coded by previous school as a dropout (W5); last school attended was another school within this district. E8 Student entering Arizona public school for the first time this school year, who was coded by previous school as a dropout (W5); last school attended was outside this district. E9 Student entering this school who was previously coded this school year in another Arizona public school as a dropout (W5); last school attended was within this district. E10 Student entering this school who was previously coded this school year in another Arizona public school as a dropout (W5); last school attended was outside this district. E11 Student entering public school for the first time this school year; student was home taught the prior year. E12 Student entering this school for the first time this school year who has NOT received a passing score on the AIMS test; last school attended was this school (applies to fifth or sixth year students ONLY, see State Board of Education rules to determine Class Cohort). E13 Student entering this school for the first time this school year who has NOT received a passing score on the AIMS test; last school attended was in another school within your district (applies to fifth or sixth year students ONLY, see State Board of Education rules to determine Class Cohort).<sup>+</sup> E14 Student entering this school for the first time this school year who has NOT received a passing score on the AIMS test; last school attended was in another school outside your district (applies to fifth or sixth year students ONLY, see State Board of Education rules to determine Class Cohort). E15 Student entering Arizona public school for the first time this school year; last school attended was a detention facility. E16 Student entering this school who previously attended this school year a detention facility.

<sup>&</sup>lt;sup>+</sup> All changes related to the AIMS test will be collected beginning with the Graduating Cohort Class of 2006.

Arizona Department of Education Annual Dropout Rate Study: 2004-2005

- ET Student transferred from another grade within the same school.
- ER Student transferred from another register within the same grade and school.

### WITHDRAWAL CODES

#### Withdrawal Codes: Transfers

- W1 TRANSFER: Withdrawn to continue studies in another school.
- W9 TRANSFER: *Home Taught*. Student withdrawn from public school system to be home taught.
- W10 TRANSFER: *Detention*. Withdrawn because student was transferred to a state detention or correctional facility.

### Withdrawal Codes: Dropouts

- W2 ILLNESS. Withdrawn due to chronic illness (withdrawal may not be required; refer to district's chronic illness policy).
- W3 EXPELLED. Withdrawn due to expulsion or long term suspension.
- W4 ABSENCE/STATUS UNKNOWN. Withdrawn for 10 consecutive days of unexcused absence, status or location is unknown to the school or school district.
- W5 DROPOUT. School received verification that student has withdrawn from school; student does not intend to complete requirements for a high school diploma.
- W11 GED. Student withdrew from school expressly for the purpose of obtaining a GED. Students of high school age must withdraw to take the GED test. Verbal notification at the time of withdraw is sufficient to apply the W11 code.
- W12 VOCATIONAL SCHOOL. Student withdrew to continue studies at a technical or vocational school; this includes ALL schools or education programs that DO NOT meet Arizona requirements for obtaining a high school diploma. Verbal notification from a responsible adult is sufficient to apply the W12 code.

### Withdrawal Codes: Mid-Year Graduate/Completer

- W6 AGE. student not of school age (under 6 or over 21 years of age).
- W7 GRADUATE. Student has completed course of study requirements for high school and received a passing score on the AIMS test (applies to mid-year graduates). Graduates are issued a high school diploma by the school district.<sup>+</sup>
- W8 DECEASED.
- W13 COMPLETED (AIMS). Student has completed course of study requirements for high school or Individual Education Plan but DID NOT receive a passing score on the AIMS test (applies to mid-year completers). Completers have concluded their high school education and are not expected to re-enroll.\*\*

<sup>&</sup>lt;sup>+</sup> All changes related to the AIMS test will be collected beginning with the Graduating Cohort Class of 2006.

- WT TRANSFERRED. Student transferred to another grade within the school.
- WR TRANSFERRED. Student transferred to another register within the same grade and school.

### **RE-ENTRY CODES**

Re-entry (R) codes are used to re-enroll students who were enrolled in the same school and grade earlier in the school year. They correspond exactly to the withdrawal codes W1 through W6 and W9 through W12. For example, a student who was withdrawn as a dropout (W5) should be coded as an R5 when returning to school before the end of the year. **Re-entry codes should never be used for incoming transfer students** (as they used to be); they are used **only** for students who withdrew from and later returned to the **same school and grade**.

- R1 Student re-entering after withdrawing from this school as a W1.
- R2 Student re-entering after withdrawing from this school as a W2.
- R3 Student re-entering after withdrawing from this school as a W3.
- R4 Student re-entering after withdrawing from this school as a W4.
- R5 Student re-entering after withdrawing from this school as a W5.
- R6 Student re-entering after withdrawing from this school as a W6.
- R9 Student re-entering after withdrawing from this school as a W9.
- R10 Student re-entering after withdrawing from this school as a W10.
- R11 Student re-entering after withdrawing from this school as a W11.
- R12 Student re-entering after withdrawing from this school as a W12.

#### **SUMMER ACTIVITY CODES**

- S1 Summer TRANSFER. Student transferred to another school OUTSIDE the district.
- S99 Summer TRANSFER. Student transferred to another school WITHIN the district.
- S2 Summer ILLNESS. Student will not be returning to school due to illness. (same criteria as W2)
- S3 Summer EXPELLED. Student will not be returning to school due to expulsion. (same criteria as W3)
- Summer STATUS UNKNOWN. Students who are enrolled at the end of the prior school year but fail to show at any time during the next school year and whose status or location is unknown to the school or school district.
- S5 Summer DROPOUT. (same criteria as W5)
- S6 Summer AGE. (same criteria as W6)
- S7 Summer GRADUATE. Student met course of study requirements and received a passing score on the AIMS test. (same criteria as W7)<sup>+</sup>
- S8 Summer DECEASED. (same criteria as W8)
- S9 Summer TRANSFER: Home Taught. (same criteria as W9)
- Summer TRANSFER: Detention. Withdrawn because student was transferred to a state detention or correctional facility. (same criteria as W10)

<sup>\*</sup> Currently, there is NOT an official policy on completers or attendees. The definitions in this document will be revised to reflect State Board of Education policies, once established.

Arizona Department of Education Annual Dropout Rate Study: 2004-2005

- S11 Summer GED. Student withdrew to receive a GED certificate. (same criteria as W11)
- S12 Summer TRANSFER: Vocational School. (same criteria as W12)
- Summer COMPLETER. Student met course study requirements but DID NOT receive a passing score on the AIMS test. (same criteria as W13)<sup>+\*</sup>

<sup>&</sup>lt;sup>+</sup> All changes related to the AIMS test will be collected beginning with the Graduating Cohort Class of 2006.

<sup>\*</sup> Currently, there is NOT an official policy on completers or attendees. The definitions in this document will be revised to reflect State Board of Education policies, once established.