
A message from Superintendent Tom Horne



Arizona Department of Education

Dear Parents:

The Arizona Department of Education is pleased to provide you with this state report card as part of our compliance with the federal No Child Left Behind Act.



I am committed to achieving the best possible academic education for your child. This includes an emphasis on accountability, discipline and character initiatives, help for schools in delivering rigorous academics, and a contentrich curriculum.

For some ideas on how you can help your child achieve, please see the back page.

Sincerely,

Tom Horne

2003-2004 State Report Card



Arizona Department of Education Tom Horne, Superintendent of Public Instruction

Research and Evaluation 602-542-5151 www.ade.az.gov ReportCards@ade.az.gov

The distribution of this report is mandated by the No Child Left Behind Act. The contents of this publication were developed with funds allocated by the U.S. Department of Education under Title I, Part A of the No Child Left Behind Act.

Federal Accountability (AIMS)

All Students

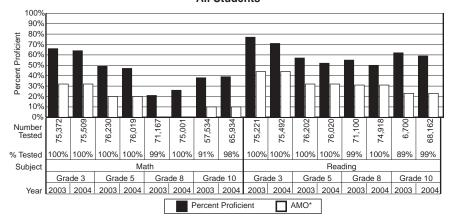


Figure 1: This graph shows the percentage of all students who passed AIMS in Arizona by subject and grade for 2003 and 2004. Also shown are the number and percentage of students tested.

*AMO = Annual Measurable Objectives: federally mandated goal for percentage of students who must pass AIMS.

African American

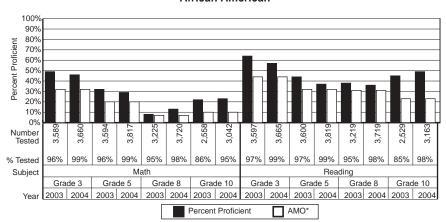


Figure 2: This graph shows the percentage of African American students who passed AIMS in Arizona by subject and grade for 2003 and 2004. Also shown are the number and percentage of students tested.

^{*}AMO = Annual Measurable Objectives: federally mandated goal for percentage of students who must pass AIMS.

American Indian/Alaskan Native

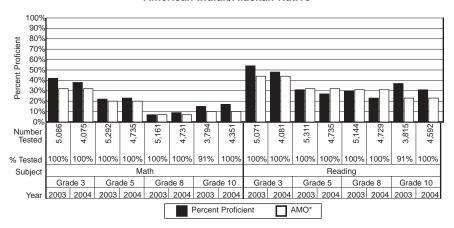


Figure 3: This graph shows the percentage of American Indian/Alaskan Native students who passed AIMS in Arizona by subject and grade for 2003 and 2004. Also shown are the number and percentage of students tested.

*AMO = Annual Measurable Objectives: federally mandated goal for percentage of students who must pass AIMS.

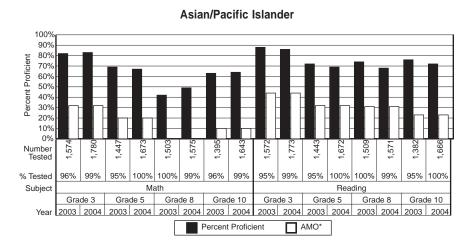


Figure 4: This graph shows the percentage of Asian/Pacific Islander students who passed AIMS in Arizona by subject and grade for 2003 and 2004. Also shown are the number and percentage of students tested.

^{*}AMO = Annual Measurable Objectives: federally mandated goal for percentage of students who must pass AIMS.

Hispanic

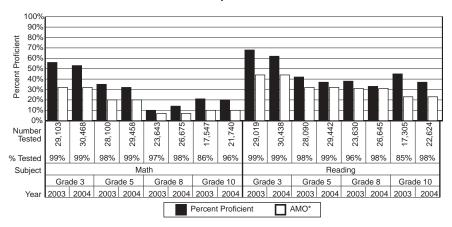


Figure 5: This graph shows the percentage of Hispanic students who passed AIMS in Arizona by subject and grade for 2003 and 2004. Also shown are the number and percentage of students tested.

*AMO = Annual Measurable Objectives: federally mandated goal for percentage of students who must pass AIMS.

White (Non minority)

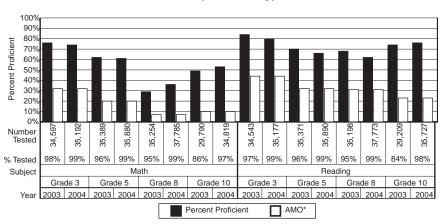


Figure 6: This graph shows the percentage of White students who passed AIMS in Arizona by subject and grade for 2003 and 2004. Also shown are the number and percentage of students tested.

^{*}AMO = Annual Measurable Objectives: federally mandated goal for percentage of students who must pass AIMS.

Male

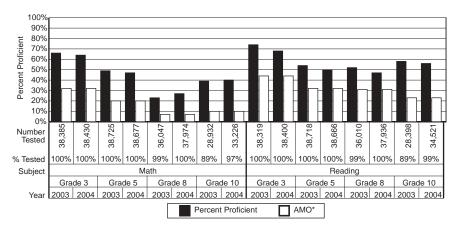


Figure 7: This graph shows the percentage of all Males who passed AIMS in Arizona by subject and grade for 2003 and 2004. Also shown are the number and percentage of students tested.

*AMO = Annual Measurable Objectives: federally mandated goal for percentage of students who must pass AIMS.

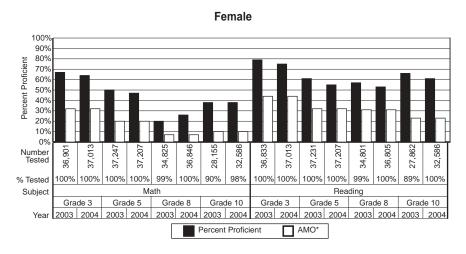


Figure 8: This graph shows the percentage of Females who passed AIMS in Arizona by subject and grade for 2003 and 2004. Also shown are the number and percentage of students tested.

^{*}AMO = Annual Measurable Objectives: federally mandated goal for percentage of students who must pass AIMS.

Economically Disadvantaged

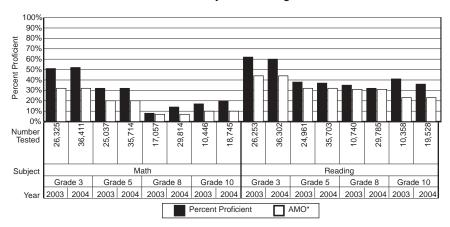


Figure 9: This graph shows the percentage of Economically Disadvantaged students who passed AIMS in Arizona by subject and grade for 2003 and 2004. Also shown are the number of students tested.

*AMO = Annual Measurable Objectives: federally mandated goal for percentage of students who must pass AIMS.

Non-Economically Disadvantaged

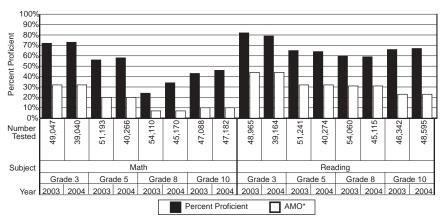


Figure 10: This graph shows the percentage of Non-Economically Disadvantaged students who passed AIMS in Arizona by subject and grade for 2003 and 2004. Also shown are the number of students tested.

^{*}AMO = Annual Measurable Objectives: federally mandated goal for percentage of students who must pass AIMS.

Students with Disabilities

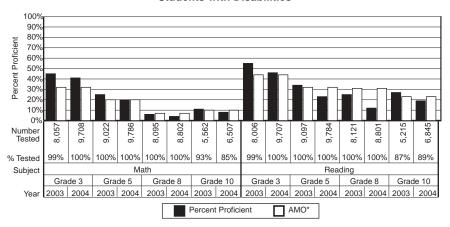


Figure 11: This graph shows the percentage of Students with Disabilities who passed AIMS in Arizona by subject and grade for 2003 and 2004. Also shown are the number and percentage of students tested.

*AMO = Annual Measurable Objectives: federally mandated goal for percentage of students who must pass AIMS.

Students without Disabilities

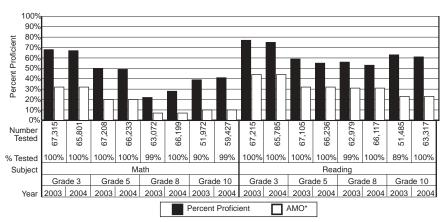


Figure 12: This graph shows the percentage of Students without Disabilities who passed AIMS in Arizona by subject and grade for 2003 and 2004. Also shown are the number and percentage of students tested.

^{*}AMO = Annual Measurable Objectives: federally mandated goal for percentage of students who must pass AIMS.

Limited English Proficient

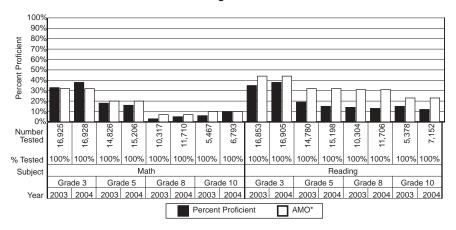


Figure 13: This graph shows the percentage of all Limited English Proficient students who passed AIMS in Arizona by subject and grade for 2003 and 2004. Also shown are the number and percentage of students tested.

*AMO = Annual Measurable Objectives: federally mandated goal for percentage of students who must pass AIMS.

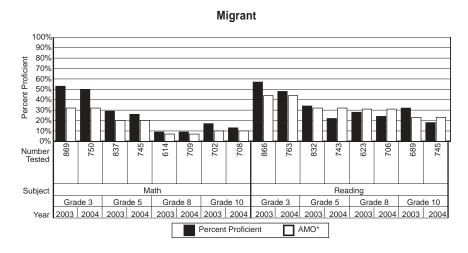


Figure 14: This graph shows the percentage of all Migrant students who passed AIMS in Arizona by subject and grade for 2003 and 2004. Also shown are the number of students tested.

^{*}AMO = Annual Measurable Objectives: federally mandated goal for percentage of students who must pass AIMS.

NCLB Federal Accountability School Improvement Status

| Improvement Status | 2003 | 2004 |
|---------------------------|------|------|
| Year 1 | 98 | 73 |
| Year 2 | 100 | 56 |
| Corrective Action | 20 | 45 |
| Restructuring Planning | 0 | 12 |
| Out of School Improvement | 0 | 109 |
| Total Identified | 218 | 189 |
| Total Not-Identified | 1477 | 1562 |

Table 1: Number of Title I Schools Identified for Improvement

Title I School Improvement - Year 1 – A Title I school that has not made adequate yearly progress (AYP) for two consecutive years. Upon identification, the school must: notify parents/legal guardians of the school status; develop and implement a School Improvement Plan within 90 days of the identification; set aside 10% of the schools Title I funds for professional development for teachers and the principal; the district must offer parents the option of transfer and support to the school in its school improvement efforts.

Title I School Improvement - Year 2 – A Title I school that has not made adequate yearly progress (AYP) for three consecutive years. Upon identification, the school must: notify parents/legal guardians of the school status; develop and implement a School Improvement Plan within 90 days of the identification; set aside 10% of the schools Title I funds for professional development for teachers and the principal; the district must offer parents the option of transfer and offer supplemental educational services to eligible students, and offer support to the school in its school improvement efforts.

Title I School Improvement - Year 3 or Corrective Action – A Title I school that has not made adequate yearly progress (AYP) for four consecutive years. Upon identification, the school must: notify parents/legal guardians of the school status; develop and implement a School Improvement Plan within 90 days of the identification; set aside 10% of the schools Title I funds for professional development for teachers and the principal; the district must offer parents the option of transfer and offer supplemental educational services to eligible students, and offer support to the school in its school improvement efforts. In addition, the school must choose and implement at least one of six corrective actions. See Section 1116(b)(7) of NCLB for a list of the corrective action options.

Title I School Improvement - Year 4 or Restructuring (Planning Phase) – A Title I school that has not made adequate yearly progress (AYP) for five consecutive years. Upon identification, the school must: notify parents/ legal guardians of the school status; develop and implement a School Improvement Plan within 90 days of the identification; set aside 10% of the schools Title I funds for professional development for teachers and the principal; the district must offer parents the option of transfer and offer supplemental educational services to eligible students, and offer support to the school in its school improvement efforts. In addition, the school must prepare a restructuring plan and make necessary arrangements to carry out one of three restructuring activities. See Section 1116(b)(8) of NCLB for a list of the restructuring activities.

Title I School Improvement - Year 5 or Restructuring (Implementation Phase) – A Title I school that has not made adequate yearly progress (AYP) for six consecutive years. Upon identification, the school must: notify parents/legal guardians of the school status; develop and implement a School Improvement Plan within 90 days of the identification; set aside 10% of the schools Title I funds for professional development for teachers and the principal; the district must offer parents the option of transfer and offer supplemental educational services to eligible students, and offer support to the school in its school improvement efforts. In addition, the school must implement the restructuring plan.

Out of School Improvement – A Title I school that has made adequate yearly progress (AYP) for two consecutive years and is no longer identified.

Total Identified - Total number of Title I schools identified for Title I school improvement.

Total Not-Identified – Total number of Title I and non-Title I schools identified as making adequate yearly progress (AYP).

Title I School – any school that receives Federal Title I funds; the school agrees to the accountability measures mandated by the No Child Left Behind Act of 2001 (NCLB).

Table 2: Federal Accountability Schools in School Improvement Detailed List

District / Charter Holder

| District / Criarter Florider | | |
|--------------------------------------|--------|-------------------|
| School / Charter | 02-03 | 03-04 |
| Academy of Arizona | | |
| Academy of Arizona | | Year 1 |
| Academy of Excellence, Inc. | | Tour 1 |
| Academy of Excellence | Year 1 | Year 2 |
| | Teal I | Teal 2 |
| Academy with Community Partners Inc. | | Year 1 |
| Academy with Community Partners | | Teal I |
| Aguila Elementary District | V 4 | |
| Aguila Elementary School | Year 1 | Out |
| Air Academy Charter High School | | |
| John Glenn Academy | | Year 1 |
| Alhambra Elementary District | | |
| Andalucia Middle School | | Year 1 |
| Andalucia Primary School | Year 1 | Out |
| Barcelona Middle School | Year 2 | Year 2 |
| Granada East School | Year 1 | Year 2 |
| Montebello School | Year 1 | Out |
| R E Simpson School | | Year 1 |
| Sevilla West School | Year 1 | Out |
| Antelope Union High School District | | |
| Antelope Union High School | Year 2 | Out |
| Apache Junction Unified District | | |
| Desert Shadows Middle School | Year 1 | Out |
| Avondale Elementary District | icai i | Out |
| Avondale Middle School | Year 2 | Corrective Action |
| | | |
| Lattie Coor School | Year 2 | Corrective Action |
| Aztlan Academy, Inc. | | |
| Aztlan Academy | | Year 1 |
| Balsz Elementary District | | |
| Balsz School | Year 1 | Out |
| Beaver Creek Elementary District | | |
| Beaver Creek School | Year 1 | Out |
| Black Family & Child Services, Inc. | | |
| Teen Choice Leadership Academy | Year 2 | Out |
| Buckeye Union High School District | | |
| Buckeye Union High School | Year 1 | Out |
| Bullhead City Elementary District | | |
| Bullhead City Jr. High School | Year 2 | Out |
| Desert Valley Elementary | Year 2 | Year 2 |
| Mountain View Elementary | Year 2 | Year 2 |
| Calli Ollin Academy | 1001 2 | 1001 2 |
| Itzcalli Academy | Year 1 | Year 2 |
| | Teal I | Teal 2 |
| Camp Verde Unified District | | |
| Camp Verde Middle School | Year 2 | Year 2 |
| Career Success Schools | | |
| Career Success High School | | Year 1 |
| Career Success School — Sage Campus | | Year 1 |
| Cartwright Elementary District | | |
| Atkinson Middle School | | Year 1 |
| Cartwright Elementary School | Year 1 | Out |
| Charles W. Harris Elementary School | Year 1 | Year 2 |
| Desert Sands Middle School | Year 2 | Corrective Action |
| Estrella Middle School | Year 2 | Year 2 |
| Frank Borman Middle School | Year 1 | Year 2 |
| John F. Long School | Year 1 | Out |
| Justine Spitalny Elementary School | Year 1 | Out |
| Sunset School | Year 1 | Year 2 |
| Casa Blanca Middle School | TEGI I | TEAL Z |
| | | |
| Casa Blanca Middle School | | Year 1 |
| | | |

| District / Charter Holder School / Charter | 02-03 | (Table 2 continued 03-04 |
|--|--------------------|--------------------------|
| Casa Grande Elementary District | | |
| Cottonwood Elementary School | Year 2 | Out |
| Evergreen Elementary School | Year 1 | Out |
| Casa Grande Union High School District | | |
| Casa Grande Union High School | Corrective Action | Corrective Action |
| Cedar Unified District | | |
| Jeddito School | | Year 1 |
| Chandler Unified District | | |
| Galveston Elementary School | Year 2 | Corrective Action |
| Chinle Unified District | | |
| Chinle Elementary School | Year 2 | Corrective Action |
| Chinle High School | Corrective Action | Restructuring |
| Chinle Junior High School | Corrective Action | Restructuring |
| Many Farms Elementary School | Year 2 | Corrective Action |
| Tsaile Elementary School | Corrective Action | Corrective Action |
| Clifton Unified District | 001100111071011011 | 001100111071011011 |
| Laugharn Elementary School | Year 2 | Corrective Action |
| Cochise Private Industry Council | 1001 2 | COTTOOLIVO / TOLIOTT |
| The Center for Academic Success | | Year 1 |
| Continental Elementary District | | . 501 1 |
| Continental Elementary District Continental Elementary School | Year 1 | Out |
| Coolidge Unified District | Teal I | Out |
| HoHoKam Middle School | Corrective Action | Corrective Action |
| Crane Elementary District | Corrective Action | Corrective Action |
| | | V4 |
| Centennial Middle School | | Year 1 |
| Crane Middle School | | Year 1 |
| Rancho Viejo Elementary School | | Year 1 |
| Creighton Elementary District | | |
| Creighton Elementary School | | Year 1 |
| Excelencia School | | Year 1 |
| Gateway School | Year 2 | Corrective Action |
| Monte Vista Elementary School | Year 1 | Out |
| Squaw Peak Elementary School | Year 1 | Out |
| Desert Rose Academy, Inc. | | |
| Desert Rose Academy Charter School | | Year 1 |
| Douglas Unified District | | |
| Faras Elementary School | Year 1 | Out |
| Joe Carlson Elementary School | Year 1 | Out |
| Duncan Unified District | | |
| Duncan Primary | Year 1 | Out |
| Dysart Unified District | | |
| El Mirage School | Corrective Action | Restructuring |
| E.A.G.L.E. Academy, Inc. | | |
| E.A.G.L.E. Academy | Year 1 | Out |
| East Valley Youth and Family Support Centers, Inc. | | |
| JWJ Academy - Primary Campus | | Year 1 |
| Edwards Hall Charter School | | |
| Edwards Hall Charter School | | Year 1 |
| Eloy Elementary District | | |
| Eloy Intermediate School | Year 1 | Out |
| Eloy Junior High School | Year 2 | Corrective Action |
| Excel Education Centers Chino Valley, LLC | Teal Z | Corrective Action |
| Excel Education Centers Chino Valley, LLC | Year 2 | Year 2 |
| Florence Unified School District | iedi Z | IEdi Z |
| | Voor 1 | Out |
| Florence High School | Year 1 | Out |
| Fowler Elementary District | | V4 |
| Fowler Elementary School | V0 | Year 1 |
| Santa Maria Middle School | Year 2 | Year 2 |
| Friendly House, Inc. | | |
| Friendly House Academia Del Pueblo Elem | Year 1 | Out |
| | | |

| District / Charter Holder | | (Table 2 continued) |
|---|-------------------|---------------------|
| School / Charter | 02-03 | 03-04 |
| Ft Thomas Unified District | | |
| Fort Thomas Elementary School | | Year 1 |
| Gadsden Elementary District | | |
| Arizona Desert Elementary School | Year 1 | Year 2 |
| San Luis Middle School | Year 2 | Year 2 |
| Ganado Unified District | | |
| Ganado High School | | Year 1 |
| Ganado Middle School | | Year 1 |
| General Health Corp. dba Arizona Youth Associates | | |
| Copper Canyon Academy | Year 1 | Out |
| Desert Pointe Academy | Year 1 | Out |
| Gila Bend Unified District | | |
| Gila Bend Elementary | Year 2 | Corrective Action |
| Glendale Elementary District | | |
| Bicentennial North School | Year 1 | Out |
| Challenger Middle School | Year 2 | Corrective Action |
| Discovery School | Year 1 | Out |
| Don Mensendick School | Year 1 | Out |
| Glendale Landmark Middle School | Corrective Action | Restructuring |
| Isaac E. Imes School | Year 2 | Out |
| William C. Jack School | Year 1 | Out |
| Globe Unified District | | |
| Copper Rim Elementary School | Year 2 | Out |
| East Globe Elementary School | Year 1 | Out |
| High Desert Middle School | Year 2 | Corrective Action |
| Graham County Special Services | | |
| Dan Hinton Accommodation School | | Year 1 |
| Hayden-Winkelman Unified District | | |
| Hayden High School | Year 2 | Year 2 |
| Winkelman Intermediate School | Year 2 | Year 2 |
| Holbrook Unified District | | |
| Holbrook Junior High School | | Year 1 |
| Hyder Elementary District | | |
| Dateland Elementary School | Year 1 | Out |
| Indian Oasis-Baboquivari Unified District | | |
| Baboquivari High School | | Year 1 |
| Baboquivari Middle School | Year 2 | Corrective Action |
| Indian Oasis Intermediate School | | Year 1 |
| Integrity Education Corporation | | |
| Integrity Education Centre | | Year 1 |
| Intelli-School, Inc. | | |
| Intelli-School - Paradise Valley | Year 1 | Out |
| Isaac Elementary District | | |
| Isaac Middle School | Year 2 | Corrective Action |
| J B Sutton Elementary School | Year 2 | Corrective Action |
| Joseph Zito Elementary School | Year 2 | Year 2 |
| Mitchell Elementary School | Year 1 | Year 2 |
| Morris K. Udall Escuela de Bellas Artes | | Year 1 |
| P T Coe Elementary School | Year 2 | Corrective Action |
| Pueblo Del Sol Middle School | Corrective Action | Restructuring |
| Kayenta Unified District | 2222 | |
| Kayenta Intermediate School | Year 2 | Year 2 |
| Kayenta Middle School | Corrective Action | Corrective Action |
| Monument Valley High School | Year 1 | Out |
| Kingman Unified School District | | |
| Mt. Tipton Elementary School | Year 1 | Out |
| Lake Powell Academy, Inc. | . 20. 1 | |
| Lake Powell Academy | Year 1 | Out |
| | . 501 1 | ~~. |

| District / Charter Holder | | (Table 2 continued) |
|---|---------|---------------------|
| School / Charter | 02-03 | 03-04 |
| Laveen Elementary District | | |
| Laveen Elementary School | Year 2 | Out |
| Maurice C. Cash School | Year 1 | Year 2 |
| Vista Del Sur Middle School | Year 1 | Out |
| Learning Crossroads Basic Academy, Inc. | | |
| Learning Crossroads Basic Academy | Year 1 | Out |
| Liberty Traditional Charter School | | |
| Liberty Traditional Charter School | Year 1 | Year 2 |
| Life School College Preparatory, Inc. | | |
| Life School Liberty | | Year 1 |
| Littlefield Unified District | | |
| Beaver Dam Elementary School | Year 1 | Out |
| Littleton Elementary District | | |
| Littleton Elementary School | Year 1 | Out |
| Maricopa County Regional District | | |
| Lone Cactus Regional High School | Year 1 | Year 2 |
| Phoenix Thomas J Pappas Regional Elementary School | Year 2 | Out |
| Maricopa Unified School District | | |
| Maricopa Elementary School | | Year 1 |
| Maricopa Middle School | Year 1 | Out |
| Mcnary Elementary District | | |
| Mcnary Elementary School | Year 1 | Out |
| Mesa Unified District | | |
| Carson Junior High School | | Year 1 |
| Lowell Elementary School | Year 1 | Out |
| Webster Elementary School | Year 2 | Out |
| Miami Unified District | | |
| Lee Kornegay Middle School | Year 2 | Corrective Action |
| Miami High School | Year 2 | Corrective Action |
| Murphy Elementary District | | 000007.001. |
| Alfred F. Garcia School | | Year 1 |
| Arthur M. Hamilton School | Year 2 | Year 2 |
| Jack L. Kuban Elementary School | Year 2 | Out |
| William R. Sullivan Elementary School | Year 2 | Year 2 |
| Naco Elementary District | 1001 2 | 1001 2 |
| Naco Elementary School | Year 2 | Out |
| Nadaburg Elementary District | 1001 2 | Cut |
| Nadaburg Elementary School | | Year 1 |
| New Visions Academy, Inc. | | Tour T |
| New Visions Academy | Year 2 | Corrective Action |
| Nobel Learning Communities, Inc. | Teal 2 | Corrective Action |
| Fletcher Heights Elementary School | Year 1 | Year 2 |
| Nogales Unified District | I Gai I | Teal 2 |
| A J Mitchell Elementary School | Year 2 | Year 2 |
| Challenger Elementary School | Year 1 | Year 2 |
| Lincoln Elementary School | Year 1 | Out |
| | Year 1 | |
| Robert Bracker Elementary School | Year 1 | Out |
| Santa Cruz Alternative High School | | Year 1 |
| Wade Carpenter Middle School | Year 2 | Corrective Action |
| Northern Arizona Academy for Career Development, Inc. | | |
| Northern AZ Academy for Career Dev Show Low | Year 2 | Year 2 |
| Northern AZ Academy for Career Dev Taylor | Year 1 | Out |
| OMEGA SCHOOLS d.b.a. Omega Academy, Inc. | | |
| Oasis High School | | Year 1 |
| Omega Academy | Year 2 | Corrective Action |
| Omega Alpha Academy | | |
| Omega Alpha Academy School | | Year 1 |
| Oracle Elementary District | | |
| Mountain Vista School | Year 1 | Out |
| Osborn Elementary District | | |
| Osborn Middle School | Year 2 | Year 2 |
| 10 | | |

| District / Charter Holder | | (Table 2 continued) |
|--|------------------|-----------------------------|
| School / Charter | 02-03 | 03-04 |
| Painted Desert Demonstration Projects, Inc. | | |
| STAR Charter School | | Year 1 |
| Paradise Valley Unified District | | |
| Campo Bello Elementary School | Year 1 | Out |
| Greenway Middle School | | Year 1 |
| Palomino Primary School | Year 2 | Year 2 |
| Patagonia Elementary District | | |
| Patagonia Middle School | | Year 1 |
| Pathways Charter Schools, Inc. | | |
| Pathways Charter High School | | Year 1 |
| Pendergast Elementary District | | |
| Desert Horizon Elementary School | Year 1 | Out |
| Pendergast Elementary School | Year 2 | Out |
| Peoria Unified School District | | |
| Peoria Elementary School | Year 2 | Out |
| Phoenix Advantage Charter School, Inc. | | |
| Phoenix Advantage Charter School | Year 2 | Corrective Action |
| Phoenix Elementary District | .00.2 | 00.100.1107.101.011 |
| Ann Ott School | Year 1 | Out |
| Augustus H. Shaw Jr. School | Year 2 | Out |
| Capitol Elementary School | Year 1 | Out |
| Maie Bartlett Heard School | Year 1 | Out |
| Mary Mcleod Bethune School | Year 2 | Corrective Action |
| Phoenix Prep Academy | Year 2 | Year 2 |
| Ralph Waldo Emerson Elementary School | Year 2 | Year 2 |
| Silvestre S. Herrera School | Year 1 | Out |
| Thomas A. Edison School | Year 2 | Year 2 |
| Whittier Elementary School | Year 2 | Out |
| Phoenix School of Academic Excellence, The | IGAI Z | Out |
| The Learning Institute | | Year 1 |
| Phoenix Union High School District | | Teal I |
| Alhambra High School | Year 2 | Out |
| Camelback High School | Year 2 | Out |
| Carl Hayden High School | Year 2 | Out |
| Central High School | Year 2 | Out |
| Maryvale High School | Year 1 | Out |
| North High School | Year 2 | Corrective Action |
| South Mountain High School | Year 2 | Out |
| Pima County Board of Supervisors | Teal 2 | Out |
| Pima Vocational High School | | Year 1 |
| Pinnacle Education-Casa Grande, Inc. | | rear r |
| Pinnacle Education-Casa Grande, Inc. Pinnacle High School - Casa Grande | | Year 1 |
| Pinnacie High School - Casa Grande Pinon Unified District | | rear r |
| | \/0 | O |
| Pinon Elementary School | Year 2 Year 1 | Corrective Action Year 2 |
| Pinon High School | | |
| Pinon Middle School | Year 2 | Corrective Action |
| Precision Academy Systems, Inc. | | |
| Precision Academy System Charter School | Year 2 | Year 2 |
| Premier Charter High School | | V4 |
| Premier Charter High School | | Year 1 |
| Red Mesa Unified District | | |
| Red Mesa Elementary School | | Year 1 |
| Red Mesa High School | | Year 1 |
| Red Mesa Junior High School | | Year 1 |
| Renaissance Educational Consortium, Inc. | | |
| Renaissance Academy - Malpais Campus | | Year 1 |
| Renaissance Academy - St. Johns Campus | Year 1 | Year 2 |
| Roosevelt Elementary District | | |
| Brooks Academy | Year 2 | Year 2 |
| | | |

| District / Charter Holder School / Charter | 02-03 | (Table 2 continued) 03-04 |
|---|-------------------|------------------------------|
| C O Greenfield School | Year 2 | Year 2 |
| Ignacio Conchos School | Year 2 | Corrective Action |
| John F. Kennedy Elementary School | Year 1 | Out |
| John R. Davis School | Teal I | Year 1 |
| Maxine O. Bush Elementary School | Year 2 | Year 2 |
| Percy L Julian School | Year 1 | Out |
| Sierra Vista Elementary School | Year 1 | Out |
| T G Barr School | Year 1 | Out |
| Valley View School | Year 2 | Corrective Action |
| Sacaton Elementary District | Teal 2 | Corrective Action |
| Sacaton Elementary School | Corrective Action | Restructuring |
| Sacaton Middle School | Year 2 | Corrective Action |
| Saddle Mountain Unified School District | Teal 2 | Corrective Action |
| Ruth Fisher Elementary School | Year 1 | Out |
| Safford Unified District | Teal I | Out |
| Safford Middle School | Year 1 | Out |
| Sahuarita Unified District | Teal I | Out |
| | | Year 1 |
| Sahuarita High School | | rear r |
| Salome Consolidated Elementary District | Year 1 | Year 2 |
| Salome Elementary School Salt River Pima-Maricopa Community Schools | rear r | real 2 |
| | | V 4 |
| Desert Eagle Secondary School | | Year 1 |
| San Carlos Unified District | 0 " 1" | D |
| San Carlos High School | Corrective Action | Restructuring |
| San Carlos Intermediate School | Year 2 | Year 2 |
| San Carlos Junior High School | Corrective Action | Restructuring |
| Sanders Unified District | | 0 " 1" |
| Sanders Elementary School | Year 2 | Corrective Action |
| Sanders Middle School | Year 2 | Out |
| Valley High School | Corrective Action | Corrective Action |
| Santa Cruz Valley Unified District | | |
| Calabasas Middle School | Year 1 | Year 2 |
| Rio Rico High School | Year 1 | Out |
| Scottsdale Horizons Charter School | | |
| Peoria Horizons Charter School | | Year 1 |
| Scottsdale Horizons Charter School | | Year 1 |
| Shonto Governing Board of Education, Inc. | | |
| Shonto Preparatory Technology High School | | Year 1 |
| Snowflake Unified District | | |
| Snowflake Junior High School | Year 2 | Year 2 |
| Somerton Elementary District | | |
| Somerton Middle School | | Year 1 |
| Tierra Del Sol Elementary School | | Year 1 |
| Stanfield Elementary District | | |
| Stanfield Elementary School | Corrective Action | Corrective Action |
| Sunnyside Unified District | | |
| Chaparral Middle School | Year 1 | Out |
| Craycroft Elementary School | Year 1 | Out |
| Drexel Elementary School | Year 1 | Out |
| Mission Manor Elementary School | Year 2 | Out |
| Santa Clara Elementary School | Year 1 | Out |
| Superior Unified School District | | |
| John F. Kennedy School | Year 2 | Year 2 |
| Superior Junior High School | Corrective Action | Corrective Action |
| Tempe Elementary District | | |
| Evans Elementary School | Year 1 | Out |
| Fees Middle School | Year 1 | Year 2 |
| | | |
| Flora Thew Elementary School | Year 1 | Out |
| Flora Thew Elementary School Gililland Middle School | Year 1 | Out Year 1 |
| Flora Thew Elementary School Gililland Middle School Holdeman Elementary School | Year 1 Year 1 | Year 1 |

| District / Charter Holder School / Charter | 02-03 | (Table 2 continued 03-04 |
|--|--------------------|--------------------------|
| Tertulia: A Learning Community | 02 00 | |
| Tertulia Pre-College Community Intermediate Campus | Year 1 | Out |
| Tolleson Elementary District | TCUI I | Out |
| Porfirio H. Gonzales Elementary School | Year 1 | Out |
| Tuba City Unified District | | |
| Dzil Libei Elementary School | Year 1 | Year 2 |
| Eagles Nest Intermediate School | | Year 1 |
| Tuba City Junior High School | Corrective Action | Restructuring |
| Tucson Unified District | | |
| Anna Lawrence Intermediate School | Year 2 | Corrective Action |
| C E Rose Elementary School | Year 2 | Year 2 |
| Cavett Elementary School | Year 2 | Out |
| Davidson Elementary School | Year 2 | Out |
| Hohokam Middle School | Corrective Action | Corrective Action |
| John E Wright Elementary School | Year 2 | Year 2 |
| Menlo Park Elementary School | Year 2 | Corrective Action |
| Myers-Ganoung Elementary School | Year 1 | Out |
| Pueblo Gardens Elementary School | Year 1 | Out |
| Richey Elementary School | Year 2 | Year 2 |
| Roberts Elementary School | Year 2 | Corrective Action |
| Roskruge Bilingual Elementary School | Year 2 | Year 2 |
| Safford Elementary School | Year 1 | Out |
| Van Buskirk Elementary School | Year 1 | Out |
| Wakefield Middle School | | Year 1 |
| Victory High School, Inc. | | |
| Victory High School - Campus | | Year 1 |
| Washington Elementary District | | |
| Maryland Elementary School | Year 1 | Out |
| Mountain View Elementary School | Year 2 | Corrective Action |
| Ocotillo School | Year 2 | Out |
| Royal Palm Middle School | 1001 2 | Year 1 |
| Shaw Butte School | Year 1 | Out |
| Sunnyslope Elementary School | Year 2 | Corrective Action |
| Washington Elementary School | Year 1 | Out |
| West Sedona Montessori Class Charter | | |
| West Sedona Montessori Class Charter School | Year 2 | Year 2 |
| Westwind Children's Services | .00.2 | |
| Westwind Preparatory Academy | Year 1 | Out |
| Whiteriver Unified District | | |
| Alchesay High School | | Year 1 |
| Canyon Day Junior High School | Corrective Action | Restructuring |
| Seven Mile School | 001100117071011011 | Year 1 |
| Williams Unified District | | Tour I |
| Williams Elementary/Middle School | Year 2 | Out |
| Wilson Elementary District | 1601 2 | Out |
| Wilson Primary School | Year 2 | Year 2 |
| Window Rock Unified District | 1601 2 | Teal Z |
| Tse Ho Tso Intermediate Learning Center School | Corrective Action | Restructuring |
| Tse Ho Tso Middle School | Corrective Action | Year 1 |
| Window Rock Elementary School | Year 2 | Year 2 |
| Yuma Elementary District | Teal 2 | Teal 2 |
| Fourth Avenue Junior High School | Corrective Action | Poetructuring |
| George Washington Carver Elementary School | CONTECTIVE ACTION | Restructuring Year 1 |
| Gila Vista Jr. High School | Voor 2 | |
| | Year 2 | Corrective Action |
| Gwyneth Ham Elementary School | Year 1 | Out |
| Mary E. Post Elementary School | Year 1 | Year 2 |
| Palmcroft Elementary School | Year 1 | Out Action |
| Pecan Grove Elementary School | Year 2 | Corrective Action |
| Yuma Union High School District | Voor 0 | Out |
| Kofa High School | Year 2 | Out |

Graduation Rates

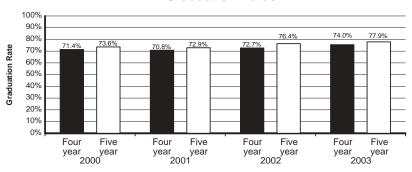


Figure 15: Trends in Arizona Four- and Five-year graduation rates.

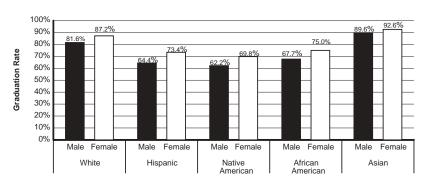


Figure 16: Arizona Five Year Graduation Rates by Gender and Ethnicity - Class of 2003.



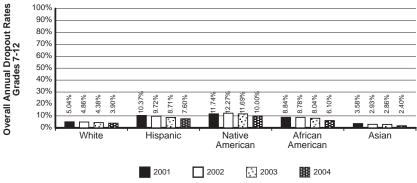


Figure 17: Arizona's Overall Drop-Out Rate Trend by Ethnicity.

Adequate Yearly Progress (AYP)*

State

| Year | Met AYP | Met % Tested | Met Test Objectives | Met Attendance Rate | Met Graduation Rate |
|------|---------|-----------------|------------------------|---------------------------|---------------------------|
| 2003 | No | No | No | Not Applicable | Yes |
| 2004 | No | Yes | No | Not Applicable | Yes |

Table 3: Comparison of 2002-03 and 2003-04 shows how the State of Arizona performed on the annual targets for AYP.

District and State

| Year | School AYP | | Distri | ct AYP |
|------|------------|---------|--------|---------|
| | Met | Not Met | Met | Not Met |
| 2003 | 1294 | 401 | 331 | 193 |
| 2004 | 1449 | 303 | 370 | 204 |

Table 4: Comparison of 2003 and 2004 of Schools and Districts in Arizona that met or did not meet AYP.

*AYP: A measure of school performance as mandated by the federal government under the No Child Left Behind Act. AYP holds schools accountable for the performance of subgroups, as well as all students. AYP measures schools toward the goal of having 100 percent of all students proficient in state standards for reading and math by 2013-14.

AZ LEARNS - State Accountability

| Profiles issued | Count | Percent |
|---------------------------|-------|---------|
| Excelling | 152 | 9.10% |
| Highly Performing | 207 | 12.40% |
| Performing | 1188 | 71.14% |
| Underperforming | 112 | 6.70% |
| Failing to Meet Standards | 11 | 0.66% |
| TOTAL NUMBER OF PROFILES | 1670 | |

Table 5: This table shows the number of schools that have earned the five AZ LEARNS profiles in 2004. AZ LEARNS is the system for evaluating schools required by state law.

Excelling - meets or exceeds state performance and state progress goals and has the requisite percentage of students "Exceeding the Standard" category on AIMS.

School performance was at or above the state baseline and/or the school made adequate growth during the past three years. Additionally, the school met the performance threshold required for Excelling schools with a certain percentage of their students exceeding the standard on the Arizona Instrument to Measure Standards (AIMS) over the past three years.

Highly Performing - meets or exceeds state performance and state progress goals and has the requisite percentage of students "Exceeding the Standard" category on AIMS.

School receives total scale value placing it in the Highly Performing classification. School performance was at or above the state baseline and/or the school made adequate growth during the past three years. Additionally, the school met the performance threshold required for Highly Performing schools with a certain percentage of their students "Exceeds the Standard" category on the Arizona Instrument to Measure Standards (AIMS) over the past three years.

Performing - meets state performance goals, and meets state progress goals.

School receives total scale value placing it in the Performing classification. School performance was at or above the state baseline and/or the school made adequate growth during the past three years.

Underperforming - needs to meet state performance and state progress goals.

School receives total scale value placing it in the Underperforming classification. School performance was below the state baseline and did not make adequate growth, or the school started above the state baseline and did not make adequate growth during the past three years.

Failing to Meet the Academic Standards - needs to meet state performance and state progress goals.

School performance has been designated as Underperforming for three consecutive years and a site review determined that the designation of Failing to Meet the Academic Standards was warranted.

Tips for Parents

Good Attendance is Key

We live in an era of high-stakes testing. To obtain diplomas, students will be required to pass the AIMS test.

Test questions measure only materials covered in class. Students who attend class regularly perform well, but teachers cannot instruct students who are not present.

Students Who Do Homework Achieve at a Higher Level

Helping children with homework is a wonderful way for parents and children to interact. The following are ways to strengthen your student's study habits:

- Designate a quiet place for your child to do homework.
- Support the teachers by ensuring homework is completed and turned in on time.
- Help your child value the importance of doing homework.

Discipline

"First, we must restore classroom discipline. When teachers are not supported in disciplining disruptive students, some teachers tend to give up. That has lead to anarchy in some public schools across the country. Other teachers keep trying, but valuable time is diverted from teaching the students who want to learn. Restoring classroom discipline is a necessary precondition to creating a learning atmosphere, to facilitate academic excellence.

When parents and school work together as a team, student behavior improves. I hope you will work with your school to make this a successful endeavor, which will ultimately raise the academic performance of all our students."

~Tom Horne, Superintendent of Public Instruction

The Arizona Department of Education does not discriminate on the basis of race, color, national origin, sex, disability, religion, sexual orientation or age in its programs, activities or in its hiring and employment practices.

The following division has been designated to handle inquiries regarding the non-discrimination policies: Administrative Services, 1535 W. Jefferson, Phoenix, AZ 85007, Phone: (602) 542-3186, Fax: (602) 542-3073

Research and Evaluation

Printed in Phoenix, AZ by the Arizona Department of Education. Copies: 690,000, Total Cost: \$44,465.42, Unit Cost: \$.064, Date: 7/05.

602-542-5151 www.ade.az.gov ReportCards@ade.az.gov